TECHNOLOGY



## **Genus Power Infrastructures Limited**

(A Kailash Group Company)

Corporate Office:

SPL-3, RIICO Industrial Area, Sitapura, Tonk Road, Jaipur-302022, (Raj.), India T. +91-141-7102400/500 / F. +91-141-2770319, 7102503 E. cs@genus.in / W. www.genus.in Registered Office.: 213, J.S. Arcade, Sector-18, Noida, Uttar Pradesh-201301 (India) F.: +91-120-4210421



### QUALITY



# CONSISTENCY

## ANNUAL REPORT 2012-13



## UNIQUELY POSITIONED...

## Table of Contents

- 04 Chairman's Letter
- **06** Corporate Information
- 07 Profile of Directors
- 09 Directors' Report
- 18 Management Discussion and Analysis
- 26 Corporate Governance Report
- **42** Auditors Certificate on Corporate Governance
- **43** Independent Auditors' Report
- 46 Balance Sheet
- 47 Profit and Loss Statement
- 48 Cash Flow Statement
- 50 Significant Accounting Policies and Notes on Financial Statements
- **66** Annual Report of Subsidiary Company
- 72 Notice of Annual General Meeting





A growing power infrastructure company providing an extensive range of seamless and innovative engineering solutions for Power Sector

 Premium provider of a comprehensive and unique range of Smart Metering Solutions with superior quality and propulsion technology specially for Power T&D Sector to reduce their T&D losses

• Significant EPC player offering turnkey solutions from concept-to-commissioning to provide integrated power infrastructure solutions to Power T&D Sector specially to overcome the problem of high AT&C losses and achieve operational excellence.

• Bring to end-consumer reliable, cost-effective and environment friendly Integrated Power Backup Solutions including Solar Solutions with most trusted storage power battery.

### World-class 'Research & Development Laboratory'

 Recognised by the Ministry of Science & Technology, Government of India and accredited by National Accreditation Body for Testing Labs 'NABL' to perform in-house tests.

• Enabled to offer bespoke metering solutions and power backup solutions, which is simple in form but need intricate engineering.

• Makes Genus self-sufficient in providing cutting edge technology that paves the way to a successful and happy future.

 Committed to constant innovation beyond compare to secure competitive edge in providing next-generation products/services with unmatched operational excellence.

• Lead by exceedingly competent and creative engineers / technicians / scientist.

### Superlative Technical Know-how & State-of-the-art Manufacturing Facilities

• Genus's well-heeled are discriminating in its technical Know-how and Six State-ofthe-art Manufacturing Facilities, which are strategically positioned in Tax/Duty free zone and enjoy all the advantage of low cost infrastructure facilities with skilled manpower.

• In-house world class Tool Room, equipped with an array of finest equipments and advanced software, enables Genus to cater to the demand of exceptional customization with highest standards of exclusivity and modern elegance.

• Genus's certifications and recognitions, being one of the highest in industry, demonstrate its expertise in its area of operations and reflect the class of its products/services offering to smart customers with all reliability.

### **Committed Management Team**

• Genus is hitting the slopes with its strong and envious management team under the combination of refined guidance of Mr. I.C. Agarwal, an industrialist of repute and stirring young talent like Mr. R.K. Agarwal and Mr. J.K. Agarwal

• Supported by a pool of above 1200 permanent talented workforce having rich industry experience and committed for excellence.



## Genus Guiding Values - Road to excel

The principles that defines us an organisation of human values - Genus Guiding Values. Together, we create and nurture our spirit of work, global business culture blended with philosophy of moral values and ethics.

## CHAIRMAN'S LETTER

My dear fellow shareowners,

I take great pride in reporting to my honourable members that Genus has been doing consistently well in its area of operations. Today, we are India's one of the leading smart solutions providers to Power sector, continuously scaling up the aspiration of our customers by delivering unpredicted solutions to improve their performance. We are enthused by our founding principles of hard work and deliver excellence with simplicity.

Although lower than last year, mainly due to low economic activities/growth and deprived performance of power sector in India, Genus delivered consistently strong financial results in FY 2012-13. While the Indian economy and power sector challenges continued, we persisted to enjoy our strategic position, capabilities and excellence in the area of operations. We gain it by understanding the needs of our potential customers, and then aligning our capabilities to provide a precise solution every time. Our strong financial performance was reflected in revenue from operation of Rs.67868 lacs inclusive of other operating income. We earned operating profits of Rs.8031 lacs and profit before tax of Rs.4684 lacs. We maintained our dividend payout to shareowners for the 12th consecutive year.

Genus management aims to ensure that business delivers sustainable growth to our shareowners. I am confident that Mr. R.K. Agarwal, who succeeded as MD and CEO, will lead this organisation to unlock greater value for our shareholders through continuous transformation, innovation and strengthening our existing businesses. In this direction, recently, Genus has come up with its new logo to refresh its visual identity and reflect its capabilities to take on future challenges with the brand's personality i.e. dynamic, innovative, empowering and reliable. Furthermore, to establish long-term credibility in the minds of a new potential customer or an existing one and thereby get significant chunk of market share, we have made iconic Bollywood actor Shahrukh Khan as brand ambassador. We are also aggressively marketing our products/services through TV commercials in addition to other conventional means of advertisement to approach people, more effectively.

We also constantly look for new business opportunities to help us out to assemble a robust and strongly performing business over the long term but we always do evaluate opportunities against all contending utilisation for cash to ensure maximum returns for our stakeholders.

To get newer heights in every segment what we undertake, we always endeavor to provide advance solutions at affordable price through our in-house R&D facilities, world-class tool room and a multi-ethnic workforce.

Genus in-house R&D laboratory for research and innovation is a cornerstone of its footholds in the market. Besides continually upgrading the mainstream technology, it emphasizes on development of new competences that advance our business and create new value. It is our key competitive factor that gives an edge to our products/services and creates an advantageous position in relation to competitors. Research and innovation contribute directly to our performance and prosperity. It enables us to provide a most comprehensive range of quality products/services at low cost and achieve greater customer satisfaction.

In such fast changing industrial scenario where we operate, long-term success cannot be achieved without having a clear vision toward business goals and more so the path to achieve it along with fulfillment of social responsibility. We pursue continuously our social responsibility through employing people from local communities, training workers by hosting regular training classes/workshops, supporting small businesses, protecting environment by planting trees, promoting sports and cultural activities, by organizing sport/cultural weeks within the organisation, and providing health care to our employees and their families through insurance coverage and free medical checkup. We also ensure that we should not do anything harmful to the society in course of our business activities. We are strongly committed to create enduring value for the communities where we operate.

Looking ahead, we are very optimistic about the long-term future of this organisation. As people moving from rural to urban areas, population continuously rising, needs of dwelling units increasing and government focusing to boost power sector through its ongoing reforms programmes and policies, it is implicit that there will be increased demand for smart metering and power backup solutions we produce and also advanced Transmission & Distribution network/infrastructure we provide.

In closing, let me express my deep pride in Genus team for bringing us to where we are, and my thanks to our shareholders for their continued trust. I am sure that by your continued support, we together enjoy the pride of great performance and share a brighter future ahead.

With best wishes, Yours sincerely,

Sd/-Ishwar Chand Agarwal Chairman Jaipur, August 12, 2013



## CORPORATE INFORMATION

### **BOARD OF DIRECTORS**

Mr. Ishwar Chand Agarwal Executive Chairman

Mr. Kailash Chandra Agarwal Non-Executive Vice-Chairman

Mr. Rajendra Kumar Agarwal Managing Director and CEO

Mr. Jitendra Kumar Agarwal **Executive Director** 

Wg. Cdr. (Retd.) Bhairon Singh Solanki Independent Director

Mr. Rameshwar Pareek Independent Director

Mr. Indraj Mal Bhutoria Independent Director

Mr. Dharam Chand Agarwal Independent Director

Mr. Udit Agarwal Independent Director

Mr. Naveen Gupta Independent Director

### **COMPANY SECRETARY**

Mr. Ankit Jhanjhari

### AUDITORS

M/s. D. Khanna & Associates Chartered Accountants. G-6, Royal Sundram, Vivekanand Marg, C-Scheme, Jaipur-302001

### **REGISTRAR AND SHARE TRANSFER AGENT**

Niche Technologies Private Limited D-511, Bagree Market, 71, B. R. B. Basu Road, Kolkata-700 001 Tel: 033-22357270/7271 Fax: 033-22156823 E-mail- nichetechpl@nichetechpl.com

### CORPORATE LAW ADVISOR

M/s. C. M. Bindal & Co. Company Secretaries, F.No.202, Ganesh Kripa, B-6, Moti Marg, Bapu Nagar, Jaipur-302015

### BANKERS

Bank of Baroda IDBI Bank Limited Axis Bank Limited Punjab National Bank State Bank of Bikaner & Jaipur Export-Import Bank of India State Bank of India State Bank of Mysore

### **REGISTERED OFFICE**

213, J.S. Arcade, Sector-18, Noida-201301 (Uttar Pradesh) Tele-fax: +91-120-4210421

### CORPORATE OFFICE

SPL-3, RIICO Industrial Area, Sitapura, Tonk Road, Jaipur-302022 (Rajasthan) Tel: +91-141-7102400/500 Fax: +91-141-2770319/7102503

### WEBSITE & EMAIL ID

Website : www.genus.in : cs@genus.in (For Shareholders) E-mail : info@genus.in (For Others)

### PLANTS

- SPL-3, RIICO Ind. Area, Sitapura, Tonk Road, Jaipur (Raj.)
- SPL-2A, RIICO Ind. Area, Sitapura, Tonk Road, Jaipur (Raj.)
- · Plot No.12, Sector-4, IIE, SIDCUL, Haridwar (Uttarakhand)
- · Plot No.9, Sector-2, SIDCUL, Haridwar (Uttarakhand)
- · SP-4-2, Keshwana, (Kotputli), Dist.-Jaipur (Raj.)
- Plot No. SP-1-2317, Ramchandrapura Industrial Area, Sitapura Extension, Jaipur (Raj.)

## **PROFILE OF DIRECTORS**

### Mr. Ishwar Chand Agarwal

(Executive Chairman)

Mr. Ishwar Chand Agarwal, aged 63 years, is a commerce graduate by profession. He joined Genus in 1994 with a vision and foresight to understand an opportunity thrown open by the energy sector. He has been appointed as Managing Director of the Company in 1996 and since then, Genus enjoyed a constant growth under his leadership. He was one of few industrialists of repute, who early realised the potential of power transmission and distribution business. It is his vision that Research and Development will be the lifeline of the Company, which remained the driving force behind the success achieved by the Company, till date. He is a founder promoter of progressive and reputed Kailash Group. He ventured into business at early age and gained a rich and varied experience of more than four decades in diverse fields & businesses with special attention on strategic planning, business diversification and development. At Genus, currently, he is Executive Chairman of the Company. He is one of the promoters of the Company. He is also the Chairman of Sales Committee, Finance Committee and Restructuring Committee of the Company. He is also a Director on the Board of Genus Electrotech Limited, Kailash Coal And Coke Company Ltd., Genus Paper Products Limited, Kailash Industries Limited, Genus Paper & Boards Limited, Virtuous Infra Limited, Genus International Commodities Limited and Greentech Mega Food Park Private Limited.

### Mr. Kailash Chandra Agarwal

(Non-Executive Vice-Chairman)

Mr. Kailash Chandra Agarwal, aged 42 years, is a Bachelor of Science and possesses rich experience of budgeting, asset management, investment strategy, corporate finance and accounting with special focus on maintaining investor relationship. He has a great ability to provide shrewd guidance and opinion on varied matters. At Genus, till May, 2013 he was acting as Joint Managing Director (JMD) of the Company, but due to his increasing responsibility towards his business he left the position of JMD. He is currently a Non-Executive Vice-Chairman of the Company and also a member of Restructuring Committee of the Company. He has been instrumental in bringing professional excellence in the Company's financial management. He is also one of the promoters of the Company. He is the Managing Director of Genus Paper Products Limited and Virtuous Urja Limited, and a Director of Kailash Industries Limited, Kailash Coal And Coke Company Limited, Kailash Vidyut and Ispat Limited, Virtuous Infra Limited, Indo Global Papers Limited, Genus Paper & Boards Limited, Genus Apparels Limited and several private limited companies.

Mr. Rajendra Kumar Agarwal, (Managing Director and CEO)

Mr. Rajendra Kumar Agarwal, aged 38 years, is an Electronics Engineer by profession. He joined Genus in 2001 and handled multiple responsibilities across various roles at Genus. Recently, looking at his calibre and proficiency, he has been promoted as Managing Director and Chief Executive Officer (CEO) of the Company and entrusted with responsibilities of day-to-day operations, productions activities, material management, personnel management, financial management and implementation of Company's plans with all other management functions of the Company. He is also responsible for formulation of corporate strategy, planning and policies to ensure smooth functioning and sustainable growth of the Company. He is also responsible for looking for new business opportunities in addition to strengthening existing businesses. He is very energetic and focused about Company's goal with special attention on innovation through consistent R&D. Over the years, he has gained rich experience in operational management, risk management and technology development. At Genus, he is member of the Sales Committee, Restructuring Committee and Finance Committee of the Company. He is also one of the promoters of the Company.

### Mr. Jitendra Kumar Agarwal

(Executive Director - Marketing)

Mr. Jitendra Kumar Agarwal, aged 36 years, holds a Master's degree in Business Administration (MBA) (Marketing). He has been appointed as Whole-time Director designated as Executive Director (Marketing) in 2004. A second generation entrepreneur, he hails from a business family engaged in diversified businesses under the Kailash Group. He is mainly entrusted with the responsibility of managing sales functions and developing marketing campaign to promote the Company's products/services. His function includes branding, marketing, advertising, liasioning & networking with customers/dealers, organising events, product development, distribution, sponsorship, market research, public relations and other functions related to sales and marketing. Over the period, he has gained tremendous entrepreneur skills to convert opportunities into business. At Genus, he is a member of Sales Committee, Restructuring Committee and Finance Committee of the Company. He is also one of the promoters of the Company. He is a charter member of TiE, Rajasthan (a global, not-for-profit network of entrepreneurs and professionals dedicated to the advancement of entrepreneurship), member of Young Entrepreneurs Organization (YEO), Jaipur, and member of executive governing council of the 'Indian Electrical & Electronics Manufacturers Association' (IEEMA). He is also a Director of Genus International Commodities Limited.

### Mr. Indraj Mal Bhutoria

(Independent Director)

Mr. Indraj Mal Bhutoria, aged 45 years, is a graduate with a Bachelor of Commerce degree. He has functional expertise and experience of over two decades in the business of coal and coke. He also has industrial exposure of more than 20 years in diverse fields such as trade policies, marketing strategies, etc. He is a Non-Executive and Independent Director of the Company. He is a Director of Godavari Commodities Limited and and several private limited companies.

E-mail



## Mr. Bhairon Singh Solanki (Wg. Cdr. (Retd.))

(Independent Director)

Mr. Bhairon Singh Solanki, aged 86 years, is a true technocrat. He did his M.Sc. (Engg.) from Cranfield Institute of Technology, Cranfield, Bedfordshire, England (Now Cranfield University). He has been a well-known and respected personality in the field of electronics. He has extensively travelled to UK, USA, France, Sweden, Yugoslavia, Russia and Italy, giving him an opportunity to visit some of the most renowned energy T&D units in the world and interact with world's leading enterprises for technology transfer / collaboration. He had worked in Indian Air Force from 1952 to 1970. During this period he worked in different fields from teaching to development. He developed the first ever Early Warning Radar Set while working at No.9 BRD, AF Pune. As Chief Technical Instructor (Radar), he imparted training and developed an ECM system to counteract missile guidance radar of the enemy. The President of India awarded him Vishist Sewa Medal (VSM) for this contribution in 1972. He has worked as Chief Designer and GM of Hindustan Aeronautics Ltd. (HAL) and MD of Rajasthan Communications Ltd. (RCL). At Genus, he is a Non-Executive and Independent Director of the Company and also a member of Investors' Grievance Committee, Compensation Committee and Audit Committee of the Company. He is also the Chairman & Managing Director of Soltronix (Raj) Ltd. and a Director on the Board of Genus Paper Products Limited.

### Mr. Rameshwar Pareek

### (Independent Director)

Mr. Rameshwar Pareek, aged 69 years, holds a Master's degree in Economics. He brings with him enriched experience in the field of trade policies, Corporate and Commercial law, Accounting and Auditing issues of nearly 36 illustrious years. He has been associated with Rajasthan Financial Corporation, Jaipur and has also served on deputation to Bureau of Industrial Promotion (BIP), Jaipur. He has been instrumental in setting high standards of Corporate Governance for the Company by adopting and adhering to the policies and practices that are ethical and transparent. At Genus, he is a Non-Executive and Independent Director of the Company. He is also the Chairman of Audit Committee and Compensation Committee and a member of Restructuring Committee and Investors' Grievance Committee of the Company. He is also a Director of Mayur Uniquoters Limited, Genus Electrotech Limited, Kailash Vidyut & Ispat Limited, KG Petro Chem Limited, Genus Prime Infra Limited, Genus Paper Products Limited, Virtuous Urja Limited and Virtuous Infra Limited.

### Mr. Dharam Chand Agarwal

(Independent Director)

Mr. Dharam Chand Agarwal, aged 61 years, holds Bachelor of Commerce degree. He is an eminent businessman and has vast experience and proficiency in business management with a strong background in financial arenas. With great entrepreneur skills, he has made his mark in the business of Timber & Plywood in India. He is a Non-Executive and Independent Director of the Company and also the Chairman of the Investors' Grievance Committee and Compensation Committee and a member of the Audit Committee of the Company. He is also a director on the Board of Genus Prime Infra Limited.

### Mr. Naveen Gupta

### (Independent Director)

Mr. Naveen Gupta, aged 42 years, is a well known name in Indian Education space specifically in North India. At a very early age, he took up the mantle of leading the IEC Group, a software education conglomerate. About a decade ago, he then took initiative to educate young India and foray into the formal education and opened colleges with name IEC Group of Institutions. He has expertise in Personal Relations, Franchise operations, Business/Administration and Management. Acknowledged as a visionary by his peers, Mr. Navin Gupta has been a man ahead of his times. Anticipating the future growth, he has spearheaded several paths – breaking education sector trends and initiatives. He has been conferred with the Honorary Doctorate Degree by LTSNU, Ukraine. He is awarded with Doctorate of Science and Doctorate of Tourism and Information Technology by LTSNU, Ukraine for his contribution to these sectors. He is a Non-Executive and Independent Director of the Company. He is also a Director on the Boards of IEC Education Limited, IEC Leasing and Capital Management Limited, IEC Learning and Management Limited and several private limited companies.

### Mr. Udit Agarwal

(Independent Director)

Mr. Udit Agarwal, aged 40 years, holds Bachelor of Commerce (Hons.) degree. He belongs to a reputed business house 'Saran Group' and has over one and a half decade experience in the development and exports of handicraft items. He is a young and energetic businessman with strong ability to provide insightful analysis and recommendations. He is a Non-Executive and Independent Director of the Company. He is also a director on the Board of Virtuous Urja Limited.

\*\*\*\*

## **DIRECTORS' REPORT**

Dear Members,

Your Directors are pleased to present the 21st Annual Report of the Company together with Audited Accounts for the financial year ended March 31, 2013.

### FINANCIAL RESULTS:

The financial performance of the Company for the financial year ended March 31, 2013 is as follows:

		(Rs. in Lacs)
Particulars	Year ended	Year ended
	March 31, 2013	March 31, 2012
Income from operations (gross)	66970.30	71729.14
Total income	66132.29	70657.92
Total expenses	61524.30	66117.33
Earnings before interest, depreciation and amortization	8030.73	9962.59
Less: Interest, depreciation and amortization	3422.74	5422.00
Profit before exceptional/extraordinary items	4607.99	4540.59
Add/(Less): Extraordinary items	75.76	-
Profit after extraordinary items	4683.75	4540.59
Less: Tax expenses (including MAT credit)	226.52	(2069.41)
Profit after tax	4457.23	6610.00
Earnings per share (Basic)	2.80	4.21
Earnings per share (Diluted)	2.80	4.16

### **REVIEW OF FINANCIAL PERFORMANCE**

In 2012-13, India witnessed sharp slowdown in GDP growth. Industrial activities across all sectors of economy of the country remained subdued. The power sector also underperformed mainly because of government's low spending and mounting AT&C losses of power discoms. This has also impacted the industries connected to power transmission and distribution sectors. However, Genus remained capable to deliver sustainable performance on the back of our founding principles of hard work and excellence in everything we act upon.

During the year under review, the income from operations of the Company was Rs.66970.30 lacs against Rs.71729.14 lacs in the previous year, registering a slight decline of 6.63%. The low spending of power discoms on strengthening the existing T&D infrastructure including metering systems due to their poor financial health owing to high AT&C losses, contributed mainly to this slight fall in sales of the Company. However, this situation is likely to improve on account of the government's initiatives for constant power reforms. Going forward, recently, the government has announced a scheme for Financial Restructuring of State Distribution Companies, to improve the financial health of SEBs so that these companies can spend more and participate aggressively in the ongoing power sector's reforms.

The Company's net profit slumped nearly 32 per cent to Rs.4457 lacs from Rs.6610 lacs in the previous year due to recognition of unutilized MAT credit of Rs.2047 lacs in the previous year.

During the year under review, our export sales increased to Rs.1560.62 lacs from Rs.483.19 lacs in previous year due to our increased focus on export through specific business strategy, mainly to focus on untapped overseas markets.

During the year under review, the Company was able to reduce its finance cost to Rs.2536.57 lacs as compared to Rs.4744.73 lacs in the previous year. This reduction in finance cost has positive impact on Company's bottom line. The Company has reduced leveraging (debts) and reshuffled its high cost bearing borrowings.

The operating profit (EBITDA) for the year under review went down to Rs.8030.73 lacs from Rs.9962.59 lacs in previous year, mainly due to decline in sales and higher employee compensation cost. The higher employee compensation expenses were mainly due to annual salary increases and aggressive recruitments to support the Company's growing business plans.



The basic earnings per share (EPS) (before extraordinary items) for the year ended March 31, 2013 was Rs.2.77 as against Rs. 4.21 in the previous year. The basic EPS (after extraordinary items) for the year ended March 31, 2012 was Rs.2.80 as against Rs. 4.21 in the previous year.

At the end of financial year 2012-13, the net worth of the Company increased to Rs.48792.89 lacs as compared to net worth of Rs. 44559.69 lacs at the end of FY 2011-12. The book value per share having face value of Re.1/- increased to Rs. 30.71 as at 31.03.2013 from Rs. 28.04 as at 31.03.2012.

During the year under review, the Company has written off demurrages, deductions and bad debts of Rs.1728.30 lacs, which mainly represent various deductions, including liquidated damages, made by indenting agencies, pursuant to the terms of contracts of supplies.

As the Company's subsidiary has not undertaken any commercial activity since its inception, there was no income or profit/loss during the year under review.

### **OPERATIONS AND BUSINESS PERFORMANCE**

Kindly refer to Management Discussion & Analysis and Corporate Governance, which form part of this Report.

### DIVIDEND

Your Directors have recommended a dividend of 10% i.e. Re.0.10 per equity share on equity shares of the face value of Re.1/- each (tax free in the hands of the shareholders) for the financial year ended March 31, 2013 (Previous Year: 10% i.e. Re.0.10 per equity share of face value of Re.1/- each). The proposed dividend, if approved by the members at the Annual General Meeting, will absorb a sum of Rs.158.91 lacs (excluding dividend tax) for the year ended March 31, 2013 (Previous Year: Rs.158.91 lacs).

### EMPLOYEE STOCK OPTION SCHEME 2012 (ESOS - 2012)

Pursuant to the approval of the shareholders, your Company had instituted the Employees' Stock Option Scheme (ESOS-2012) for the permanent employees of the Company working in India or out of India and eligible directors (excluding promoter directors). The Company has reserved issuance of 7945000 Equity Shares of Re.1/- each for offering to eligible employees of the Company under ESOS-2012. The Compensation Committee administers and monitors ESOS-2012 of the Company. The Compensation Committee evaluates the performance and other criteria of employees and approves the grant of options. These options vest with employees over a specified period subject to fulfillment of certain conditions as prescribed by SEBI.

On January 30, 2013, the Compensation Committee of the Board of Directors of the Company approved the grant of 1815600 Stock Options to the eligible employees of the Company under the said ESOS-2012 at an exercise price of Rs.13.30/- per share. Further, on February 15, 2013, the Compensation Committee of the Board of Directors of the Company approved the grant of 582000 Stock Options to the eligible employees of the Company under ESOS-2012 at an exercise price of Rs.11.80/- per share. The said prices were the latest available closing price, prior to the date of the meeting of the Compensation Committee, in which options were granted, on the stock exchange having higher trading volume. The options would vest over a maximum period of 6 years or such other period as may be decided by the Compensation Committee from the date of grant based on specified criteria. Upon vesting, employees are eligible to apply and secure allotment of Company's shares at a price determined on the date of grant of options. The Options can be exercised during a period of three years from the date of vesting. No shares have been vested as on March 31, 2013.

The Company has obtained a certificate from the Auditors of the Company that the Scheme has been implemented in accordance with the SEBI Guidelines and the resolution passed by the shareholders. The Certificate would be placed for inspection by members at the Annual General Meeting. The applicable disclosures as required under the SEBI Guidelines on ESOPs are given at Annexure-II to this Report.

### BRANDING

To increase brand awareness and strengthen the footholds in the market, the Company has made iconic bollywood actor Shahrukh Khan as its brand ambassador. Genus, as one of the leaders in the power sector and SRK as the leading celebrity, makes the perfect brand connect amongst the target customers.

The Company has also introduced its new corporate identity in the form of brand new logo. The Company's new logo rejuvenates the visual identity of the Company. It reflects the journey of Genus that has evolved over the years and its capabilities to take on future challenges. The new logo represents the brand's personality i.e. dynamic, innovative, empowering and reliable.

The introduction of new corporate identity and brand ambassador was part of new marketing strategies of the Company. The Company is using aggressively TV commercials in addition to other conventional means of advertisement to create stronger foothold in the target markets. We believe that these steps will give a competitive advantage to our products and services and plays a crucial role in shaping the journey of future growth by intensifying our presence with pride in the market.

### MAJOR EVENTS

### (i) New Manufacturing Unit at Ramchandrapura

The commercial production at newly constructed manufacturing unit at Ramchandrapura, Jaipur, which was scheduled to begin in March, 2013, has been delayed due to delay in getting subsidy approval from Department of Electronics & Information Technology, Government of India and some other unavoidable external reasons. The commercial production at the said unit is expected to start in March, 2014.

### (ii) Scheme of Arrangement

The Scheme of Arrangement (the "Scheme"), which provides for the amalgamation of 'Genus Paper Products Limited ("GPPL") into 'Genus Power Infrastructures Limited' ("GPIL") and demerger of 'Non Power Infrastructure Undertaking /Business' of Genus Power Infrastructures Limited into Genus Paper & Boards Limited (the Resulting Company) after getting all clearances from the Board of Directors and all stakeholders/ creditors has been filed with the High Court of Judicature at Allahabad. The matter is now before the Hon'ble High Court of Judicature at Allahabad, for its approval to the Scheme.

As per the aforesaid Scheme of Arrangement, in case of merger, 24 (twenty four) equity shares of Re.1 each of GPIL will be given for every 100 (hundred) equity shares of Re.1 each of GPPL. And in case of demerger. 1 (one) equity share of Re.1 each of the Resulting Company will be given for every 1 (one) equity share of Re.1 each of GPIL in addition to existing shareholding of GPIL. The new equity shares of the Resulting Company will be listed on the concerned stock exchanges. subject to applicable procedures and approvals. This restructuring exercise would help the Company to become a pure power infrastructure company and will result in creation of a simplified and linear entity structure for housing the distinct businesses. This restructuring proposal would result in enhancement of shareholder value leading to operational efficiencies and synergies and facilitate the management of the each company to vigorously pursue growth and expansion opportunities.

### SUBSIDIARY COMPANY

The Company does not have any material non-listed Indian subsidiary. The Company has only one subsidiary company namely 'Genus Paper & Board Limited', which has not started any commercial activity as yet. This subsidiary is incorporated exclusively for/under the Scheme of Arrangement as discussed above. The control on subsidiary company is intended to be temporary because as on the date of implementation of the said demerger scheme, the status of subsidiary company will be changed from subsidiary to an independent company.

The Annual Report of the subsidiary company is forming part of this Annual Report along with statement as required under Section 212 of the Companies Act, 1956 (Annexure-III). The minutes of the Board meetings of the said subsidiary for each quarter were considered and taken on record by the Board of Directors of the Company.

### **FIXED DEPOSITS**

During the financial year under review, the Company has not accepted or renewed further, any fixed deposits within the provisions of Section 58A and 58AA of the Companies Act, 1956 and rules made thereunder. Therefore, no amount of principal or interest was outstanding as on the Balance Sheet date.

### **INSURANCE**

The assets of the Company are adequately insured against various risks. Moreover, the Company has taken up the following insurance policies to mitigate its risk to benefit its employees:

- Consequential Loss (Fire) Policy' to insure the profit affected during the interruption/cessation of the business operations due to exigency.
- premature/unfortunate death of employee.
- Group Mediclaim Policy for its permanent employees covering their spouse and dependent children.
- event of death or permanent total disability.

The compensation/adhoc relief from IOCL through RIICO aggregating to Rs.1,417.62 lacs was received in July, 2010 on account of blast/fire incident on October 29, 2009 at IOCL depot adjoining to Jaipur unit of the Company against submission of bank guarantee as per the order/direction of Hon'ble Rajasthan High Court ('RHC'). The RHC has further passed order allowing our writ petition on April 29, 2011. The said order has further been challenged by RIICO Ltd in writ revision petition dated May 20, 2011. This revision petition was rejected by RHC on February 27, 2013, hence now it charged to revenue. However, the RIICO Ltd has further filed D.B. Special Appeal (Writ) on May 14, 2013 against the orders of RHC and decision is yet awaited.

### **CREDIT RATING**

Indian Ratings & Research Private Limited (A Fitch Group Company) has affirmed the Company the National Long-Term rating at 'IND A-' with a Stable Outlook. The agency has also assigned the National Short-Term rating 'IND A2+' on the Company's bank loans.

### CODE OF CONDUCT

All board members and senior management personnel have affirmed compliance with the provisions of Code of Conduct of the Company on annual basis pursuant to revised Clause 49(I)(D) of Listing Agreement. The Code of Conduct is also placed on Company's website 'www.genus.in'.

### **CORPORATE GOVERNANCE**

The Company believes and endeavors to follow highest standards of ethical policies and practices in conducting business to create value for all stakeholders. It has in place a formalized system of Corporate Governance, which ensures compliance of the provisions of the Clause 49 of the Listing Agreement. A separate section containing the report on Corporate Governance and a certificate from Statutory Auditor of the Company regarding compliance of the requirements of Corporate Governance are annexed hereto and forms part of the Directors' Report.

### MANAGEMENT DISCUSSION AND ANALYSIS REPORT

As stipulated under Clause 49 of the Listing Agreement, a detailed report on Management Discussion and Analysis (MDA) is annexed herewith.



• Group Gratuity Insurance Scheme, under which a sum equal to gratuity payable in respect of the entire service (actual and future) is paid in the event of

• Personal Accident Policy (Group)' for insuring its employees and giving benefits like accidental death cover, disability cover and children's education grant in the

### DIRECTORS

### (i) Retirement by Rotation:

As per the provisions of the Companies Act, 1956 and Article 89 of Articles of Association of the Company, Mr. Dharam Chand Agarwal and Mr. Udit Agarwal, Directors, retire by rotation at the ensuing Annual General Meeting and, they being eligible, offer themselves for re-appointment.

### (ii) Change in designation:

The Board of Directors of the Company (the "Board") at their meeting held on May 29, 2013 and subject to consent of members in general meeting, has redesignated Mr. Kailash Chandra Agarwal as non-executive Vice Chairman on the Board of Directors of the company w.e.f. May 29, 2013. He shall be paid sitting fee and allowed reimbursement of expenses incurred in connection with the work and affairs of the company from the said date. Further the Board approved appointment of Mr. Rajendra Kumar Agarwal, as Managing Director (MD) and Chief Executive Officer (CEO) of the Company for a period of three years with effect from May 29, 2013 on remuneration and such other terms and conditions mentioned in the notice of AGM, subject to consent of members in general meeting.

### AUDITORS AND AUDITORS' REPORT

M/s. D. Khanna & Associates, Chartered Accountants, Jaipur, Statutory Auditors of the Company, hold office until the conclusion of the ensuing Annual General Meeting of the Company, pursuant to the provision of Section 224 of the Companies Act, 1956. They being eligible, offer themselves for re-appointment. The Audit Committee and the Board of Directors of the Company have recommended the re-appointment of M/s. D. Khanna & Associates, Chartered Accountants, Jaipur, as the Auditors of the Company. The Company has received a letter from them to the effect that their reappointment, if made, would be within the limit prescribed under section 224 (1-B) of the Companies Act, 1956 and that they are not disgualified for reappointment within the meaning of Section 226 of the said Act. Auditors' comments on your Company's accounts for the year ended March 31, 2013 are self explanatory in nature and do not require any explanation as per provisions of Section 217(3) of the Companies Act, 1956.

### COST AUDITOR

Pursuant to Section 233-B and other applicable provisions, if any, of the Companies Act, 1956 and order no. 52/26/CAB/2010 dated January 24, 2012 including any amendments thereto, if any, issued by the Government of India, Ministry of Corporate Affairs, Cost Audit Branch, the Company carries out cost audit of cost records. The Company re-appoints M/s. K.G. Goyal & Associates, Cost Accountants, as the Cost Auditor for conducting cost audit of cost records of the Company for the financial year 2012-2013. The due date for filing the Cost Audit Reports in XBRL mode for the financial year ended March 31, 2012 was February 28, 2013 and the Cost Audit Reports was filed by the Cost Auditor on February 27, 2013. The due date for filing the Cost Audit Reports for the financial year ended March 31, 2013 is September 30, 2013.

### CONSERVATION OF ENERGY, TECHNOLOGY ABSORPTION AND FOREIGN EXCHANGE EARNINGS & OUTGO

Pursuant to Section 217(1)(e) of the Companies Act, 1956, read with the Companies (Disclosure of Particulars in the Report of the Board of Directors) Rules, 1988, disclosures in respect of Conservation of Energy, Technology Absorption and Foreign Exchange Earnings & Outgo are given at Annexure-I to this Report.

### PARTICULARS OF EMPLOYEES

As per the provisions of Section 217(2A) of the Companies Act, 1956, read with the Companies (Particulars of Employees) Rules, 1975 as amended, the names and other particulars of employees are required to be set out in the annexure to the Directors' Report. However as per the provisions of section 219(1)(b)(iv) of the said Act, the Annual Report excluding the aforesaid information is being sent to all the members of the Company and others entitled thereto. Any member interested in obtaining such particulars may write to the Company Secretary.

### TRANSFER OF AMOUNT TO 'INVESTOR EDUCATION AND PROTECTION FUND' (IEPF)

Pursuant to the provisions of Section 205A(5) of the Companies Act, 1956, the relevant amount of dividends, which remained unpaid or unclaimed for a period of 7 years has been transferred by the Company to the IEPF.

### DIRECTORS' RESPONSIBILITY STATEMENT

Pursuant to Section 217 (2AA) of the Companies Act, 1956, your Directors, on the basis of information made available to them, confirm that:

- (a). in the preparation of Annual Accounts, the applicable accounting standards have been followed along with proper explanation relating to material departures, if any;
- (b). they have selected such accounting policies and applied them consistently and made judgments and estimates that are reasonable and prudent so as to give a true and fair view of the state of affairs of the Company as at March 31, 2013 and of the profit of the Company for that period;
- (c). they have taken proper and sufficient care for the maintenance of adequate accounting records in accordance with the provisions of this Act, for safeguarding the assets of the Company and for preventing and detecting fraud and other irregularities; and
- (d). the annual accounts are prepared on a 'going concern' basis.

### ACKNOWLEDGMENTS

The Directors with pride acknowledge the persistent hard work, enthusiasm and commitment of the employees for taking Genus at new escalation. It is because of their efforts that the Company has become a preferred choice of SEBs, power utilities and customers. The Directors place on record their appreciation to all clients, bankers, vendors and other business associates of the Company, for their support and co-operation. The Directors are also gratified for the cooperation and assistance given by Government and Semi Government departments, Stock Exchanges and Depositories and look forward for their continued support in future. The Directors would also take this opportunity to thank the investors for their continued support and trust they have shown in the Company.

For and on behalf of the Board of Directors

Sd/-**Ishwar Chand Agarwal** Chairman Jaipur, August 12, 2013

## ANNEXURE-I TO THE DIRECTORS' REPORT

The information required under Section 217(1)(e) of the Companies Act, 1956 read with the Companies (Disclosure of Particulars in the Report of the Board of Directors) Rules, 1988 and forming part of the Directors' Report:

### A. CONSERVATION OF ENERGY:

The main sources of the energy we use today are coal, oil, and natural gas. They are non-renewable and take millions of years to form. We need to save energy whenever we can. Knowing the fact, the Company is committed to do its best to save the energy. However, the Company's operations need not so much electricity to consume, yet the management gives high importance to reduce consumption, minimise wastage and optimum utilisation of available energy.

During the year under review, the following measures have been taken by the Company in this direction:

- Installed temperature controlled AHU to control and optimum run of AHU.
- Installed new screw air compressor and removed reciprocating compressor to save 30 % energy.
- actions/measures, which were recommended by the said audit firm.
- designed/procure systems as per plant needs and adjusting them as needs change.
- procedures.
- Held staff meetings on energy use, costs, objectives, and employee responsibilities.
- Procured and used energy star products and other energy-efficient equipment, wherever possible.
- systems.
- Implemented a regular lighting maintenance program.
- Maximize task lighting, daylight, and use of occupancy sensors.

The following proposals are being considered / being implemented for reduction of energy consumption:

- Planning to install VFD at each molding machine to save approx 20% energy.
- Recycle of waste energy by saving energy in drier of polymer material.
- Regular energy audit from external agency and implement the necessary corrective actions/measures, where necessary.
- Use/replace with innovative integrated machines/solutions, which are more energy saver, reliable, efficient and productive. •

This industry having not fallen in Schedule given under the Rules, the information as per Form-A is not applicable to the Company.

B. TECHNOLOGY ABSORPTION:

FORM B (PARTICULARS WITH RESPECT TO ABSORPTION):

**RESEARCH AND DEVELOPMENT (R&D):** I.

### Specific areas in which R&D was carried out by the Company: 1.

- Upgraded Single Phase 10-60A Meter as per the latest anti-tamper and value added features.
- Upgraded Three Phase 10-60A Meter as per the latest anti-tamper and value added features.
- Upgraded 'SAMPOORNA' Thread-through DT meter as per the latest anti-tamper and value added features.
- Developed UL certified Single Phase Outdoor Meter for export in overseas market.
- Developed Single Phase Smart Meters as per the Indian Smart Grid Task Force specifications.
- Developed Three Phase Smart Meters as per the Indian Smart Grid Task Force specifications.
- Developed PLC based DIN-Rail Prepayment Meter and CIU for export in overseas market.
- Developed ABT Compliant CL0.2S Boundary Meters with DLMS protocol.
- Developed Single Phase Meter with DLMS protocol.
- Developed Single Phase Meters with RF and IRDA Communication.
- Customized the developed products/services as per the customers' needs.
- Designed and developed HUPS with less battery combination such as 1KVA/12V, 2KVA/24V and 2.5KVA/36V.
- Designed and developed MPPT charge controller 12V/24V/25A.
- Extended the range of Static UPS with the development of 10KVA/180V and 15KVA/240V Static UPS.
- Value Engineering and Product standardization.

### 2. Benefits derived as a result of the above R&D:

in reducing their T&D losses and thereby improving billing efficiency and revenue collection.



Conducted energy audit from external energy audit firm to find out potential area of energy saving in our plants and implemented the corrective

Inspected the plant regularly when not in operation to identify energy waste and taken preventive measures, wherever possible.

Evaluated systems and procedures for waste and misuse, operated them as per guided manual, eliminated leaks, increased insulation where appropriate,

Established a list of procedures for energy power cut, reviewed these with plant managers and employees, and periodically inspected plant adherence to

Replaced old fluorescent and incandescent lighting with energy star qualified compact fluorescent light bulbs (CFLs) and other energy-efficient lighting

Replacement of high energy consumption devices/equipments/fittings with energy efficient devices/equipments/fittings, wherever possible.

Offering an extensive range of cost-effective and superior smart metering solutions to cater the need of Power Sector especially the SEBs and power utilities



- Providing customized products/services meeting the specification and requirements under the Electricity Act, 2003, CEA (Installation and Operation of Meters) Regulations, 2006, Government's R-APDRP projects and Indian Smart Grid Task Force directions.
- Genus recorded additional sales of:
- (1) Rs.20 crore (approx) on account of Single Phase Meters with RF and IRDA Communication.
- (2) Rs.14 crore (approx) on account of Single Phase Smart Meters using Zigbee Technologies.
- (3) Rs.3.5 crore (approx) on account of ABT Compliant Meters.
- (4) Rs.1 crore (approx) on account of Prepayment Meters.
- Participating regularly and actively in Tech Forum of Government of India as member of 'India Smart Grid Forum' and Working Groups.
- Participating in pilot projects of smart meter initialized by Government of India.
- Successfully completed the phase 1 of technology proposal for Smart Closed-loop Energy Management Solution to protect the revenue of Power Utilities under Technology Development and Demonstration Programme of Department of Scientific and Industrial Research, Government of India.
- Providing complete low-cost solution with Battery and HUPS to the end-customer.
- Launch of the Stand-alone charge controller enabled the Company to widen its horizon in Solar Solutions.
- With the development of Higher KVA Static UPS, the Company is able to provide the complete solution to big offices.
- Value engineering provides better productivity, inventory control, BOM price reduction, better quality and easy to service ability.

### 3. Future plan of action:

- Development of KEMA certified CI-0.2 HTCT/LTCT Meter.
- Development of 3P WC with enhanced features and configuration.
- Development of 1P PPEM web based vending, non-STS with API compatibility.
- Development of 3P PPEM web based vending, non-STS with API compatibility.
- Development of KEMA certified 1P Meter with relay, RS485 and DLMS.
- Development of KEMA certified 3P Meter with relay, RS485 and DLMS.
- Development of 1P Smart Meter.
- Development of 1P Meter with active, reactive, RS485 and DLMS.
- Development of 1P and 3P PPEM with FSK PLC split type plus CIU (FSK+PRIME).
- Development of AC & DC Meter Solution for BTS.
- Development of 1P Smart Meter with Zigbee Technology.
- Development of open protocol RF module in Sub Ghz.
- Development of 3P Smart Meter Replaceable Comm Module with USB instead of Rj11.
- Development of 1P PPEM BPDB as per Unified Vending System.
- Development of 1P/3P Smart Meter PLC Modem.
- Development of 3P Smart Meter-CHETAK.
- Development of Smart Plug with Zigbee / PLC and Load Control (16A)
- Development of PLC based metering solutions.
- Development of In-Home Display with communication capability to facilitate the consumer to know his consumption profile of electricity.
- Extend the range of MPPT charge controllers.
- Development of Solar PCU.
- Working on communication protocol.
- Value engineering and aesthetics.

### 4. Expenditure on R&D:

			(Rs. in Lacs)
S. No.	Particulars	2012-13	2011-12
(a)	Capital expenses (Net of Subsidy)	224.71	125.35
(b)	Recurring expenses (Net of Subsidy)	670.31	617.18
(c)	Total	895.02	742.53
(d)	Total R&D expenditure as a percentage of total turnover	1.34%	1.04%

### TECHNOLOGY ABSORPTION, ADAPTATION AND INNOVATION: П.

### 1. Efforts, in brief, made towards technology absorption, adaptation and innovation:

- Absorbed the technology developed in-house on the back of the full-fledged R&D lab recognized by the Ministry of Science & Technology, Government of India and accredited by 'National Accreditation Body for Testing Labs' (NABL), effectively in developing and offering;
- (1) a variety of superior smart metering solutions to cater the demand of power T&D sector specially to reduce T&D losses of power discoms/SEBs; (2) a comprehensive range of next-generation power backup solutions including solar solutions at affordable price to cater the needs of energy-deprived population across the world: and
- (3) turnkey EPC solutions to power T&D industry mainly to reduce AC&T losses of Power Utilities.
- Endeavoring continuously to offer reliable, cost-effective and environment friendly solutions/services using Knowledge, Innovation & Technology developed in-house with a team of proficient engineers/scientists and the best-in-class automated equipments, tools, systems, procedures and software.
- Engaged fresh talent of engineers/scientists and skilled manpower as a long term strategy to secure foothold in the future market place. Scaled up the level of the R&D labs, manufacturing facilities and tool room to world-class by installation of most advanced automated
- machines/equipments/systems/software in order to provide the products and services conforming international standards.
- Educated the personnel through regular training classes, practical workshop, etc. and also reshuffled them as per their interest and expertise to get optimum results
- Undertook micro level planning to compress manufacturing schedules and optimize costs during manufacturing & project execution and deliver maximum benefits to the customer.

- 2. Benefits derived as a result of the above efforts:
- The constant and optimum technology absorption, adaptation and innovation have benefited the Company, as follows:
- Enabled to offer highly integrated solutions to Power sector at a very competitive rate. discoms/SEBs.
- Enhanced quality of the end product/service and thereby gained full customer satisfaction.
- Offered dependable, cost-effective and environment friendly products/services.
- Established brand image.
- Made self-sufficient in innovation and technology development.
- Established the Company's technological excellence in market place.
- Strong pipeline of new products/services.
- Bagged repeat orders from renowned clients.
- Minimized investment risk, enhanced yields and improved the financial position.
  - Strengthened its existing area of operations.
  - Undertook significant expansion initiatives.
  - Ensured plant safety.
  - Optimized overall plant efficiency and reliability.
  - Attracted the best talent of Industry.
  - Fueled the overall growth of the Company.
  - Ensures secured and vibrant future of the Company.
  - 3. Information regarding Technology imported during the last 5 years: NIL
  - C. FOREIGN EXCHANGE EARNINGS AND OUTGO:
  - the Management Discussion and Analysis Report (an Annexure to the Directors' Report).
  - (II). Total foreign exchange earnings and outgo:

		(Rs. in Lacs)
Particulars	2012-13	2011-12
Foreign exchange earnings:		
Export sales (FOB) and services	1560.62	483.19
(Total earnings)	1560.62	483.19
Foreign exchange outgo:		
Travelling expenses	75.55	43.49
Professional consultancy	13.60	7.76
Exhibition and fair expenses	32.99	-
Advertisement expenses	7.91	4.91
Membership and subscription	16.51	2.43
Office expenses	25.83	3.95
Rates and tax expenses	0.28	-
Sampling expenses, fees and taxes	6.92	21.82
Import of raw materials and components	19334.91	13542.49
Import of capital goods	1060.86	625.40
Investment	3.99	3.99
(Total outgo)	20579.35	14256.24

For and on behalf of the Board of Directors Sd/ Ishwar Chand Agarwal Chairman Jaipur, August 12, 2013



Helped the governments in their power reforms programmes by providing fully customized solutions focusing to reduce AC&T losses of power

(I). Activities relating to export, initiatives taken to increase export, development of new export market for products and services, and export plans are given in

## ANNEXURE-II TO THE DIRECTORS' REPORT

Pursuant to the provisions of Guideline 12 of the Securities and Exchange Board of India (Employee Stock Option Scheme and Employee Stock Purchase Scheme), Guidelines, 1999, as amended, the details of stock options as on March 31, 2013

### Summary of Status of ESOPs Granted Α.

The position of the existing schemes is summarized as under-

Sr.No.	Particulars	Stock Option Scheme 2012 ("ESOS - 2012")
1	Details of the Meeting	Authorised by Shareholders in the meeting
		held on December 29, 2012
2	Approved	79,45,000
3	The Pricing Formula	Upto a maximum discount of 50% to the market price of
		the equity shares on the date of grant
4	Options Granted	2,397,600
5	Options Vested and Exercisable	0
6	Options Exercised	0
7	Options Forfeited / Surrendered	0
8	Options Lapsed	0
9	Total Number of Options in force	2,397,600
10	Variation in terms of ESOP	Not Applicable
11	Total number of shares arising as a	0
	result of exercise of options	
12	Money realised by exercise of options (Rs.)	0

### В. Employee-wise details of options granted during the financial year 2012-13 to:

### (i) Senior managerial personnel:

Name	No. of options granted
Ratan Deep Rastogi	61,900
R.Viswanathan	59,000
Bharat Mathur	58,200
Vinod Tiwari	56,300
Ghanshyam Verma	50,800
Atul Rastogi	44,500
Ramesh Kochhar	43,300
Sunil Bagheria	43,300
Pawan Kumar Kedia	32,000
OP Chamoli	16,000
Ramesh Chandra Saxena	10,600
Pradyut Kar	7,100

(ii) Employees who were granted, during the year, options amounting to 5% or more of the options granted during the year

Surender Mehta	188,000

Identified employees who were granted option, during the year equal to or exceeding 1% of the issued capital (excluding (iii) outstanding warrants and conversions) of the company at the time of grant.

Name	No. of options granted
None	Nil
Diluted Earnings Per Share pursuant to issue of shares on exercise	2.80
of options calculated in accordance with Accounting Standard (AS) 20	

### D. Weighted average exercise price of Options granted during the year whose

(a) Exercise price equals market price	12.94
(b) Exercise price is greater than market price	Nil
(c) Exercise price is less than market price	Nil

### Weighted average fair value of options granted during the year whose

(a) Exercise price equals market price
(b) Exercise price is greater than market price
(c) Exercise price is less than market price

Ε. adopting the fair value method on the net income and earnings per share is presented below:

### Pro Forma Adjusted Net Income and Earning Per Share

Particulars	Rs.
Net Income as reported	445,723,000
Add: Intrinsic Value Compensation Cost	0
Less: Fair Value Compensation Cost	869,565
Adjusted Pro Forma Net Income	444,853,435
Earning Per Share: Basic	
As Reported	2.80
Adjusted Pro Forma	2.80
Earning Per Share: Diluted	
As Reported	2.80
Adjusted Pro Forma	2.79

### E. Method and Assumptions used to estimate the fair value of options granted during the year:

The fair value has been calculated using the Black Scholes Option Pricing model. The Assumptions used in the model are as follows:

	Parameters	Weighted Average
1.	Risk Free Interest Rate	7.87%
2.	Expected Life (in years)	5.50
3.	Expected Volatility	62.38%
4.	Dividend Yield	0.78%
5.	Price of the underlying share in market at the time of the option grant (Rs.)	12.94

## ANNEXURE-III TO THE DIRECTORS' REPORT Statement pursuant to Section 212 of the Companies Act, 1956 relating to Subsidiary Company

S.No.	Particular	Remarks
1	Name of the Subsidiary Company	Genus Paper & Boards Limited
2	Financial year of the subsidiary company ended on	31.03.2013
3	Date from which it became subsidiary	Since Incorporation (i.e. January 11, 2012)
4	(I) No. of shares held by holding company with its nominees in the subsidiary as at 31.03.2013.	5,00,000 equity shares of
	(ii) Extent of interest of holding company as at 31.03.2013.	Re.1 (one) each. 100.00%
5	The net aggregate amount of profits/(losses) of the subsidiary for the above financial year of the subsidiary so far as it concern the members of holding company: (i) dealt with in the accounts of holding company for the financial year ended March 31, 2013. (ii) not dealt with in the accounts of holding company for the financial year ended March 31, 2013.	Nil Nil
6	The net aggregate amount of profits/(losses) of the subsidiary for the previous financial years of the subsidiary since it become a subsidiary so far as it concern the members of holding company: (i) dealt with in the accounts of holding company for the financial year ended March 31, 2013. (ii) not dealt with in the accounts of holding company for the financial year ended March 31, 2013.	Nil Nil

C 1/

For and on behalf of the Board of Directors, c 4 /

Sd/-	Sd/-	Sd/-
Ishwar Chand Agarwa	l Rajendra Kumar Agarwal	N. L. Nama
Chairman	Managing Director & CEO	AVP (Finan
Jaipur, August 12, 20	13	

C.



7.62
Nil
Nil

The stock-based compensation cost calculated as per the intrinsic value method for the period April 1, 2012 to March 31, 2013 is Nil. If the stock-based compensation cost was calculated as per the fair value method prescribed by SEBI, the total cost to be recognised in the financial statements for the period April 1, 2012 to March 31, 2013 would be Rs.8,69,565. The effect of

Sd/-Ankit Jhanjhari na ince & Accounts) Company Secretary

## MANAGEMENT DISCUSSION AND ANALYSIS

### (Annexure to the Directors' Report)

### ECONOMIC REVIEW:

During the year under review, the Indian economy continued to be under stain. It witnessed its one of the worst slowdowns, where GDP growth decelerated to 5 per cent as compared to 6.20% in the previous fiscal on the back of miserable performance by almost all sectors of the economy. The global headwinds coupled with the Indian government's tight monetary policy owing to inflationary pressures, and the low spending on infrastructure also contributed to the slowdown of Indian economy. Despite all the challenges it has faced, the Indian economy has shown astonishing resilience to this economic downturn as compared to other emerging economies in the world. India's strong fundamentals, constant domestic demand and its fast adaptability restricted the slide in GDP growth to just 5 per cent.

However, to emerge as one of the fastest growing nations in the world, India needs to have well-defined & liberalized economic policies and most importantly needs their effective implementation and administration. Moreover, India needs long term capital to invest in ameliorated infrastructure as the pace of Indian economy is largely driven by the growth of the infrastructure sector.

Realizing this, recently the government took some concrete actions to stabilize the economy. The actions include the measures taken to reduce subsidies to lower the fiscal deficit, liberalize the FDI policy to attract foreign direct investment (FDI), and plan to spend US\$ 1 trillion by the end of the 12th Five Year Plan. Coupled with lower inflation and interest rate cuts by the RBI, we expect the strong resurgence of economy from the current level.

### POWER SECTOR - REVIEW AND OUTLOOK:

The Power sector, being one of the most critical part of Indian infrastructure sector, is very crucial to the country's growth aspirations. Though the Indian power sector has witnessed a healthy growth in last few decades, it is not being able to meet the electricity demand of the country. Indian power sector is facing many challenges such as shortage of fuel, weak financial health of power distribution companies, obstacles in land acquisition and forest clearances, among others.

During the year 2012-13, the overall power generation capacity of the country increased by 20623 MW. With this, the total installed generation capacity of India reached at 223344 MW. During the year under review, total electricity generation has been 911652 MU, which is slightly short of the target of 930000 MU. By the end of this financial year, more than 5.60 lacs villages have been electrified. However, India continued to face power deficit (peak deficit at around 9.0% and energy deficit at around 8.7%) due to growing energy demand and slippages in electricity generation. Furthermore, the low per capita power consumption in the country, which is one of the lowest in the world, remained a concern for growth of this sector. As per the estimates by experts, considering the future GDP growth, India's energy demand is likely to increase almost four times by 2030. This has compelled the power sector to scale up its power generation capacity and improve the quality and reliability of power supply to end-users.

It is noteworthy that the government has started to address the issues throttling the sector and trying to put an appropriate mechanism through its policies, reform programmes and budgetary allocations. Going forward, with the government focusing to redress the problems of this sector, we believe that the power sector would meet the country's aspirations.

### POWER TRANSMISSION & DISTRIBUTION SECTOR - REVIEW AND OUTLOOK:

Power Transmission and Distribution segment is undoubtedly the backbone of the whole power supply system. In recent years, after a long ignorance, India has seen an increase in the awareness towards more effective and cost-efficient Power Transmission and Distribution (T&D) infrastructure. However, the high T&D loss remains one of the key challenges to the growth of Indian Power Sector. A major portion of electricity generation is being lost in transmission and distribution process. The main causes of T&D losses include inefficient use of electricity, power theft, unauthorized connections and lack of use of technology. The average annual aggregate technical and commercial (AT&C) losses are estimated to be near 30 per cent. To curtail such high rate of T&D losses and to meet the current and future demands of the power sector, the T&D sector needs the matching investment and attention with the power generation. The sector needs to focus on strengthening of the existing networks, replacement of obsolete infrastructure with high-end technology and development of new systems. Recognizing the importance of this sector, the Government has embarked on aggressive expansion of the T&D infrastructure to matchup with power generation capacity addition. Additionally, the government has been targeting to bring down the AT&C losses through its policies, power reform programme and higher budgetary allocations.

Over the last few years, the sector has experienced a notable growth. As per the CEA reports, by the end of March, 2013, 118180 ckm transmission lines of 400kV and 140517 ckm transmission lines of 220kV have been added from mere 6029 ckm and 46005 ckm, respectively at the end of 6th Plan. 167822 MVA Substations of 400 kV and 242894 MVA Sub-stations of 220 kV have been commissioned from mere 9330 MVA and 37291 respectively at the end of 6th Plan.

With the rising demand of power, high T&D losses and increased participation of private sector, the sector is poised for a big leap and opens up tremendous business opportunities for T&D equipment industry. India's T&D equipment industry also seems ready to cater the demand of today's T&D sector with a wide range of high-end equipments from transmission line towers, transformers to energy meters.

### ELECTRONIC ENERGY METER INDUSTRY- REVIEW AND OUTLOOK:

In electricity supply system, distribution and retail supply of electricity remain the most crucial facets, which deal with the end-customers and generate revenue for the entire value chain. Distribution of electricity in India is largely operated by states, which continues to suffer high aggregate technical and commercial (AT&C) losses mainly due to theft & pilferage of electricity and inadequate metering in distribution and supply process. Here, mainly in distribution and retail supply of electricity, Energy Metering has a very critical role. It identifies electricity use trends and accurately measures the supply of electricity. It is a great source of gathering meaningful data, analyses and identifies the weak areas of operations. It is helping a lot in reducing errors in billings and thus reducing T&D losses and improving the financial performance of the distribution utilities.

Initially, electro-mechanical meters were common to the market, but due to their inefficiency in providing other useful information to support in detection/protection of theft/pilferage, flexible tariffs, etc., Electronic Energy Meters came into existence. Today's electronic energy meter is very smart and is capable of providing revenue protection features by using smart sensors and storing useful information into the meter memory. These smart meters are also having Time-of-Day / Time-of-Use based tariff support along with communication capabilities so that these can be read locally or remotely by relevant communication devices so that the meter reading data can be analyzed and proper billing can be done by the Utility. Prepaid meter, a kind of smart meter, facilitates the utilities in upfront collection of revenue and thereby assists in reduction of bad debts and cost of billing. It offers better load/demand management and improves energy conservation and revenue collection. It also helps the end-user in budgeting and efficient use of available energy.

Since inception, Indian energy metering industry has come a long way and has performed strongly during this journey. The production capacity of energy meters in India has reached at around 30 million. Today, the manufacturers are providing a large variety of smart metering solutions for the power sector. New technologies are being introduced to meet the need of future power sector.

However, to support the T&D sector and the government initiatives to improve distribution through its various reform programmes/policies, such as Restructured Accelerated Power Development & Reforms Programme (R-APDRP), Rajiv Gandhi Grameen Vidyutikaran Yojana (RGGVY), government stipulation to use electronic energy meters only, etc., and to meet the needs of the growing housing sector, it is imperative that the metering industry sustains a high rate of growth and responds to change effectively.

### GENUS' KEY BUSINESS AREAS - REVIEW, OUTLOOK AND OPPORTUNITY:

Genus business areas are broadly summarized under its following business divisions:

### (A). METERING SOLUTIONS:

### (i) REVIEW AND OUTLOOK:

Genus has a series of smart metering solutions, meeting the needs of growing power transmission and distribution sector in India as well as abroad and is continuously extending its portfolio to address the latest requirements of the sector in a rapidly changing marketplace.

With its unsurpassed technical know-how, decades of experience and in-house R&D, Genus is uniquely positioned amongst others to offer smart, customized, comprehensible, reliable and cost-effective metering solutions to its customers.

The core of metering business comes from government state electricity boards and private utilities. Genus's widespread and unique smart metering solutions target the most critical facet of Power Utilities, i.e. accurate billing and prevention of theft of electricity, and thereby improve their financial position. It makes Genus, a top choice among Power Utilities in India. Genus's clients include almost all the leading utilities like NTPC, Tata Power, CESC, Reliance, Torrent Power, NHPC, Power Grid Corporation, etc. and almost all the State Electricity Boards (SEBs) in India. Additionally Genus has distributors in some of the state capitals and cities to supply meters for open market and C&I (Commercial and Industrial) segment. More than 80 per cent of the clients, Genus has served over the past 18 years, are still with it, showing its unfailing reliability and a testimony of high standards of technological excellence.

With successful installation of millions of meters across the country, Genus already is an established brand in India with its presence since 1995 providing a comprehensive range of modern energy metering hardware with proprietary software to build smart solutions for the smart new world. Its product/service range includes IT enabled-tamperproof-multifunctional-smart metering solutions such as Residential Single Phase & Three Phase Energy Meters, Industrial Meters, ABT Compliant Grid & Sub-Station Meters, Agricultural Meters, Audit Meters, Group Meters (Low Voltage/High Voltage Distribution System), Prepayment Electricity Meters, Distribution Transformer (DT) Meters, Portable Reference Meters, Feeder Monitoring and Management Systems, Smart Street Light Management Systems, Comprehensive Billing and Meter Data Management Software, RF/PLCC/GSM/GPRS Modems using AMR techniques and Electricity Management Server. Genus 'Advanced Metering infrastructure' (AMI) is combination of the electronic meters with two-way communication technology and data system for information, monitor, and control.

Genus has complete forward and backward integration facility to carry out manufacturing of meters in-house. Genus has number of fully automatic meter test benches, which perform meter tests quickly, efficiently and extremely accurately, fulfilling tomorrow's test requirements today. Its automated software keeps information of all the meters tested with their results. It enables Genus to deliver zero defect products to its customer and is instrumental in getting repetitive orders from them. As strategic backward integration measures, Genus has a full-fledged world-class Tool room for making dies and moulds with advanced CAD/CAM software, CNC machines and Injection Moulding machines. A qualified team of product designers having rich experience in die and mould design has enabled Genus to gain mastery over meter casing and associated plastic parts. The backward integration measures have helped Genus to assured quality and timely delivery while making available its products at competitive rates. All these state-of the-art machinery/process adds up to arm Genus with the unique capability to match global quality.

Genus flawlessly weaves in-house capabilities with its state-of-the-art manufacturing facilities, in-house R&D facility, world class tool room and a team of highly talented engineers/technicians through its winning business strategy, encompassing the entire spectrum from engineering, manufacturing to maintenance of its products. Genus continues to focus on delivering newer solutions at a very competitive rate, aiming to be continuing the most preferred choice of the power utilities.



Again this year, Metering Solution Division performed exceptionally well and paved the way for the growth of Company. Genus has been successful in manufacturing and installation of around 39 lacs meters, this year. The division has successfully endeavored to provide single point solutions to cater to a growing demand for both conventional and as well as supercritical IT enabled metering applications mainly on the back of the Company's in-house R&D facility, which is recognized by the Ministry of Science & Technology, Government of India and accredited by National Accreditation Body for Testing Labs 'NABL'.

Considering that aspirations of growing power sector especially T&D sector can be met only if the Indian electrical equipment industry continues to grow at a fast and sustained pace, Genus continues to strengthen and expand its capacity and competitiveness to meet the current and future demands of innovative and economical products range suitable for diverse multifarious applications. Going forward, Genus is set to witness an exponential growth from this division.

### (ii) **OPPORTUNITIES**:

### (a). In Domestic Market:

Now, it is a well known fact that Indian distribution sector is still grappling with high Aggregate Technical & Commercial (AT&C) losses, which is very high in comparison of other parts of the world. The success of entire power sector value chain significantly depends on the financial viability of the power distribution sector. Once the AT&C losses reduce on sustainable basis, entire power sector will be benefited. The main reasons of the AT&C losses include inadequate/low metering in distribution and supply process, theft & pilferages of electricity, non/incorrect billing and poor revenue collection efficiency at distribution level. Identifying the seriousness of this issue, the Indian government has come up with many policy initiatives and reform programmes such as R-APDRP, RGGVY, Electricity Act, 2003, etc, which mandated the deployment of digitized energy meters to reduce AT&C losses of power distribution companies (discoms). Smart metering solution remains a focal point of government's initiatives/reform programmes to improve the financial health of discoms.

Besides, introduction and development of smart grid technology in power sector also opens up a great opportunity for smart metering solutions as the success of smart grid is hugely dependent on the successful handling of three major issues such as security, communication and data handling. Smart meter, a core device in a smart grid, is a most secured wattmeter with bi-directional communication function and data storage capability. Hence for smart grid management, the power utilities need to have smart metering solutions.

Apart from this. Smart Metering solutions offer numerous benefits to power utilities and end-users such as better access and data to manage energy use, more accurate and timely billing, reduced cost of meter reading, reduced collections and connects/disconnects, early detection of meter tampering and theft, reduced billing errors, improved transformer load management, data for improved efficiency, improved data for efficient grid system design, power quality data for the service areas, reduced costs for collecting load research data, improved customer premises safety, improved environmental benefits, allow the customers to track their own energy use, etc.

Genus smart energy metering solutions enable the discoms/power utilities to get accurate and precise measurement of electricity and thereby get correct accounting, billing and audit of electricity as these meters record and store various information/data for analysis and billing purpose. By proper accounting and analysis, the power utilities can identify the problem area in the entire transmission and distribution value chain and reduce the AT&C losses by prompt stoppage of theft and pilferage of electricity. Genus advanced metering technology integrated with IT and communication skills, takes it beyond metering. Its metering solutions also provide many advance features that helps the discom/ power utilities in improving their overall performance by identifying unrecognized/untouched area eligible for improvement. Apart from this, Genus also provides end-to-end solution to discom/power utilities, which take care of all areas covering from conceptualization, installation to results analysis to get optimum results.

Favorable regulatory conditions, initiatives from governments as well as power utilities and growth in housing industry are expected to drive the market over the next few years. Moreover, the high standard of energy efficiency provided by smart metering solutions, resulting in reduction of AT&C losses of discoms is expected to positively impact the industry. With its superior expertise in engineering and execution skills, Genus is well-positioned to cater the demand of the sector and confident of doing consistently well in this segment.

### (b). In Overseas Market:

Smart Grid and Smart meters are now getting more focus with every passing year. Power Utilities worldwide have increasingly started using smart meters to service the residential and commercial customers. Due to numerous unique benefits such as accurate billing, real-time information and two way communication for prompt analysis and reduction of loss, improved operational control, etc., the installed base of smart energy meters is increasing day-by-day globally. As per the forecast, the Global Smart Energy Meter market seems to grow at a CAGR of around 23 percent over the period 2011-2015.

The grid failure in some countries, emphasis on micro grids on the aftermath of earthquake and Tsunami in Japan has only increased the necessity of smart grid implementation which in turn also propels market of smart meters. Smart meter plays a crucial role in the development of smart grid due to its salient characteristics such as connect/disconnect mechanism along with remote two-way communication, real time information flow, real time load flow analysis calculations and estimations, etc. Smart metering, as a result, provides for precise and real-time management of services, demand management, logistics support and customer relations management.

In North America, smart metering solutions are being used extensively to improve its grid reliability and support energy efficiency mission. Here, strict requirements of regulatory jurisdictions to avoid the loss of data and ensure metering accuracy for billing purposes, provide tremendous opportunity for a meter manufacturer, who offers both low-cost metering solutions and high-end smart meter alternatives.

Furthermore, in developing countries, where power theft accounts for a big portion of overall power consumption, the market of smart meters having antitampering features has huge potential to be tapped by promoting world-class products. Here, governments as well as power utilities are paying great attention to deploy smart meters to detect and prevent tampering and thereby improve control and revenue collection along with customer satisfaction.

For meter manufacturers looking for overseas market, the above presents significant opportunities.

Smart metering has also made inroads in sub-Saharan countries - South Africa, Mauritius, Rwanda, Kenya, Eguatorial Guinea and Mozambigue. South Africa spends about \$93 billion a year on power sector reform, about 50% of this in transmission and distribution. In this region, market for electricity meters is growing rapidly as power utilities opt to use prepayment and smart meters.

In Latin American countries, utility companies are deploying smart meters to curtail theft of electricity and manage overall energy consumption patterns and cope with peak-demand challenges. In Europe, market of smart maters is growing to support its carbon reduction strategies.

Genus has developed Smart meters as per the draft specifications being proposed in India. These meters have most of the features required internationally. To begin with Genus is trying to modify these meters to suit some selective Asian and African countries smart meter specifications and get these approved there through pilots. Successful completion of pilots would open up a huge opportunity for smart meters not only in those countries but would project Genus as a strong contender in other countries too.

SABS (South Africa Bureau of Standards) re-audited Genus product capability for prepayment meters and approved its continuation for the third year in succession. Having done projects on prepayment metering in two more African countries, very soon Genus will emerge as a player of repute for this product. The best part is that Genus has a capability to provide vending solutions along with prepaid meters as had been done in one of the African countries. In Africa, prepaid metering is going to stay having tested enormous success wherever it had been installed and Genus stands a good chance of grabbing part of this opportunity.

Genus is also entering into strategic alliances with local meter manufacturers or set-ups in some of the ASEAN, MIDDLE EAST and AFRICAN countries which would give Genus an access to ready market there by virtue of the presence of local partner.

Having supplied substantial single and three phase meters to Bangladesh, Genus is now poised for increased business in this country. This experience would obviously come handy to Genus to increase its presence in other SARRC countries.

(B). ENGINEERING, CONSTRUCTIONS AND CONTRACTS ('ECC') IN POWER SECTOR:

### (i) REVIEW AND OUTLOOK:

Fueled by decades of rich experience of serving discoms. Genus brings to power T&D sector reliable, cost-effective and environment friendly turnkey solutions through its fully dedicated division to Engineering, Constructions and Contracts ('ECC') projects. Even though there are many inherent challenges in this field, Genus has been able to complete successfully many ECC projects on turnkey basis across the country. With significant EPC experience and proven expertise in reducing T&D losses, Genus is now one of the most trusted names in this field.

As India's power sector desperately needs technologically advanced T&D infrastructures in the current rapidly changing socio-economic scenario, Genus is constantly strengthening its footholds in this field by offering highly integrated advanced infrastructures to meet the growing demand of the sector. Genus ECC division has responded to the sector needs and is offering superior quality equipments to reduce transmission losses and improve security. It undertakes microlevel planning for project execution. Its focus is on providing the most economical turnkey solutions, through its in-house R&D, a qualified pool of suppliers to minimise the procurement lead-time and a team of local experienced engineers, supervisory personnel, field staff and experienced subcontractors.

Genus ECC division executes turnkey projects of rural/urban electrification under the government's scheme such as RGGVY, R-APDRP, etc., which covers design, survey, supply, erection, testing, installation and commissioning of transmission lines and/or substations and/or towers. It also undertakes the project of capacity augmentation, renovation and modernization of existing transmission lines and/or substations with its reliable, secured and integrated solutions/equipments, aimed at improving the overall performance and reliability of power T&D system. It also undertakes turnkey projects of providing electricity connections to residential, commercial and agriculture consumers. It also handles the accounting and auditing of power distribution/consumption at all levels and monitors power distribution billing using AMR/AMI technology. It also offers daily operation management services and maintenance services for the entire T&D network. It also undertakes high voltage and low voltage distribution systems projects in India.

During 2012-13, the Company has successfully completed several transmission lines and/or substations and/or rural electrification projects. These include 33/11kV substations with associated transmission lines for NHPC in Champaran (Bihar), 33/11kV & 11/0.4 kV substations renovation & modernization on turnkey basis under APDRP for UPPCL in Uttar Pradesh and rural electricity infrastructure & household electrification under RGGVY scheme for JVVNL in Rajasthan.

Currently, Genus is engaged in various transmission line and/or substation and/or rural electrification projects. These include 132/33 kV GSS & 132 kV three phase D/C transmission lines for JSEB, Ranchi (Jharkhand), 33/11 kV substation, sub transmission & distribution system under Rural Electricity Distribution Backbone-REDB-I scheme for WBSEDCL, REDB (West Bengal) and rural electricity infrastructure & household electrification under RGGVY-II for WBSEDCL, Malda (West Bengal).

During the year under review, Genus continued to focus on selective participation in projects that can contribute to profitable growth of the Company. Recently, the Company has received projects for system improvement, strengthening and augmentation of distribution system for bringing down AC&T losses and improved quality of supply under R-APDRP for UPCL, Dehradun (Uttarakhand), supply of towers & complete erection, testing & commissioning of Gwalior-II. (220kV) - Hastinapur 132kV DCSS transmission line for MPPTCL, Jabalpur (M.P.) and construction of 220 kV DCSS Transmission Lines for KPTCL, Bangalore (Karnataka).

Going forward, Genus has delineated an ambitious plan to take a big leap in this field in line with the growth of power sector with a focus on delivering its technological excellence for reducing T&D losses and improving overall performance of the sector.



### (ii) OPPORTUNITIES:

As population and economic growth drive energy demand higher, the country needs a rapid growth in advanced Transmission & Distribution (T&D) network/infrastructures to cater to this higher demand of energy. Furthermore, to achieve the desired performance of power sector, it is imperative to curtail the T&D losses, which are still among the highest in the world and has become the biggest challenges for sustainability of power utilities. Both, technical and non-technical reasons contribute to such T&D losses, which includes power theft, unauthorized connections, inefficient use of electricity, inadequate billing, low metering efficiency, outdated/faulty transmission lines and substations, etc. The poor financial health of the SEBs owing to high aggregate technical and commercial losses (AT&C) restricts them with existing faulty T&D infrastructure and outdated technology, resulting in increased T&D losses.

It has been realized that without adequate investment in the advanced T&D infrastructure and strengthening the existing systems, power utilities cannot overcome T&D losses. Considering this, many efforts from the Central and State governments are being made through its ongoing power sector reform programmes and legislative policies. These include Rajiv Gandhi Grameen Vidyutikaran Yojna (RGGVY), Restructured Accelerated Power Development and Reforms Program (R-APDRP), Electricity Act 2003, higher budgetary supports, stimulus packages, etc. The Government has also stepped up T&D spending in its five year plan.

Under the Electricity Act 2003, the Central Government has prepared the 'National Electricity Policy', which aims supply of reliable and high quality electricity at reasonable rates to all, increase per capita availability & consumption of electricity and taking measures conducive for development of electricity industry.

RGGVY aims at electrifying all villages and habitations, providing access to electricity to all rural households and providing electricity connection to Below Poverty Line (BPL) families, free of charge. Under RGGVY, electricity distribution infrastructure is envisaged to establish Rural Electricity Distribution Backbone (REDB) with at least a 33/11KV sub-station in a block, Village Electrification Infrastructure (VEI) with at least a Distribution Transformer in a village or hamlet, and standalone grids with generation where grid supply is not feasible. The whole object of programme is to bring socioeconomic development in rural areas by creation of Rural Electricity Infrastructure and Household Electrification.

R-APDRP has been launched by the government, as a part of Reforms in the Power Sector, to improve the financial viability of the discoms/SEBs and reduce AT&C losses by establishment of reliable and automated systems. It focuses on meter reading, billing & collection, energy accounting & auditing with the use of Information Technology. It also provides for renovation, modernization and strengthening of Substations, Transformers/Transformer Centers, re-conductoring of Transmission/Distribution lines, HVDS, replacement of electromagnetic energy meters with tamper proof electronics meters, GIS Mapping, Metering of Distribution Transformers and Feeders, and Automatic Data Logging for all Distribution Transformers and Feeders, etc.

Knowing the fact that electrical energy cannot be stored, the Ministry of Power envisages building an integrated national power transmission grid in the country in a phased manner with an inter-regional power transfer capacity. This will enable the transfer/share of excess electricity from one part of the country to another to meet the growing power demand from various regions. Advance high voltage transmission line and substations play a crucial role in establishment of the smart transmission grid.

Besides, Asian Development Bank (ADB) helps the sector by way of funding, in strengthening the transmission and distribution system, setting up of automated revenue and information management and provision of three phase meters etc., targeting reduction in T&D losses and improvement in overall performance of this sector in India.

Recently, as a measure to a structural long-term improvement in the financial health of SEBs, the Cabinet Committee of Economic Affairs (CCEA), Government of India, has approved a debt restructuring scheme, which proposes a takeover of 50% of the short-term debt mobilized by discoms for funding cash deficits by the State Government in a time bound manner and a conversion of the balance into long-term loans with a suitable moratorium period. Furthermore, the deadline for the Scheme has been extended from March 31, 2013 to July 31, 2013. The Ministry of Power has also finalised the guidelines for a transitional finance mechanism to support the restructuring efforts of state governments. This move can support a lot the financial non-viable SEBs and push them to growth trajectory.

Nowadays, Utilities are moving towards smart grid technology. They are deploying only smart meters, conforming to high efficiency and reduction of T&D losses and thereby ensuring improved financial performance. Utilities are looking keener to upgrade and strengthen its existing infrastructure including low voltage transmission lines and substations. The use of high-end equipments and superior technology are also increasing. Genus has such metering technologies.

Thus, the sector is offering great opportunities for niche and experienced players having technological excellence. Genus, with its technological excellence and a pool of trained/experienced personnel, is set to be one of the largest beneficiaries of growth opportunities available in the sector.

### (C). POWER BACKUP SOLUTIONS:

### (i) REVIEW AND OUTLOOK:

Genus offers one of the most comprehensive range of smart, compact, simpler and safe power backup solutions to cater to a growing demand of energy efficient solution for bridging the electricity demand supply gap. Its highly integrated offering comprises a variety of power backup solution packages for virtually all types of consumers according to their needs. With its comprehensive and unique portfolio, Genus has established itself as one of the leading providers of integrated power backup solutions in India as well as abroad to bring dependable power. Backed by devoted in-house R&D facility for power backup solutions and a team of engineers, Genus ensures that more secured, energy-efficient and smart solutions are provided to its customers, which work efficiently to the entire customer satisfaction.

Genus comprehensive range of Inverter, Home UPS, Online UPS, Solar Hybrid Inverter, Solar Hybrid UPS (from 600VA to 60 KVA) and Batteries (from 135 Ah@C20 to 200 Ah@C20) with cutting-edge technology, meets international standards of excellence and delivers efficient and reliable solutions, whatever be the application. Genus proven range of solutions is backed by assured life-cycle support with 24X7 customer care centre, which increases the confidence of customers.

Enriched with the energy-saving Sine Wave technology and ASIC (Auto Sense Intelligent Control) technology, Genus solutions answer to high aesthetics needs of smarter and demanding customers. These technologies significantly improve performance and life of batteries as well as the products.

Genus leverages its expertise and proprietary technologies to high capacity power backup solutions and provides a much superior alternative to Gensets, which allow air conditioners and other high load capacity appliances continue to function safely during power cuts.

Taking the advantage of vast experience and expertise in providing electronics and power backup solutions, Genus has also developed smart solar solutions for the residential, commercial and industrial consumers. Genus Solar Hybrid Inverter and Solar Hybrid UPS are integral to its solar solutions business strategy. With a team of highly talented engineers working at R&D lab, Genus is continuously working on invention and development of the solutions for tomorrow.

Our geographical reach, deep understanding of potential market segments and skill to cater to innovative demands of customers across the world, contributed significantly to Genus becoming the leading choice of discerning customers, worldwide.

Knowing the significance of branding and advertisement in consumable segment, Genus has taken a progressive step and made iconic Bollywood actor Shahrukh Khan as its brand ambassador, as a part of its marketing strategy. The Company is using aggressively TV commercials in addition to other conventional means of advertisement to reach to customer in a more effective manner. Genus believes that it is one of the most trusted ways to communicate the real information about the business and product to the market. The Company has also unveiled its new logo to bring freshness in its corporate identity. The Company is confident that these steps will drive sales by attracting new customers, improve product reliability, enhance its brand value and give a strategic position in the market, and eventually lead to increased profit.

### (ii) OPPORTUNITIES:

### (a) Domestic:

In today's rapidly changing lifestyle, power has undoubtedly become an essential requirement for all facets of everyday life. In the current scenario of globalization, the socio-economic development of the people is hugely dependent on the constant availability of reliable and quality power at competitive rates. It is very crucial to sustain growth of all the segments of the economy of a country. However, the country is witnessing severe power crisis. Many parts of the country suffer from frequent power cuts due to huge gap between demand and supply of electricity across the country. The peak demand supply deficit is also widening. Furthermore, the rural/interior areas are facing more severe power shortage, where electricity reaches for few hours only in a day.

However, the rising power deficit in the country has proved to be boon to the power backup solution industry apart from the other contribution factors to the growth of this industry. The other major contributory factors include robust economic growth, ever increasing population, rise in household income and boom in housing sector. Besides this, the growing use of e-commerce, increasing data centres and data servers and critical industrial applications have all augmented the requirement of niche power backup solutions ensuring nonstop supply of high quality power.

With the introduction of solar solutions, the sector promises healthy growth in the coming years. Solar hybrid inverters and UPS system are gaining ground as the focus is moving more and more towards non-polluting and energy efficient solutions for harnessing renewable energy sources in the scenario of constant decline in availability of non-conventional or non-renewable sources of energy. Also, the climatic condition in India provides tremendous potential of solar power as large scale radiation available due to tropical conditions in the country. The government of India is placing huge emphasis to the renewable energy programme towards gradual commercialization through its ongoing programmes, higher budgetary allocation and legislative policies such as Jawaharlal Nehru National Solar Mission (JNNSM), reduction in tax rate for industry, extending tax holiday, exemption from central sales tax and customs duty concessions on soft loans for the import of material, components, and equipment used in renewable energy projects, National Solar Mission (NSM), which aims to deploy 20 GW of solar energy by 2020, etc. Further, The Indian government allows 100 percent foreign direct investment (FDI) in the renewable energy sector.

With these attractive characteristics and potential parameters stated above and taking the ever-growing need of uninterrupted supply of quality power from almost all the sectors of economy and society, the Indian power backup solution market is expected to grow at a rate of 15-20 percent in coming years.

### (b) Overseas:

In European countries, government emphasis on reducing carbon emissions, incentive mechanisms for energy independence and ecological consciousness offer huge opportunities for inverter market especially for renewable energy systems ensuring eco-friendly solutions. Moreover, high electricity prices in Europe also fuel the inverter market growth.

Power crisis and economic reforms in emerging market especially in the regions of Africa, Middle East, SAARC countries and North America also provide substantial opportunities of power backup solutions ensuring clean, green and affordable electricity.

### **RISK AND CONCERNS**

Every business has some inherent risk and concerns. Genus like any other business enterprises has some risks and concern areas related to its activities and operations like technology obsolescence risk, delays in execution of turnkey ECC projects, competition risk, liquidity risk due to delays in recovery of dues, risk of legislative/economical changes, inflationary risk in price and availability risk of raw material, etc. that could increase the cost of doing business.



We understand that in order to ensure consistent business growth, it is indispensable that risks be effectively identified, analyzed and then mitigated by means of appropriate control measures. The Company follows a proactive risk management process, which aims to anticipate potential risks in time and prompt implementation of controls to mitigate the potential negative impact of various risks. The Company has put in place proven mechanisms and techniques to eliminate or atleast minimize the potential negative impact of the aforesaid concerns and various other risks and uncertainties relating to the business and its operations.

The internal audit department continually audits all the key areas of operations so that weak areas of operations can be identified and appropriate actions could be taken early to improve the overall efficiency by making informed decisions. The management also periodically reviews the efficacy of all the existing policies and strategies followed by the Company. Regular training programs and workshops were conducted for recording, monitoring, and controlling internal risks and mitigating them through conversant and objective strategies and plans.

### INTERNAL CONTROL SYSTEMS AND THEIR ADEQUACY

The Company has an effective, transparent and proficient internal control mechanism that ensures reliability of processes and methods in achieving precision of financial statistics, maintaining proper accounting records, assurance on operational efficiencies and protection of assets. The Company's internal control systems are commensurate with the nature, size and complexity of its business. The Company has employed experienced and qualified personnel in finance department who play vital role in developing and monitoring the internal control environment and compliances with statutory requirements. The internal control systems have been designed in such a manner where various risks faced by the Company are identified and assessed across all levels and departments and suitable control activities are designed to address and mitigate the significant risks.

The Company has implemented enterprise wide SAP platform which ensures smooth running of day-to-day operations, regulatory standards, and mitigates risk of Company's internal environment by providing an inclusive data with detailed analysis capability that helps in better decisions. The system has processes/programmes designed to take care of various control and audit requirements.

The Company also takes the services of renowned firms of Chartered Accountants to carry out an independent review of the effectiveness of the existing business processes on regular intervals. Their observations are reviewed by the management to appropriately implement them for strengthening and improving the control system.

The Company has also developed a mechanism where every concerned functional head is periodically required to evaluate the efficacy and adequacy of the existing control system. All their significant remarks, suggestions and corrective actions are reviewed by the Audit Committee. The Audit Committee of the Company consist of independent qualified directors who regularly review the financial statements, report of compliance with accounting standards, adequacy of internal audit function and control systems, listing agreement and other applicable laws, etc. and monitors implementation of audit recommendations.

The Company also has an independent internal audit department which oversees and scrutinizes the internal control policies and procedures of the Company and ensures compliance with statutory requirements. The internal audit department reports to the Audit Committee of the Board of Directors, which recommends control measure from time to time. The Audit Committee also met the Statutory Auditors of the Company to ascertain their observations and suggestions on the compliance to accounting policies, financial statements, financial reporting system and the capability and efficacy of the internal control systems of the Company. The Company has an audit committee, the details of audit committee have been provided in the corporate governance report.

### CORPORATE SOCIAL RESPONSIBILITY

The Company since its inception follows the motto of "SERVING SOCIETY THROUGH INDUSTRY" and therefore actively contributes to the social and economic development of the communities in which it operates. We firmly believe that being a part of the society and as a responsible corporate citizen, it is our duty to share our successes/profits not only with our members but also with the society around us.

The Company aligns its corporate strategy with social responsibility that enables it to achieve its predetermined goals and societal value creation in a mutually reinforcing manner. A sense of responsibility towards society and environment is demonstrated through our business practices and day to day operations. During the year under review, the Company continued to pay its heartiest attention for many worthy causes like plantation, free technological & commercial education in rural areas, financial assistance to healthcare missions, free technical & financial assistance in organic farming, construction of dhalas rooms in gaushala for gau sewa, etc and gradually increasing the scope to cover various other activities related to social development. Genus is firm in its attitude of giving helping hand with happy heart and good feeling.

### **REVIEW OF FINANCIAL PERFORMANCE**

The financial performance of the Company has been given separately in the Directors' Report.

### **HUMAN RESOURCES**

Genus believes that the employees are the most valuable and treasured assets of an organisation. The Company believes that it is the people who play a vital role in the constant growth of the Company. The Company focuses on increasing its business efficiency by attracting the right talent and also by grooming its existing employees. Genus has a fully devoted HR team which exclusively focuses on hiring top talent available in the industry. The Company also concentrates to enhance the individual competencies like skills, knowledge and attitude of the employees by conducting regular training programmes and workshops. The Company provides an energizing performance management culture that motivates the employees for better performance. The Company continues to have an excellent record of industrial relations, which remained harmonious during the financial year under review. The Company endeavors to strengthen its goal setting process by aligning the individual performance with the Company's goal. The Company has followed the Performance Management System (PMS) to review the performance of the employees with the aim to bring transparency and equality in performance evaluation and to formulate appraisal policies with more effective performance related criteria.

Genus conducts various workshops and training programs on team building, communication skills, time management, building emotional intelligence, manpower management, transactional analysis, to nurture the employees' personality and develop their competencies and leadership skills. Special training programmes like product development, system analysis, kaizen, etc. are also conducted for senior personnel.

The Company always gives utmost importance to the employees' welfare. The Company has taken health insurance policies for its employees and their families and also frequently organizes medical check-up to increase awareness on health issues among employees. The Company has also organised several programs like republic day celebration, sports week, annual day celebration, quiz competition, slogan competition etc., during the year under review.

At present, the total employees' strength of the Company is around 1200.

### CAUTIONARY STATEMENT

Certain expectations and projections regarding the future performance of the Company referenced in the annual report may be constituted as 'forward looking statements' within the meaning of applicable laws and regulations. Although we believe that our expectations and projections are based on reasonable assumptions, any forward-looking statements are not guarantees of future performance. All the forward-looking statements are intrinsically predictive, speculative and involve risks, uncertainties and other factors that may cause actual outcome, performance, achievements or financial position to be materially different from any future outcome, performance, achievements or financial position articulated or implied by these forward-looking statements. Every possible caution is undertaken to identify the risks and uncertainties that can affect the Company's performance elsewhere in this report, and investors are urged to thoroughly and carefully consider these risks and uncertainties while evaluating the Company's performance.



\*\*\*\*



## CORPORATE GOVERNANCE REPORT

(Annexure to the Directors' Report)

### 1. COMPANY'S PHILOSOPHY ON CORPORATE GOVERNANCE

Genus philosophy on Corporate Governance is inherited by honesty, transparency, equity and accountability. The Company is committed to follow ethical demeanor and transparency in the conduct of its operations. Genus believes that trust and transparency is the essence of every relationship and therefore always endeavors to maintain the trust and transparency in all its relationships. Over the years, Company has strengthened its policies and practices to achieve highest level of Corporate Governance. The Company always endeavors to demonstrate good Corporate Governance practices by complying all the statutory requirements and voluntarily adhering non-mandatory requirements.

The Company has complied with the requirements stipulated under Clause 49 of the Listing Agreements entered into with the Stock Exchanges with regard to corporate governance.

### BOARD OF DIRECTORS ("The Board") 2.

The Board is the highest governing authority within the management of the Company and the Company operates under their directions and guidance. The members of the board are elected or appointed by the members of the Company at the General Meetings. The Board is responsible for providing guidance and supervision regarding the strategy, operations and management of the Company. The Board possesses requisite skills, experience and expertise required to discharge their responsibilities of managing the affairs which are in the best interest of the company.

### Composition: (i)

As on March 31, 2013, the Company has ten directors. The Board of the Company has an optimal combination of executive and nonexecutive directors, which consists of four executive and six non-executive independent directors. The Chairman of the Company, Mr. Ishwar Chand Agarwal, is an executive director and the number of independent directors on the board is more than 50% of the total board strength. The Directors of the Company are having vast and varied experience and expertise in the field of manufacturing, marketing, sales, financial and business administration.

The names and categories of the Directors, their attendance at the Board Meetings held during the year under review and at the last Annual General Meeting, the numbers of Directorships and Committees positions held by them in other public limited companies during the year under review are given below:

Name of the Director	Nature of Director -ship	Promoter (P) / Non Promoter (NP)	Attendance at last AGM	No. of Board Meetings attended	No. of Directorships of other Indian Companies#	No. of oth Board Co	ner mmittee##
						Member	Chairman
Mr. Ishwar Chand Agarwal	Chairman	Р	Yes	7	7	NIL	NIL
Mr. Kailash Chandra Agarwal	JMD*	Р	Yes	6	9	1	NIL
Mr. Rajendra Kumar Agarwal	ED & CEO**	Р	No	7	NIL	NIL	NIL
Mr. Jitendra Kumar Agarwal	ED	Р	No	6	2	NIL	NIL
Mr. Bhairon Singh Solanki	NEID	NP	No	7	2	2	NIL
Mr. Indraj Mal Bhutoria	NEID	NP	No	6	1	NIL	NIL
Mr. Rameshwar Pareek	NEID	NP	Yes	6	8	1	4
Mr. Dharam Chand Agarwal	NEID	NP	No	7	1	1	1
Mr. Udit Agarwal	NEID	NP	No	7	1	1	NIL
Mr. Naveen Gupta	NEID	NP	No	6	4	NIL	NIL

### Note

- have been considered.
- JMD Joint Managing Director
- ED Executive Director
- CEO Chief Executive Officer
- NENID Non-Executive, Non Independent Director
- NEID Non-Executive, Independent Director
- Director & Non Executive Vice Chairman of the Company w.e.f. May 29, 2013.
- May 29, 2013

As stipulated in Clause 49 of the Listing Agreement, none of the Directors on the Board are members of more than ten Committees or Chairman of more than five Committees across all the companies in which they are directors.

No Director is related to any other Director on the Board in terms of the definition of 'relative' given under the Companies Act, 1956, except Mr. Ishwar Chand Agarwal, Mr. Kailash Chandra Agarwal, Mr. Rajendra Kumar Agarwal and Mr. Jitendra Kumar Agarwal, who are related to each other.

### (ii) Board Meeting and Procedure:

During the financial year ended March 31, 2013, seven meetings of the Board were held and the maximum interval between two meetings did not exceed four months. The dates on which the said Board meetings were held, are as follows:

April 21, 2012	May 14, 2012	July 14, 2012	Aug 14, 2012
Nov 08, 2012	Nov 27, 2012	Feb 14, 2013	-

Besides the items of business and all material items having a significant bearing on the operations of the company, all other items, which need to be considered at a Meeting of the Board, were also placed before the Board for its consideration and/or approval. The Company Secretary in consultation with the Chairman, JMD and CEO prepared the agenda and the explanatory notes of the meeting. The agenda and notes on agenda were circulated in advance to all the Directors. All relevant information and possible documents were attached to the agenda but where impracticable to attach, were tabled before the meeting. However, every Director was free to suggest any item to include in the agenda for consideration in the Board Meeting. The Directors on the Board have unrestricted and complete access to all information of the Company. Proper notices were given for all the Board meetings held during the financial year under review. Most of the Board meetings were held at the corporate office of the Company. The facility of video-conferencing or teleconferencing is given to directors to participate in meetings for whom it may not be possible to be physically present at the meetings. The Company Secretary recorded the minutes of the proceedings of all the Board meetings and Committee meetings and the same were entered in the Minutes Book within the stipulated time and manner as prescribed under the Companies Act, 1956 and its rules and regulations there under.

### (iii) Code of Conduct for Directors and Senior Management Personnel (Pursuant to Clause 49(I)(D) of the Listing Agreement):

The Company has a well-defined and comprehensive 'Code of Conduct' for all Board members and senior management personnel of the Company, in pursuance to Clause 49 of the Listing Agreement. The code of conduct has also been posted on the website of the Company. All Board members and senior management personnel of the Company have affirmed compliance with the code of conduct of the Company on annual basis. As stipulated under Clause 49(1)(D)(ii) of Listing Agreement, a declaration signed by the Managing Director & CEO is enclosed at the end of this Report.

### (iv) Code of Conduct for Prevention of Insider Trading:

The Company has formulated a Code of Conduct for prevention of insider trading in pursuance to SEBI (Prohibition of Insider Trading) Regulation, 1992. The Code is applicable to all the directors, promoters and other designated employees of the Company, who deal in the



# The Directorships held by Directors as mentioned above, do not include Alternate Directorships and Directorships in foreign companies, companies registered under Section 25 of the Companies Act, 1956 and private limited companies.

## In accordance with Clause 49 of the Listing Agreement, Memberships/Chairmanships of only Audit Committees and Shareholders'/Investors' Grievance Committees in all public limited companies (excluding Genus Power Infrastructures Limited)

Mr. Kailash Chandra Agarwal has resigned from the post of Joint Managing Director and he has been appointed as Non Executive

Mr. Rajendra Kumar Agarwal has been appointed as Managing Director & Chief Executive Officer (MD & CEO) of the Company w.e.f.

securities of the Company on the basis of any unpublished price sensitive information, available to them by virtue of their position or work in the Company. The Code has guidelines in respect of procedures to be followed and disclosures to be made while dealing with shares of the Company. The trading window remains closed at the time of declaration of results, dividend and all other material events. The Company takes yearly/periodically relevant disclosures under the said regulation from the directors/promoters/officers/designated employees. The Company Secretary has been appointed as Compliance Officer.

### 3. COMMITTEES OF THE BOARD

To deal with urgent or special issues/matters and manage the work of the Board, the Board has constituted various committees. It allows the board to concentrate on broader and strategic 'big picture' issues and directions and also strengthen the board's governance role. The Committees have adequate delegation of powers to discharge respective functions as well as to meet the requirements of the business of the Company. The execution of the responsibilities by the Committees is supervised by the Board who is also responsible for their action. The minutes of the meetings of all the Committees are placed before the Board for review. At present, the Board has six committees, as follows:

(A). Audit Committee	(B). Investors' Grievances Committee	(C). Compensation Committee
(D). Sales Committee	(E). Finance Committee	(F). Restructuring Committee

The details of the Committees constituted by the Board are given below:

### (A) Audit Committee:

The Audit Committee is entrusted with the responsibility to oversee the quality and integrity of auditing and accounting practices. legal and statutory compliances and the overall financial health of the Company. The Audit Committee of the Company comprises of three non-executive independent directors. The Committee is headed by Mr. Rameshwar Pareek. All the members of the Committee are financially literate with the requisite expertise and experience. The Chairman of the Audit Committee attended the previous Annual General Meeting of the Company to answer shareholders' queries.

The details of composition of the Audit Committee and attendance of its members at their meetings held during the year under review are as follows:

Name of the Member	Status	Status Position		No. of Meetings	
			Held	Attended	
Mr. Rameshwar Pareek	Chairman	Independent Non-Executive	5	5	
Mr. Bhairon Singh Solanki	Member	Independent Non-Executive	5	5	
Mr. Dharam Chand Agarwal	Member	Independent Non-Executive	5	5	

The Company Secretary of the Company acts as a Secretary to the Committee. The Statutory Auditors, Cost Auditors, Internal Auditors, Director responsible for the Accounts & Finance function and Officer heading Accounts & Finance department of the Company are permanent invitees to the meetings of the Audit Committee.

During the FY 2012-13, five meetings of the Audit Committee were held on the following dates:

May 14,	2012	August 14, 2012	Nov 08, 2012	Nov 27, 2012	Feb 14, 2013
---------	------	-----------------	--------------	--------------	--------------

The requisite quorum was present for all the meetings. The maximum time gap between any two meetings was not more than four calendar months.

The powers of the Audit Committee are as under:

- To investigate any activity within its terms of reference.
- To seek information from any employee.
- To obtain outside legal or other professional advice.
- To secure attendance of outsiders with relevant expertise, if it considers necessary

The role and responsibilities of the Audit Committee are in accordance with the guidelines set out in the Listing Agreement with the Stock Exchanges and the provisions of section 292A of the Companies Act, 1956 and that inter alia include the following:

- Oversight of the Company's financial reporting process and the disclosure of its financial information to ensure that the financial statement is correct, sufficient and credible:
- statutory auditor and the fixation of audit fees;
- Approval of payment to statutory auditors for any other services rendered by the statutory auditors;
- Reviewing, with the management, the annual financial statements before submission to the board for approval, with . particular reference to:
  - a) Matters required to be included in the Directors' Responsibility Statement to be included in the Board's report in terms of clause (2AA) of section 217 of the Companies Act, 1956;
  - b) Changes, if any, in accounting policies and practices and reasons for the same ;
  - c) Major accounting entries involving estimates based on the exercise of judgment by management;
  - Significant adjustments made in the financial statements arising out of audit findings; d)

  - f) Disclosure of any related party transactions;
  - q) Qualifications in the draft audit report;
- Reviewing, with the management, the quarterly financial statements before submission to the board for approval; •
- Reviewing with management the annual financial statements of the subsidiary companies;
- The minutes of the Board meetings of the unlisted subsidiary company
- Reviewing, with the management, the statement of uses / application of funds raised through an issue (public issue, rights issue, preferential issue, etc.), the statement of funds utilized for purposes other than those stated in the offer document/prospectus/notice and the report submitted by the monitoring agency monitoring the utilisation of proceeds of a public or rights issue, and making appropriate recommendations to the Board to take up steps in this matter;
- Reviewing, with the management, performance of statutory and internal auditors, and adequacy of the internal control systems:
- Reviewing the adequacy of internal audit function, if any, including the structure of the internal audit department, staffing and seniority of the official heading the department, reporting structure coverage and frequency of internal audit;
- Discussion with internal auditors for any significant findings and follow up there on; •
- Reviewing the findings of any internal investigations by the internal auditors into matters where there is suspected fraud or irregularity or a failure of internal control systems of a material nature and reporting the matter to the board;
- Discussion with statutory auditors before the audit commences, about the nature and scope of audit as well as post-audit discussion to ascertain any area of concern:
- To look into the reasons for substantial defaults in the payment to the depositors, debenture holders, shareholders (in case of non-payment of declared dividends) and creditors;
- To review the functioning of the Whistle Blower mechanism;
- Approval of appointment of CFO (i.e., the whole-time Finance Director or any other person heading the finance function or discharging that function) after assessing the qualifications, experience & background, etc. of the candidate;
- Review of the following information:

  - b) Statement of significant related party transactions (as defined by the audit committee), submitted by management:
  - c) Management letters / letters of internal control weaknesses issued by the statutory auditors;
- d) Internal audit reports relating to internal control weaknesses; and
  - the Audit Committee.
  - Carrying out any other function as assigned by the Board of Directors.

### (B) Investors' Grievances Committee:

The Investors' Grievances Committee is entrusted with the responsibility of redressal of all the shareholders'/ investors' complaints related to transfer of shares, non-receipt of annual reports, non-receipt of declared dividend, dematerialisation or rematerialisation of



Recommending to the Board, the appointment, re-appointment and, if required, the replacement or removal of the

- e) Compliance with listing and other legal requirements relating to financial statements;

- a) Management discussion and analysis of financial condition and results of operations;
- e) The appointment, removal and terms of remuneration of the Chief internal auditor shall be subject to review by

shares, etc. The Committee also oversees the performance of the Registrars & Transfer Agents of the Company and suggests measures for betterment in the quality of investor services. The Investors' Grievances Committee of the Company comprises of three non-executive independent directors. The Committee is headed by Mr. Dharam Chand Agarwal.

The details of composition of the Investors' Grievance Committee and attendance of its members at their meetings held during the year under review are as follows:

Name of the Member	Status Position		No. of Meetings	
			Held	Attended
Mr. Dharam Chand Agarwal	Chairman	Independent Non-Executive	7	7
Mr. Rameshwar Pareek	Member	Independent Non-Executive	7	7
Mr. Bhairon Singh Solanki	Member	Independent Non-Executive	7	7

The Investors' Grievance Committee meets as and when necessity arises. During the FY 2012-13, seven meetings of the Investors' Grievance Committee were held on the following dates:

June 21, 2012	Oct 31, 2012	Dec 04, 2012	Dec 17, 2012	Jan 11, 2013
Feb 05, 2013	March 29, 2013			

Any two members present form the quorum of the meeting. The Company Secretary of the Company is the Compliance Officer and also acts as Secretary of the Committee.

During the year under review, the Company received 5 (five) complaints from shareholders and all were resolved timely and satisfactorily. There was no pending complaint as on March 31, 2013.

The terms of reference of the Committee are as under:

- To oversee and review all matters related with transfer, transmission, transposition, dematerialisation, rematerialisation and . mutation of securities.
- To approve issue of share certificates including duplicate, splitted/sub-divided or consolidated certificates. .
- To oversee and review redressal of shareholders' grievances related to transfer, transmission, transposition, dematerialisation, • rematerialisation, mutation of securities and issue of share certificates including duplicate, splitted/sub-divided or consolidated certificates
- To look into redressal of shareholders' grievances relating to non-receipt of declared dividends, non-receipt of Annual Report, • etc.
- To oversee the performance of the Registrar and Share Transfer Agent of the Company. •

### (C) Compensation Committee:

The Compensation Committee of the Company comprises of three non-executive independent directors. The Committee is headed by Mr. Dharam Chand Agarwal. The Compensation Committee have adequate resources and authority needed to discharge its duties and responsibilities, including the authority to retain outside counsel or other experts or agencies, as it deems appropriate.

The details of composition of the Compensation Committee and attendance of its members at their meetings held during the year under review are as follows:

Name of the Member	Status Position		No. of Meetings	
			Held	Attended
Mr. Dharam Chand Agarwal	Chairman	Independent Non-Executive	4	4
Mr. Rameshwar Pareek	Member	Independent Non-Executive	4	4
Mr. Bhairon Singh Solanki	Member	Independent Non-Executive	4	4

The Compensation Committee meets as and when necessity arises or as required for the purpose of formulating, approving, implementing, supervising and administering the employee stock option schemes of the Company. During the FY 2012-13, four meetings of the Compensation Committee were held on the following dates:

	April 07, 2012	Nov 26, 2012	Jan 30, 2013	Feb 15, 2013
--	----------------	--------------	--------------	--------------

The Company Secretary of the Company acts as a Secretary to the Committee.

The terms of reference of Compensation Committee shall include;

- ceiling approved by the shareholders;
- •
- carrying out any other function as assigned by the Board. •

The details of remuneration paid to Whole-time Directors during the financial year 2012-13 are as follows:

Name of the Director	Salary (Rs.)	Allowances & Perquisites (Rs.)	Total (Rs.)
Mr. Ishwar Chand Agarwal	21600000.00	2592000.00	24192000.00
Mr. Rajendra Kumar Agarwal	13200000.00	1584000.00	14784000.00
Mr. Jitendra Kumar Agarwal	13200000.00	1584000.00	14784000.00

The managerial personnel have not been paid any bonus and fees. Further, no employee stock option has been offered to any of them by the Company.

The detail of Sitting Fees paid to the Non-executive directors of the Company during the period from April 01, 2012 to March 31, 2013 is as follows:

Name of the Director	Amount (Rs.)
Mr. Rameshwar Pareek	14,000/-
Mr. Bhairon Singh Solanki	11,500/-
Mr. Dharam Chand Agarwal	11,500/-
Mr. Udit Agarwal	3,500/-
Mr. Indraj Mal Bhutoria	3,000/-
Mr. Naveen Gupta	3,000/-

The details of shares or convertible instruments held by non-executive independent directors as on March 31, 2013 are as follows:

Name of the Director	No. of Shares	Convertible Instruments
Mr. Rameshwar Pareek	NIL	NIL
Mr. Bhairon Singh Solanki	10,000	NIL
Mr. Indraj Mal Bhutoria	NIL	NIL
Mr. Dharam Chand Agarwal	NIL	NIL
Mr. Udit Agarwal	NIL	NIL
Mr. Naveen Gupta	NIL	NIL

None of the Non-executive directors had any material pecuniary relationship and transaction with the Company, promoters and management, except as stated above.



evaluating, approving and recommending the remuneration and terms of appointment of whole-time directors within the overall

assisting the Board in respect of compensation matters and policies for the Company, reviewing compensation strategies for the Company, and generally making recommendations to the Board in respect of compensation matters for the Company;

formulating, approving, implementing, supervising and administering employee stock option schemes of the Company; and

### (D) Sales Committee:

The Sales Committee primarily deals with the matters related to formulating and reviewing marketing strategies, participating in tenders, reviewing and executing agreements with SEBs / Private Utilities / Vendors on behalf of the Company, etc. The Sales Committee of the Company comprises of three executive directors. The Committee is headed by Mr. Ishwar Chand Agarwal.

The details of composition of the Sales Committee and attendance of its members at their meetings held during the year under review are as follows:

Name of the Member	Status Position		No. of Meetings	
			Held	Attended
Mr. Ishwar Chand Agarwal	Chairman	Chairman	22	22
Mr. Rajendra Kumar Agarwal	Member	Executive Director	22	22
Mr. Jitendra Kumar Agarwal	Member	Executive Director	22	21

The Company Secretary of the Company acts as Secretary of the Committee.

The Sales Committee meets as and when necessity arises. During the FY 2012-13, twenty two meetings of the Sales Committee were held on the following dates:

April 21, 2012	May 04, 2012	May 23, 2012	June 02, 2012	June 21, 2012
July 09, 2012	July 21, 2012	August 13, 2012	Sept 04, 2012	Sept 06, 2012
Sept 24, 2012	Oct 05, 2012	Oct 22, 2012	Nov 02, 2012	Nov 26, 2012
Dec 17, 2012	Jan 02, 2013	Jan 09, 2013	Jan 19, 2013	Feb 04, 2013
Feb 27, 2013	March 20, 2013			

The terms of reference of Sales Committee are as follows:

- Review sales related matters; •
- Formulate and review marketing strategies;
- Participate in tenders/bids floated by SEBs, Private Utilities, etc.; •
- Sign, file, amend, alter and execute all forms, applications, agreements, affidavits or other documents with reference to Tenders/bids floated by SEBs, Private Utilities, Govt. / Public Authorities, etc. from time to time, on behalf of the Company and to do all such acts and things as may be necessary in connection therewith;
- Review or modify contracts / arrangements / agreements executed with SEBs, Private Utilities or other vendor on behalf of the Company;
- Take all necessary actions and do all such acts and things as may be necessary in connection with the execution of orders/Lol;
- Deal with SEBs, Private Utilities, Govt. / Public Authorities or other vendors on behalf of the Company in respect of execution of orders / LOI / contracts / agreements / arrangements and receipt of payments; and
- Sub-delegate all or any powers hereby conferred to other Officer/Officers of the Company or other person(s) as he may think fit . and proper in the interest of the Company.

### (E) Finance Committee:

The Finance Committee is primarily responsible for matters related to banking arrangements, Company's financial policies / strategies, borrowing and lending of the Company upto the permissible limits, working capital management and other connected matters. The Committee provides assistance to the Board of Directors of the Company in respect to matters related to the management of the financial affairs of the Company. The Finance Committee of the Company comprises of three executive directors. The Committee is headed by Mr. Ishwar Chand Agarwal.

The details of composition of the Finance Committee and attendance of its members at their meetings held during the year under review are as follows:

Name of the Member	Status Position	No. of Meetings		
			Held	Attended
Mr. Ishwar Chand Agarwal	Chairman	Chairman	7	7
Mr. Rajendra Kumar Agarwal	Member	Executive Director	7	6
Mr. Jitendra Kumar Agarwal	Member	Executive Director	7	6

The Company Secretary of the Company acts as Secretary to the Committee. The Director responsible for Finance function, CFO and Officer heading Accounts & Finance department of the Company are permanent invitees to the meetings of the Finance Committee.

During the FY 2012-13, seven meetings of the Finance Committee were held on the following dates:

April 12, 2012	June 11, 2012	August 18, 2012	Sept 10, 2012	Nov 05, 2012
Dec 11, 2012	March 25, 2013			

The terms of reference of the Committee are as follows:

- •
- actions connected therewith (subject to compliances u/s 372A of Companies Act, 1956).
- borrowing costs (subject to overall limit of borrowing).
- Review of the Company's financial policies, strategies and capital structure. ٠
- Review of working capital and cash flow management.
- Advise on financial matters/policies in overall interest of Company. ٠

### (F) Restructuring Committee:

The Restructuring Committee is entrusted with the responsibility of taking actions / decisions on behalf of the Company on the matters related to the Scheme of Arrangement ("Scheme"), inter-alia involving merger of Genus Paper Products Limited into the Company and demerger of 'Non Power Infrastructure Undertaking' of the Company into a 100% subsidiary of the Company, Genus Paper & Boards Limited. The Restructuring Committee of the Company comprises of three executive directors and one non-executive independent director. The Committee is headed by Mr. Ishwar Chand Agarwal.

under review are as follows:

Name of the Member	Status Position		No. of Meetings	
			Held	Attended
Mr. Ishwar Chand Agarwal	Chairman	Chairman	7	7
Mr. Kailash Chandra Agarwal	Member	Jt. Managing Director*	7	6
Mr. Rajendra Kumar Agarwal	Member	Executive Director	7	7
Mr. Jitendra Kumar Agarwal	Member	Executive Director	7	7
Mr. Rameshwar Pareek	Member	Independent Non-Executive	7	6

\* Mr. Kailash Chandra Agarwal has resigned from the post of Jt. Managing Director and he has been appointed as Non-Executive Director & Non-Executive Vice Chairman of the Company with effect from May 29, 2013.



Borrow moneys and exercise all powers to borrow moneys (otherwise than by issue of debentures) not exceeding Rs.2000 crore in aggregate at any time and taking all necessary actions connected therewith within the limit prescribed under law.

Provide guarantee including performance guarantee, issue letter of comfort and providing securities and taking all necessary

Review of banking arrangement and taking all necessary actions connected therewith including refinancing for optimization of

Consider viability for issuance of new modes of securities including foreign funds subject to laws applicable.

The details of composition of the Restructuring Committee and attendance of its members at their meetings held during the year



The Company Secretary of the Company acts as Secretary to the Committee.

The Restructuring Committee meets as and when necessity arises. During the FY 2012-13, seven meetings of the Finance Committee were held on the following dates:

April 21, 2012	August 21, 2012	Sept 17, 2012	Oct 08, 2012	Oct 15, 2012
Dec 17, 2012	Feb 08, 2013			

### The terms of reference of the Committee are as follows:

- to make such alterations or changes or modifications or withdrawal of the Scheme therein as may be expedient or necessary for satisfying the requirement or condition imposed by the jurisdictional High Court(s), or other regulatory authority/(ies);
- to take all necessary steps in connection with:
  - (a) the filing the Scheme with relevant regulatory authorities, including the stock exchanges where the Company's shares are listed, and thereafter with the relevant jurisdictional High Court(s) for approval;
  - (b) the filing of applications with the jurisdictional High Court(s) seeking directions for holding the meetings of the shareholders and creditors of the Company and/ or for seeking dispensation from convening the said meetings;
  - (c) the filing of petitions for confirmation of the Scheme with the jurisdictional High Court(s) in accordance with the provisions of the Companies Act, 1956;
  - (d) the filing of affidavits, petitions, pleadings, applications, certificates, declarations, undertakings, proceedings or any other documents incidental or deemed necessary or useful in connection with the above proceedings and to engage counsels, advocates, advisors, chartered accountants, merchant bankers and other professionals and to sign and execute vakalatnamas wherever necessary and to do all acts necessary or incidental to the said proceedings for obtaining confirmation of the Scheme by the concerned High Court(s), Stock Exchanges and other regulatory agencies;
  - (e) doing all such acts and deeds, execute documents, authorise persons, take all steps necessary or incidental and considered appropriate with regard to the above applications and petitions and implementation of the Orders passed thereon and generally for putting through the Scheme and completing the same.
- to access to all books, records, facilities and personnel of the Company as deemed necessary or appropriate by any member of the Committee to discharge his or her responsibilities;
- to pay, at the expense of the Company, ordinary administrative expenses, including expenditures for external resources, that, as determined by the Committee, are necessary or appropriate in carrying out its duties; and
- any other function as assigned by the Board of Directors.

### 4. CEO/CFO CERTIFICATION

Pursuant to Clause 49V of the Listing Agreement, the certification on the financial statements for the financial year under review has been obtained. The copy of said statement is enclosed at the end of this Report.

### 5. GENERAL BODY MEETINGS

### a) The location, date and time of last three Annual General Meetings are as under:

Year	Location	Date	Time
2009-2010	G-81, Preet Vihar, Vikas Marg, Delhi-110092	17.09.2010	3.00 P.M.
2010-2011	G-78, Preet Vihar, Vikas Marg, Delhi-110092	10.09.2011	11.00 A.M.
2011-2012	Crescent Banquets, Kirtimaan Plaza, Sector-30, Noida-201001	29.12.2012	11.00 A.M.

AGM	Subject of Special Resolution
18th	Amendment in articles of association
(17.09.2010)	Re-appointment of Mr. Giriraj Kishor payable to him.
	Split of Face & Paid-up Value of Equ fully paid and that Clause V (Capita Articles of Association of the Compa
	• Authorisation for raising fund to the e
19th	Amendment in articles of association
(10.09.2011)	Re-appointment of Mr. Giriraj Kishor years with effect from 24.07.2011.
	Re-appointment of Mr. Jitendra Ku three years with effect from 20.09.20
	Authorisation for shifting of the Reg Delhi to the State of Uttar Pradesl Company be altered by substituting
	Amendment in articles of association
20th (29.12.2012)	Insertion of two new Articles i.e. 66/ participation in General Meeting(s) of electronic mode.
	Alteration of Article 71(i) of the Article     the option of e-voting.
	Alteration of Article 135(1) of the Article comments or notices on members to the second
	• Variation in the term and condition Chairman of the Company.
	• Variation in the term and condition o CEO of the Company.
	Variation in the term and condition of the Company.
	Approval for commencement of all under the Clause III-(C) of Memoran
	Approval for Employee Stock Option

b)

c) During the financial year under review, no resolutions were p proposed to be passed through postal ballot

### 6. BRIEF RESUME OF DIRECTORS SEEKING APPOINTMENT/RE-APPOINTMENT AT THE ENSUING ANNUAL GENERAL MEETING

Name of the Director	Mr. Udit Agarwal	Mr. Dharam Chand Agarwal
Date of Birth	13.05.1973	08.02.1952
Date of Original Appointment	24.10.2009	14.12.2005
Qualification	Bachelor of Commerce	Bachelor of Commerce
Expertise in specific functional areas	Business management with proficiency in financial management and planning	Business management with a strong background in financial arenas
No. of Equity Shares held as on March 31, 2013	Nil	Nil
List of outside Company Directorship held	Virtuous Urja Limited	Genus Prime Infra Limited
Membership of Committees of the Board of other Companies	Audit Committee of Virtuous Urja Limited	Shareholders' Grievance Committee and Audit Committee Genus Prime Infra Limited



nree Annual General Meetings are as under:

### on of the Company.

pre Sharma as Whole-time Director and increment in the remuneration

uity Shares of Rs.10/- each into ten equity shares of Re.1/- (one) each tal Clause) of the Memorandum of Association and Article 4 of the any relating to equity shares altered accordingly.

extent of USD 50 million or in Rupees equivalent thereof.

on of the Company.

re Sharma as Executive Director of the Company for a period of three

Imar Agarwal as Executive Director of the Company for a period of 011.

gistered Office of the Company, from the National Capital Territory of h ('U.P.') and Clause II of the Memorandum of Association of the the words "N C T of Delhi" by the words "State of Uttar Pradesh"

on of the Company.

A and 94(iii) of the Articles of Association of the Company related to of the Members and participation in Meeting(s) of Directors through

les of Association of the Company regarding Voting Motes to include

icles of Association of the Company regarding the mode of service of by the Company.

of remuneration of Mr. Ishwar Chand Agarwal, Executive Director &

of remuneration of Mr. Rajendra Kumar Agarwal, Executive Director &

of remuneration of Mr. Jitendra Kumar Agarwal, Executive Director of

I or any of the businesses specified in sub-clauses 2, 3, 30 and 41 ndum of Association of the Company.

n Scheme 2012 of the Company.

c) During the financial year under review, no resolutions were passed through postal ballot. At present, no Special Resolutions are

### 7. SUBSIDIARY COMPANY

The Company does not have any material non-listed Indian Subsidiary Company. The Company has only unlisted wholly owned subsidiary company viz. Genus Paper & Boards Limited, which was incorporated on January 11, 2012. The Audit Committee reviews the financial statements and in particular, the investments made by the unlisted subsidiary company, if any. The minutes of the Board meetings of the unlisted subsidiary company have been placed at the Board meetings of the Company. A statement of all significant transactions and arrangements entered into, if any by the unlisted subsidiary company is periodically placed before the Board of Directors of the Company.

### MEANS OF COMMUNICATION 8.

Genus recognizes that prompt, continuous and effective communication of information is the core of good corporate governance practice. Therefore, the Company shares information and data through below mentioned multiple channels of communication: -

- The quarterly/half-yearly/annual audited/unaudited financial results of the Company were sent to the concerned Stock Exchanges immediately after they were approved by the Board of Directors.
- The results were published in widely circulated national and local daily newspapers such as 'The Economic Times/Business Standard/The Mint/Financial Express' in English and 'Business Standard/Nav Bharat Times/Rashtriya Sahara//Jansatta' in Hindi.
- Annual Reports, notices and all other documents that were needed to be communicated to the shareholders were sent via email to all those shareholders, who have registered their e-mail addresses to the Depository Participants and physical copies were sent to those shareholders who have not registered their email addresses or those who wishes to get the physical copies of the aforesaid documents.
- The Company has a separate section namely 'Investors' for use of investors on its website 'www.genus.in'. The quarterly, half yearly and annual unaudited/audited financial results, Annual Reports, Quarterly Corporate Governance Report, Shareholding Pattern and other Corporate Communications made to the Stock Exchanges are available on the website. Also various downloadable forms that are required to be executed by the shareholders have also been posted on the website for the prompt assistance of Shareholders.

### 9. FIXED DEPOSITS

There are no deposits invited or accepted, nor renewal thereof, in terms of provisions of section 58A or 58AA of Companies Act, 1956 and rules made there-under during the year under review, thus no case of overdue or non-payment of deposits arises.

### 10. NAME AND DESIGNATION OF THE COMPLIANCE OFFICER

Mr. Ankit Jhanjhari, Company Secretary is the Compliance Officer of the Company for complying with provisions of the Listing Agreement, Company Law and SEBI Rules & Regulations. His email ID is 'cs@genus.in'.

### 11. DISCLOSURES

### (A) Disclosure on materially significant related party transactions that may have potential conflict with the interest of the Company at large:

There were no materially significant related party transactions that may have potential conflict with the interest of the Company at large. During the year under review, there were some transactions with Directors/Promoters and other concerns in which some directors/relatives thereof are interested, which have been reported in 'Notes on Financial Statements'. All these transactions were negotiated on arms length basis and are anticipated to promote the interests of the Company. The directors/senior management personnel make disclosures to the Board periodically regarding their dealing in shares of the Company, where they have personal interest, stating that the said dealings and transactions, if any, had no potential conflict with the interests of the Company at large.

### (B) Details of Compliance with mandatory requirements and adoption of the non-mandatory requirements of clause 49 of the Listing Agreement:

The Company has complied with all the mandatory requirements and followed guidelines of Corporate Governance as set out in the Listing Agreement. The Company has also adopted several non-mandatory requirements as stipulated under Clause 49 of the Listing Agreement. The Company has constituted a Remuneration/Compensation Committee, the details of which have been given earlier in this Report. The Company's financial statements are free from any qualifications by the Auditors. The Company imparted training to its Board members periodically on the business model of the Company as well as the risk profile of the business parameters of the Company, their responsibilities as directors and the best ways to discharge them. The directors are also provided with the necessary literature, documents and internal policies to enable them to familiarize with the Company's procedures and policies.

### (C) Details of non-compliance by the Company, penalties, strictures imposed on the company by stock exchanges or SEBI, or any statutory authority, on any matter related to capital market, during the last three years:

The Company has complied with all the requirements of the Listing Agreement of the Stock Exchanges as well as the applicable regulations and guidelines of SEBI, during the last three years. All returns / reports were filed within stipulated time with stock exchanges/ other authorities. No penalties or strictures have been imposed on the Company by the Stock Exchanges or SEBI or any other Statutory Authorities or any matters related to capital market, during last three years.

### (D) Whistle Blower Policy and affirmation that no personnel have been denied access to the audit committee:

The Company has established a mechanism where employees are encouraged to report their concerns about any unethical behavior, malpractice, actual or suspected fraud or violation of the Company's code of conduct or ethics policy. All the reported concerns are meticulously investigated and appropriate actions are taken accordingly. The Company also has a system through which the employees can notify their problems or any other matter against the interest of the Company to the CEO of the Company through telephone, email or in writing, directly or through the Secretariat. We further affirmed that no personnel have been denied access to the Audit Committee of the Board of Directors of the Company.

### (E) Committee to prevent sexual harassment for working woman:

Believing that all women should be treated with dignity irrespective of caste, creed, class or community without fear of gender bias and sexual harassment, the Company always tries to provide them a healthy work environment with special attention. The Company has constituted a Committee (which includes women member) to prevent sexual harassment for woman at workplace and to take disciplinary and other actions as may be necessary promptly.

### 12. GENERAL SHAREHOLDERS INFORMATION

### (a) 21st Annual General Meeting

Date : Wednesday, September 18, 2013 Time : 11.00 a.m. Venue: Crescent Banquets, Kirtimaan Plaza, Sector-30, Noida-201001

- for the purpose of AGM and payment of dividend.
- (c) Dividend Payment Date: Credit / dispatch between September 19, 2013 and October 05, 2013.
- (d) Financial Calendar: Financial Year: April 01, 2012 to March 31, 2013.

### Financial Results for: (Tentative)

- First Quarter : By July 27, 2013
- Third Quarter : By January 27, 2014

### (e) Listing on Stock Exchanges and Stock Codes:

The equity shares of the Company are listed and traded at BSE and NSE. The Company has paid the Listing Fees to BSE & NSE and Custodial Fees to CDSL & NSDL for the year 2013-2014.

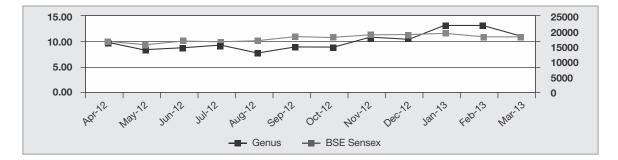
S. No.	Name and Address of Stock Exchanges	Stock Code
1	BSE Ltd. (BSE)	530343
	Pheeroz Jeejeebhoy Towers, Dalal Street, Mumbai-400001	
2	National Stock Exchange of India Limited (NSE)	GENUSPOWER
	Exchange Plaza, Bandra Kurla Complex, Bandra (East), Mumbai-400051	



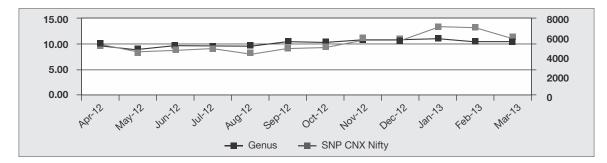
(b) Dates of Book Closure: From Saturday, September 14, 2013 to Wednesday, September 18, 2013 (both days inclusive)

Second Quarter/Half Year : By October 27, 2013 Fourth Quarter/Year : By April 27, 2014

- (f) International Securities Identification Number (ISIN) of Equity Shares: INE955D01029
- (g) (1) Stock performance in comparison to BSE SENSEX (Comparison of closing price to index value on the last date of respective months):



(2) Stock performance in comparison to NSE NIFTY (Comparison of closing price to index value on the last date of respective months):



(h) Market Price Data: Highs and Lows quotations of securities\* on BSE and NSE during each month for the year 2012-13, are as follows:

Month	Bombay Stock Exchange (BSE)			National Stock Exchange (NSE)			
Montin	High (Rs.)	Low (Rs.)	Volume (Nos.)	High (Rs.)	Low (Rs.)	Volume (Nos.)	
April, 2012	11.95	10.06	513104	11.90	10.00	1011258	
May, 2012	10.45	8.50	358067	10.90	8.65	1167898	
June, 2012	9.22	7.85	318605	10.00	7.80	779821	
July, 2012	11.89	9.20	437580	11.50	8.55	1262507	
August, 2012	9.94	7.85	203146	9.75	7.95	527849	
September, 2012	9.55	7.35	673711	9.60	7.20	2348426	
October, 2012	10.50	8.80	496815	9.75	8.40	1480823	
November, 2012	11.85	9.05	720360	12.00	9.20	1868625	
December, 2012	11.60	10.11	413874	11.65	10.15	1143606	
January, 2013	14.70	10.90	1236496	15.00	10.80	2066092	
February, 2013	14.50	11.51	646812	14.40	11.70	1290103	
March, 2013	13.70	10.60	783294	13.55	10.55	1219891	

\*Securities (Equity Shares) of the Company were not traded in Stock Exchanges other than BSE & NSE during the year under review.

### (i) Distribution of Shareholdings: The distribution of shareholdings as on March 31, 2013 are as follows:

	Share	Holders	Share Holdings		
Share Holding	Number	% to Total	Number of Shares	% to Total	
Upto 500	7640	52.00	16,57,405	1.04	
501 - 1,000	2375	16.16	21,59,361	1.36	
1,001 - 5,000	3297	22.44	86,30,444	5.43	
5,001 - 10,000	679	4.62	54,92,601	3.46	
10,001 - 50,000	532	3.62	1,13,78,699	7.16	
50,001 - 1,00,000	65	0.44	46,94,403	2.95	
1,00,001 and above	105	0.72	12,48,93,907	78.60	
TOTAL	14693	100.00	15,89,06,820	100.00	

Shareholding Pattern of Equity Shares of Re.1/- each as on March 31, 2013 is as follows:

Categ	Category of Shareholders	Share- of	f Total No. In the second seco	Shares	Total Shareholding as a % of total no. of shares		Shares Pledge or otherwise encumbered	
Code		holders		As a % of (A+B+C)	No. of Shares	As a %		
(A)	Total Shareholding of Promoter & Promoter Group							
'(1)	Indian							
(a)	Individual/HUF	36	30370679	30370679	19.11	19.11	3000000	9.88
(b)	Bodies Corporate	7	45768538	45768538	28.80	28.80	Nil	Nil
	Sub-Total of (A)(1)	43	76139217	76139217	47.91	47.91	3000000	3.94
'(2)	Foreign	Nil	Nil	Nil	Nil	Nil	Nil	Nil
	Sub-Total of (A)(2)	Nil	Nil	Nil	Nil	Nil	Nil	Nil
	Sh'holding of Promoter &	43	76139217	76139217	47.91	47.91	3000000	3.94
	Promoter Group (A) = (A)(1)+(A)(2)							
(B)	Public Shareholding							
'(1)	Institutions							
(a)	Mutual Funds / UTI	7	122945	23945	0.08	0.08		
(b)	Fin. Institutions / Banks	2	6000	Nil	0.00	0.00		
(C)	Foreign Inst. Investors	2	93110	93110	0.06	0.06		
(d)	Foreign VC Investors	1	43000	Nil	0.03	0.03		
	Sub-Total (B)(1)	12	265055	117055	0.17	0.17	NA	NA
'(2)	Non-Institutions		1				1	
(a)	Bodies Corporate	335	25638297	25608297	16.13	16.13	NA	NA
(b)	Individuals					•		
	i. Holding Nominal Share Upto Rs.1 Lakh	13769	27035209	24425872	17.01	17.01	NA	NA
	ii.Holding Nominal Share greater than Rs.1 Lakh	28	18767815	18767815	11.81	11.81	NA	NA
(c)	Qualified Foreign Investors	Nil	Nil	Nil	Nil	Nil	NA	NA
(d)	AnyOther							
	NRI/OCBs	442	10099891	8963891	6.36	6.36	NA	NA
	Clearing Member/Clearing Cor	64	961336	961336	0.61	0.61	NA	NA
	Sub-Total (B)(2)	14638	82502548	78727211	51.92	51.92	NA	NA
	Total Public Shareholding (B) = (B)(1) + (B)(2)	14650	82767603	78844266	52.09	52.09	NA	NA
	TOTAL (A)+(B)	14693	158906820	154983483	100.00	100.00	3000000	1.89
(C)	Shares held by Custodians And against	Nil	Nil	Nil	Nil	Nil	NA	NA
	which DRs have been issued GRAND TOTAL (A)+(B)+(C)	14693	158906820	154983483	100.00	100.00	3000000	1.89

Note: The Company has only one class of equity shares.



### (j) Registrar & Share Transfer Agent:

M/s. Niche Technologies Pvt. Ltd. D-511, Bagree Market, 71, B.R.B. Basu Road, Kolkata - 700 001 Tel.: (033) 22357271/70/3070, 22343576 Fax: (033) 22156823 E-mail: nichetechpl@nichetechpl.com

### (k) Designated E-mail ID for Shareholders:

The designated e-mail address for investors' grievance redressal division / compliance officer is "cs@genus.in".

### Share Transfer System: (I)

For transfer of shares in electronic form, the depositories directly transfer the dematerialised shares to the beneficiaries. Shareholder is not required to give separate communication to the Company to register share transfer.

For transfer of shares in physical form, shareholders are requested to send share certificate(s) along with the share transfer deed in the prescribed Form 7B, duly executed and affixed with the share transfer stamp, to the Company's Registrar and Share Transfer Agent (RTA), M/s. Niche Technologies Private Limited. If the transfer documents are in order, the transfer of shares is registered within stipulated time by Company's RTA. SEBI has also stipulated that for securities market transactions and off-market transactions involving transfer of shares in physical form of listed companies, it shall be mandatory for the transferee(s) to furnish copy of PAN card to the Company's RTA for registration of such transfer of shares. The RTA has fully computerized system for the share transfer activity (other than demat share) and attends to all the delegated matters, timely and appropriately.

The Company obtains from a Company Secretary in Practice a half-yearly certificate of compliance with the share transfer formalities and timely issuance of share certificates, pursuant to Clause 47(c) of the Listing Agreement. The Company files a copy of the said certificate with the Stock Exchanges.

The details of shares transferred, transmitted, duplicate/replaced share certificates issued, rematerialisation and dematerialisation held during the financial year under review are given below:

Particulars	No. of Request	No. of Shares
Request received for Transfer of Shares	3	2,002
Request received for Transmission of Shares	1	2,000
Request received for Rematerialisation of Shares	9	4,007
Request received for Dematerialisation of Shares	15	84,000
Request received for issuance of Duplicate/Replaced Share Certificates	2	4,000
Request received for issuance of Consolidated/ Splitted Share Certificates	NIL	NIL

### (m) Dematerialisation of Shares and Liquidity:

The equity shares of your Company are being compulsorily traded in dematerialised form. The Company's shares are available for trading under both the Depository Systems in India, the National Securities Depository Limited (NSDL) and the Central Depository Services (India) Limited (CDSL). The detail of mode of holding as on 31.03.2013 is as under:

S. No.	Mode of Holding	Holding (Nos.)	Holding (%)
1.	Shares held in dematerialised form in NSDL	13,77,73,982	86.70
2.	Shares held in dematerialised form in CDSL	1,72,09,501	10.83
3.	Shares held in Physical Form	39,23,337	2.47
	Total	15,89,06,820	100

155006482 equity shares in aggregate forming 97.55% of the Equity Share Capital of the Company have been dematerialised up to August 02, 2013. The equity shares of the Company are actively traded in Bombay Stock Exchange (BSE) and National Stock Exchange (NSE) regularly.

### (n) Outstanding GDR/ADRs/Warrants or any Convertible Instruments, conversion date and likely impact on equity:

During the financial year under review, the Company has granted 2397600 Options at the conversion price, i.e. latest available closing price, prior to the date of the meeting of the Compensation Committee in which options were granted, on the stock exchange having higher trading volume. Each Option, upon exercise of the same, would give rise to one equity share of Re.1/- each fully paid up. The options would vest over a maximum period of 6 years or such other period as may be decided by the Compensation Committee from the date of grant based on specified criteria. The Options can be exercised during a period of three years from the date of vesting. The Options unexercised during the exercise period would lapse. No shares have been vested as on March 31, 2013. Members may refer to the disclosures set out under Annexure to the Directors' Report with regard to particulars of Employees Stock Option.

### (o) Transfer of unclaimed amount to 'Investor Education and Protection Fund':

Pursuant to Section 205C of the Companies Act, 1956 and the Investor Education and Protection Fund ('IEPF') (Awareness and Protection of Investor) Rules, 2001, during the financial year 2012-13, a sum of Rs.535870/- (Interim Dividend for the year 2004-05) and Rs.262104/- (Final Dividend for the year 2004-05) being unpaid/unclaimed dividend for a period of 7 years, have been transferred to the IEPF. Further, the Company has also transferred the unpaid/unclaimed dividend of Rs.508057/- (Interim Dividend for the year 2005-06) in May, 2013.

### (p) Corporate Identity Number (CIN): L51909UP1992PLC051997

### (g) Reconciliation of Share Capital Audit:

As stipulated by SEBI, a reconciliation of Share Capital Audit is conducted by a qualified Chartered Accountant for every quarter to reconcile the total issued and listed capital and the total admitted capital with both the depositories namely, National Securities Depository Limited (NSDL) and the Central Depository Services (India) Limited (CDSL). The report on Reconciliation of Share Capital Audit confirms that the total issued/paid-up capital is in agreement with the aggregate total number of shares in physical form and the total number of dematerialised shares held with NSDL and CDSL, and the status of the Register of Members.

### (r) Disclosure of relationships between directors inter-se:

Mr. Ishwar Chand Agarwal, Mr. Kailash Chandra Agarwal, Mr. Rajendra Kumar Agarwal and Mr. Jitendra Kumar Agarwal, are related to each other in terms of the definition of 'relative' given under the Companies Act, 1956.

### (s) Location of Plants:

S. No.	Address
1	SPL-3, RIICO Industrial Area, Sitapura, Tor
2	SPL-2A, RIICO Industrial Area, Sitapura, To
3	Plot No. 12, Sector-4, IIE, SIDUCUL, Harid
4	Plot No.9, Sector-2, SIDCUL, Haridwar-24
5	SP-4-2, Keshwana, Kotputli, DistJaipur-3
6.	Plot No.S P-1-2317, Ramchandrapura Ind

### (t) Address for Correspondence:

M/s. Niche Techno D-511, Bagree Ma Telephone Nos.: (0 Fax No.: (033) 221 E-mail: nichetechp
SPL-3, RIICO Indu Telephone Nos.: + Fax Nos.: +91-141
213, J.S. Arcade, 5 Telephone No.: +9 Fax No.: +91-120-
cs@genus.in
www.genus.in



nk Road, Jaipur-302022 (Rajasthan), (India)

onk Road, Jaipur-302022 (Rajasthan), (India)

dwar-249403 (Uttarakhand), (India)

9403 (Uttarakhand), (India)

303108, (Rajasthan), (India)

lustrial Area, Sitapura Extension, Jaipur-302022 (Rajasthan), (India)

ologies Pvt. Ltd. arket, 71, B. R. B. Basu Road, Kolkata - 700 001 (033) 22357271/70/3070. 22343576 156823 pl@nichetechpl.com

lustrial Area, Sitapura, Tonk Road, Jaipur-302022 +91-141-2770003, 7102400 / 500 1-2770319, 7102503

Sector-18, Noida, Uttar Pradesh-201301 91-120-4210421 -4210421

## CERTIFICATE OF CEO/CFO IN TERMS OF CLAUSE 49V OF LISTING AGREEMENT

To the Board of Directors of Genus Power Infrastructures Limited.

Dear Sirs.

We, Rajendra Kumar Agarwal, Managing Director & Chief Executive Officer ('CEO') and N.L. Nama, AVP (Finance & Accounts) of the Company, Genus Power Infrastructures Limited, heading the Finance & Accounts functions, hereby certify as under:

(a) We have reviewed financial statements and the cash flow statement for the year ended March 31, 2013 and that to the best of our knowledge and belief:

- (i) these statements do not contain any materially untrue statement or omit any material fact or contain statements that might be misleading;
- (ii) these statements together present a true and fair view of the company's affairs and are in compliance with existing accounting standards,
- applicable laws and regulations. (b) There are, to the best of our knowledge and belief, no transactions entered into by the Company during the year, which are fraudulent, illegal or violation of the Company's Code of Conduct.
- (c) We accept responsibility for establishing and maintaining internal controls for financial reporting and that we have evaluated the effectiveness of the internal control systems of the Company pertaining to financial reporting and we have disclosed to the auditors and the Audit Committee, deficiencies in the design or operation of such internal controls, if any, of which we are aware and the steps we have taken or propose to take to rectify these deficiencies.
- (d) There have been no:
  - (i) significant changes in internal control over financial reporting during the year;
  - (ii) significant changes in accounting policies during the year; and
  - (iii) instances of fraud of which we have become aware and the involvement therein, if any, of the management or an employee having significant role in the Company's internal control system over financial reporting.

Yours sincerely, Sd/-

(Rajendra Kumar Agarwal) Managing Director & CEO Jaipur, May 29, 2013

Sd/-(N.L. Nama) AVP (Finance & Accounts)

## **DECLARATION FROM THE MANAGING DIRECTOR & CEO** IN TERMS OF CLAUSE 49(1)(D)(ii) OF LISTING AGREEMENT

"I, Rajendra Kumar Agarwal, Managing Director & CEO of the Company, hereby declare that the Company has obtained from all the Board members and the senior management personnel of the Company affirmation that they have complied with the code of conduct as applicable to them." Sd/-

### (Rajendra Kumar Agarwal)

Managing Director & CEO Jaipur, August 12, 2013

## AUDITORS' CERTIFICATE ON CORPORATE GOVERNANCE

### To the Members of Genus Power Infrastructures Limited

We have examined the compliance of conditions of corporate governance by Genus Power Infrastructures Limited for the financial year ended March 31, 2013 as stipulated in clause 49 of the Listing Agreement entered into by the Company with the Stock Exchanges.

The compliance of conditions of corporate governance is the responsibility of management. Our examination was limited to procedures and implementation thereof, adopted by the Company for ensuring the compliance of the conditions of corporate governance. It is neither an audit nor an expression of opinion on the financia statements of the Company.

In our opinion and to the best of our information and according to the explanations given to us and based on the representations made by the Directors and the management, we certify that the Company has complied with the conditions of corporate governance as stipulated in the above mentioned Listing Agreement

We state that such compliance is neither an assurance as to the future viability of the Company nor the efficiency or effectiveness with which the management has conducted the affairs of the Company.

For D. Khanna & Associates. Chartered Accountants (Registration No.012917N) Deepak Khanna Partner Membershin No 092140 Jaipur, August 12, 2013

## INDEPENDENT AUDITORS' REPORT

TO THE MEMBERS OF GENUS POWER INFRASTRUCTURES LIMITED

### **Report on the Financial Statements**

We have audited the accompanying financial statements of Genus Power Infrastructures Limited ("the Company"), which comprise the Balance Sheet as at March 31, 2013, and the Statement of Profit and Loss and Cash Flow Statement for the year then ended, and a summary of significant accounting policies and other explanatory information

### Management's Responsibility for the Financial Statements

Management is responsible for the preparation of these financial statements that give a true and fair view of the financial position, financial performance and cash flows of the Company in accordance with the Accounting Standards referred to in sub-section (3C) of section 211 of the Companies Act. 1956 ("the Act"). This responsibility includes the design, implementation and maintenance of internal control relevant to the preparation and presentation of the financial statements that give a true and fair view and are free from material misstatement, whether due to fraud or error.

### Auditors' Responsibility

Our responsibility is to express an opinion on these financial statements based on our audit. We conducted our audit in accordance with the Standards on Auditing issued by the Institute of Chartered Accountants of India. Those Standards require that we comply with ethical requirements and plan and perform the audit to obtain reasonable assurance about whether the financial statements are free from material misstatement.

An audit involves performing procedures to obtain audit evidence about the amounts and disclosures in the financial statements. The procedures selected depend on the auditor's judgment, including the assessment of the risks of material misstatement of the financial statements, whether due to fraud or error. In making those risk assessments, the auditor considers internal control relevant to the Company's preparation and fair presentation of the financial statements in order to design audit procedures that are appropriate in the circumstances. An audit also includes evaluating the appropriateness of accounting policies used and the reasonableness of the accounting estimates made by management, as well as evaluating the overall presentation of the financial statements.

We believe that the audit evidence we have obtained is sufficient and appropriate to provide a basis for our audit opinion.

### Opinion

In our opinion and to the best of our information and according to the explanations given to us, the financial statements give the information required by the Act in the manner so required and give a true and fair view in conformity with the accounting principles generally accepted in India:

- a) in the case of the Balance Sheet, of the state of affairs of the Company as at March 31, 2013;
- b) in the case of the Profit and Loss Account, of the profit for the year ended on that date; and
- c) in the case of the Cash Flow Statement, of the cash flows for the year ended on that date.

### **Report on Other Legal and Regulatory Requirements**

- the Order
- 2. As required by section 227(3) of the Act, we report that:
  - a) purpose of our audit;
- b) examination of those books:
- C) the books of account.
- d) Standards referred to in sub-section (3C) of section 211 of the Companies Act. 1956: and
- e) (g) of sub-section (1) of section 274 of the Companies Act, 1956.



1. As required by the Companies (Auditor's Report) Order, 2003 ("the Order") issued by the Central Government of India in terms of sub-section (4A) of section 227 of the Act, we give in the Annexure a statement on the matters specified in paragraphs 4 and 5 of

we have obtained all the information and explanations which to the best of our knowledge and belief were necessary for the

in our opinion proper books of account as required by law have been kept by the Company so far as appears from our

the Balance Sheet, Statement of Profit and Loss, and Cash Flow Statement dealt with by this Report are in agreement with

in our opinion, the Balance Sheet, Statement of Profit and Loss, and Cash Flow Statement comply with the Accounting

on the basis of written representations received from the directors as on March 31, 2013, and taken on record by the Board of Directors, none of the directors is disgualified as on March 31, 2013, from being appointed as a director in terms of clause

> For D. Khanna & Associates **Chartered Accountants** (Firm's Registration Number: 012917N) Sd/ Deepak Khanna Partner Membership No. 092140 Jaipur, May 29, 2013

## ANNEXURE TO INDEPENDENT AUDITORS' REPORT

Referred to in Paragraph 1 under the heading of "report on other legal and regulatory requirements" of our report of even date

- (i) (a) The Company has generally maintained proper records showing full particulars including quantitative details and situation of fixed assets.
  - (b) The Company has phased programme of physical verification of its fixed assets at reasonable intervals, which, in our opinion, is reasonable having regard to the size of the Company and nature of its assets. During the year, the management has physically verified fixed assets and no material discrepancies were noticed on such physical verification.
  - (c) The Company has not disposed off a substantial part of the fixed assets during the year and therefore the going concern status of the Company is not affected.
- (ii) (a) We are informed that the physical verification of inventory has been conducted during the year by the management at reasonable intervals.
  - (b) In our opinion and according to the information and explanations given to us, the procedures of physical verification of inventory followed by the management are reasonable and adequate in relation to the size of the Company and the nature of its business.
  - (c) The Company has maintained proper records of inventory. As explained to us, no material discrepancies noticed on physical verification of inventory as compared to book records.
- The Company has neither granted nor taken any loans, secured or unsecured, to/from companies, firms or other parties (iii) covered in the register maintained under Section 301 of the Companies Act, 1956.
- In our opinion and according to the information and explanations given to us, there are adequate internal control (iv) procedures commensurate with the size of the Company and the nature of its business with regard to purchase of inventory, fixed assets and also for the sale of goods. During the course of our audit, we have not observed any continuing failure to correct major weaknesses in internal control.
- (v) (a) According to the information and explanations given to us, we are of the opinion that the transactions that need to be entered into the register maintained under Section 301 of the Companies Act, 1956 for the year have been so entered.
  - (b) In our opinion and according to the information and explanations given to us, the transactions made in pursuance of contracts or arrangements entered into the register maintained under Section 301 of the Companies Act, 1956 in excess of Rs. 5,00,000/- in respect of each party during the year have been made at prices which are reasonable having regard to prevailing market price at the relevant time.
- The Company has not accepted deposits from public within the meaning of the provisions of section 58A and 58AA of the (vi) Companies Act, 1956 and rules made there under and requisite compliance made.
- In our opinion, the Company has an internal audit system commensurate with the size of the Company and nature of its (vii) business.
- We have been informed that the Central Government has prescribed maintenance of cost records under section 209(1) (d) (viii) of the Companies Act, 1956, for the products manufactured by the Company and company is maintaining the same.
- (ix) (a) According to the information and explanations given to us and on the basis of records produced before us, the Company is generally regular in depositing with appropriate authorities undisputed statutory dues including provident fund, investor education and protection fund, employees' state insurance, income tax, sales tax, wealth tax, custom duty, excise duty, cess and other material statutory dues applicable to it. According to the information and explanations given to us, no undisputed arrears of statutory dues were outstanding as at 31st March, 2013 for a period of more than six months from the date they became payable.
  - (b) According to the information and explanations given to us and the records of the Company examined by us, the particulars of Income Tax, Excise Duty, Service Tax, CST, VAT and Custom Duty as at 31st March, 2013, which have not been deposited on account of matters pending before appropriate authorities, are as under:

Name of the Statute	Nature of disputed dues	Amount (Rs. In lacs)	Forum where disputes are pending
Income Tax	Disallowances of Expenses	2344.60	ITAT, CIT (Appeals) & High Court
Excise and Service Tax	Disallowances of Cenvat credit taken	116.93	Commissioner, Commissioner (Appeals), CESTAT, Addl. Commissioner & Dy. Commissioner
CST and VAT	Ex-parte and Disallowances	1709.83	Hon'ble High Court, Tax Board & Dy. Commissioner (Appeals)

- (x) immediately preceding financial year.
- (xi) of dues to financial institution and banks.
- (xii) basis of security by way of pledge of shares.
- (xiii) Companies (Auditor's Report) Order 2003 is not applicable to the Company.
- (xiv) applicable
- (xv) taken by other from banks or financial institutions.
- (xvi) the loans were raised.
- (xvii) investments and vice versa, other than temporary deployment pending application.
- The Company has made not made any preferential allotment of shares during the Year. (xviii)
- (xix)
- The Company has not raised any money through a public issue during the year. (xx)
- (xxi) Company, was noticed or reported during the course of our audit.



The Company has no accumulated losses and has not incurred any cash losses in the current financial year or in the

In our opinion and according to the information and explanations given to us, the Company has not defaulted in repayment

According to the information and explanations given to us, during the year the Company has not granted any loan on the

In our opinion, the Company is not a chit fund, nidhi, mutual benefit fund or a Society. Therefore, clause 4(xiii) of the

According to the information and explanations given to us, the Company is not dealing or trading in shares, securities, debentures and other investments. Accordingly clause 4(xiv) of the Companies (Auditor's Report) Order 2003 is not

According to the information and explanations given to us, the Company has given guarantee of Rs.18500.00 lacs for loans

The Company has not raised new term loan during the year. To the best of our knowledge, belief and according to the information and explanation given to us, the term loan was prima facie, applied by the Company for the purpose for which

According to the cash flow statement and other records examined by us and the information and explanations given to us, on an overall basis, fund raised on short term basis have, prima facie, not been used during the year for long term

According to information and explanation given to us, the Company has not issued any debentures during the year.

On the basis of our examination and according to the information and explanation given to us, no fraud, on or by the

For D. Khanna & Associates **Chartered Accountants** (Firm's Registration Number: 012917N) Sd/

> Deepak Khanna Partner Membership No. 092140 Jaipur, May 29, 2013

## BALANCE SHEET AS AT MARCH 31, 2013

Particu	ılars	Note No.	As at March 31, 2013	As at March 31, 2012
			(Rs. in Lacs)	(Rs. in Lacs)
Α	EQUITY AND LIABILITIES			
1	Shareholders' funds			
-	(a) Share capital	3	1,589.07	1,589.07
	(b) Reserves and surplus	4	47,203.82	42,970.62
		4	48,792.89	44,559.69
2	Non-current liabilities		40,752.05	44,000.00
2		5	2 017 50	2 209 17
	(a) Long-term borrowings	32	3,017.59 853.76	2,208.17 627.24
	(b) Deferred tax liabilities (net)			
	(c) Other long-term liabilities	7	959.82	2,071.63
	(d) Long-term provisions	8	1,263.72	1,118.82
			6,094.89	6,025.86
3	Current liabilities			
	(a) Short-term borrowings	9	24,857.79	29,606.97
	(b) Trade payables	6	9,095.46	12,250.01
	(c) Other current liabilities	10	3,120.99	2,579.59
	(d) Short-term provisions	11	1,193.49	1,157.61
			38,267.73	45,594.18
	TOTAL		93,155.51	96,179.73
			53,155.51	50,175.75
В	ASSETS			
1	Non-current assets			
	(a) Fixed assets			
	(i) Tangible assets	12(i)	9,616.65	8,179.56
	(ii) Intangible assets	12(ii)	214.37	184.17
	(iii) Capital work-in-progress	12(iii)	1,749.82	1,915.28
			11,580.84	10,279.01
	(b) Non-current investments	13	10,961.72	8,806.17
	(c) Long-term loans and advances	14	12,195.06	10,915.85
	(d) Other non-current assets	15	83.43	82.31
			34,821.05	30,083.34
2	Current assets			
	(a) Inventories	16	9,704.58	9,019.48
	(b) Trade receivables	17	36,121.55	43,526.78
	(c) Cash and cash equivalents	18	2,921.85	2,711.49
	(d) Short-term loans and advances	19	8,243.21	7,975.60
	(e) Other current assets	20	1,343.27	2,863.04
			58,334.46	66,096.39
	TOTAL		93,155.51	96,179.73
			55,155.51	50,175.75
С	SIGNIFICANT ACCOUNTING POLICIES AND NOTES ON FINANCIAL STATEMENTS	1 to 49		
As pe	r our report of even date attached	1.0.49		
For D	. Khanna & Associates	Fo	r and on behalf of the Boar	rd of Directors
	ered Accountants			
	stration No.012917N)			
···~8'		Sd/-	c,	d/-
		Ishwar Chand		ajendra Kumar Agarwal
۲ م				
Sd/-		Chairman	M	anaging Director & CEO
	ak Khanna			
Partn		C-1/	-	-l /
	bership No.092140	Sd/-		d/-
	: Jaipur	N.L. Nama		nkit Jhanjhari
Date	: May 29, 2013	AVP (Finance	& Accounts) Co	ompany Secretary

## PROFIT AND LOSS STATEMENT FOR THE YEAR ENDED MARCH 31, 2013

Particular	s
1	Revenue from operations (gross) Less: Excise duty Revenue from operations (net)
2	Other income
3	TOTAL REVENUE
4	<ul> <li>Expenses</li> <li>(a) Cost of materials consumed including errection</li> <li>(b) Changes in inventories of finished goods and work-in-progress</li> <li>(c) Employee benefits expense</li> <li>(d) Finance costs</li> <li>(e) Depreciation and amortisation expense</li> <li>(f) Other expenses</li> </ul>
	TOTAL EXPENSES
5	PROFIT BEFORE EXCEPTIONAL AND EXTRAORDINARY ITEMS AND TA
6	Exceptional items
7	PROFIT BEFORE EXTRAORDINARY ITEMS AND TAX
8	Extraordinary items
9	PROFIT BEFORE TAX
10	Tax expense: (a) Current tax expense for current year (b) MAT credit up to previous year (c) MAT credit current year (d) Net current tax expense (e) Deferred tax (f) Total tax expenses
11	PROFIT FOR THE YEAR
12.i 12.ii	Earnings per share (before extraordinary items) (of Re.1/- each) (in Re (a) Basic (b) Diluted Earnings per share (after extraordinary items) (of Re.1/- each) (in Rs.) (a) Basic (b) Diluted
13	SIGNIFICANT ACCOUNTING POLICIES AND NOTES ON FINANCIAL STATEMENTS
As per o	ur report of even date attached
	hanna & Associates
	ed Accountants
	tion No.012917N)
Place : Ja	rship No.092140

		For the year and a	For the year and d
	Note No.	For the year ended March 31, 2013	For the year ended March 31, 2012
	Note No.	(Rs. in Lacs)	
		(KS. III Lacs)	(Rs. in Lacs)
	21	66,970.30	71,729.14
	21	1,736.72	1,181.00
		65,233.58	70,548.14
		,	,
	22	898.71	109.78
		66,132.29	70,657.92
	23 (a)	44,844.50	49,072.44
ess	23 (b)	766.85	187.95
	24	5,286.89	4,254.43
	25	2,536.53	4,744.73
	12	886.21	677.27
	26	7,203.32	7,180.51
		61,524.30	66,117.33
ND TAX		4,607.99	4,540.59
		-	-
		4 607 00	4,540.59
		4,607.99	4,540.55
	27 (1)	75.76	_
	27(1)	75.70	
		4,683.75	4,540.59
		.,	,,,,,,,,,,,,,,,,,,,,,,,,,,,,,,,,,,,,,,,
		936.75	935.74
		-	(2,046.69)
		(936.75)	(908.47)
		0.00	(2,019.42)
		(226.52)	49.99
		226.52	(2,069.41)
		4,457.23	6,610.00
(in Rs.):	31		
		2.77	4.21
		2.76	4.16
n Rs.):	31		
		2.80	4.21
		2.80	4.16
	1 to 49		
	For	r and on behalf of the B	oard of Directors
	Sd/-		Sd/-
	Ishwar Chan	d Agarwal	Rajendra Kumar Agarwal
	Charles and		

Sd/-Sd/-N.L. Nama Ankit Jhanjhari AVP (Finance & Accounts) Company Secretary

Managing Director & CEO

Chairman

## CASH FLOW STATEMENT FOR THE YEAR ENDED MARCH 31, 2013

RTICULARS		the year ended March 31, 2013			
RITCULARS		(Rs. in Lacs)	IV	(Rs. in Lacs)	
CASH FLOW FROM OPERATING ACTIVITIES:		(		(	
Net profit before tax as per statement of profit and loss		4,607.99		4,540.59	
Adjusted for:					
Depreciation	886.21		677.27		
Amortisation	-		92.57		
Loss/(Profit) on sale/discard of fixed assets (net)	20.40		2.45		
Loss/(Profit) on sale/discard of investment (net)	-		5.96		
Interest expenses (net)	1,520.79		2,460.02		
Provision/(payment) for leave encashment/gratuity	40.89	2 5 7 2 20	(19.38)	2 220 02	
Provision for warranty expenses Operating Profit before working capital changes	104.01	2,572.30 <b>7,180.29</b>	10.04	3,228.93 7,769.52	
		7,180.25		7,705.52	
Adjusted for:	75.70				
Extraordinary items (gross)	75.76		-		
Less: Loss of fixed assets (WDV)	-	75.76	-		
Operating Profit after exceptional items but before working capital changes		7,256.05		7,769.52	
Adjusted for:					
Trade and other receivables	7,405.23		(5,792.34)		
Inventories	(685.10)		1,700.14		
Increase in other current liabilities/provisions	551.17		500.57		
Increase/(Decrease) in liabilities (long-term)	(1,111.81)		126.89		
Increase in loan and advances (long-term)	(1,279.21)		(4,679.82)		
Increase in loan and advances (short-term)	634.99		3,777.99		
Increase in other current assets	1,519.77		(1,460.81)		
Decrease in non-current assets	(1.12)		3.35		
Trade payables	(3,154.55)	3,879.37	44.76	(5,779.27	
Cash generated from operations		11,135.42		1,990.25	
Direct taxes paid (including TDS)		(901.59)		(687.89	
Net cash from / (used in) operating activities		10,233.83		1,302.36	
CASH FLOW FROM INVESTING ACTIVITIES:				1,001.00	
Purchase of fixed assets		(2,378.12)		(2,367.27	
Purchase of investments		(2,155.55)		(308.99	
Sales of fixed assets		20.12		15.3	
		20.12			
Sale/Deduction of investment		-		104.04	
Interest received		1,897.49		1,661.49	
Deferred expenses		-		-	
Net cash from / (used in) investing activities		(2,616.06)		(895.36	
CASH FLOW FROM FINANCING ACTIVITIES:					
Short term loans (Net)		(4,749.18)		(83.14	
Long term loans (Net)		809.42		2,312.94	
Increase/Decrease in share capital, share premium and warrants		-		997.50	
Subsidy received		110.22		118.82	
Dividend paid (including dividend tax)		(189.80)		(190.27	
Interest paid		(3,388.07)		(4,103.42	
Net cash from / (used in) financing activities		(7,407.41)		(947.57	
Net increase/(decrease) in cash and cash equivalents (A+B+C)		210.36		(540.57	
Opening balance of cash and cash equivalents		2,711.49		3,252.06	
Closing balance of cash and cash equivalents		2,921.85		2,711.49	

### COMPONENTS OF CASH & CASH EQUIVALENTS Cash on hand Balances with banks: In current account In fixed deposits Notes : 1) Figures in bracket indicates cash outflow. 2) Previous year figures have been regrouped wherever necessary to confi

### As per our report of even date For D. Khanna & Associates

PARTICULARS

Chartered Accountants (Registration No.012917N)

### Sd/-

**Deepak Khanna** Partner Membership No.092140 Place : Jaipur Date : May 29, 2013



	As at		As at
March	31, 2013		March 31, 2012
(Rs	. in Lacs)		(Rs. in Lacs)
	20.94		17.29
	2010 1		17125
	389.55		467.56
	,511.36		2,226.64
2	,921.85		2,711.49
 For and on beha	lf of the	Board of Dire	ectors
Sd/-		Sd/-	
Ishwar Chand Agarwal		Rajendra Kur	nar Agarwal
Chairman		Managing Di	rector & CEO
Sd/-		Sd/-	

N.L. NamaAAVP (Finance & Accounts)0

Sd/-Ankit Jhanjhari Company Secretary



## SIGNIFICANT ACCOUNTING POLICIES AND NOTES ON FINANCIAL STATEMENTS

### 1 Corporate information:

Genus Power Infrastructures Limited (referred to as "Genus" or the "Company") is primarily engaged in the business of smart metering solutions distribution transformer metering system, smart street lighting system, inverters, on-line UPS, batteries and transformers and undertaking 'Engineering, Construction and Contracts' projects in Power Distribution & Transmission Sector, on turnkey basis

### 2 Significant accounting policies:

### (I) Basis of preparation of financial statements:

The financial statements have been prepared on the basis of a going concern concept and under the historical cost convention, the Company adopts accrual basis in preparation of its accounts to comply in all material aspects with applicable accounting principles in India, the Accounting Standards prescribed by the Companies (Accounting Standards) Rules, 2006 (as amended) and the relevant provisions of the Companies Act, 1956. The accounting policies have been consistently applied by the Company and are in consonance with those in use in the previous year except where newly issued accounting standard is initially adopted or a revision to an existing accounting standard requires a change in accounting policies hitherto in use.

### (II) Use of estimates:

The preparation of financial statements in conformity with the generally accepted accounting principles requires estimates and assumption to be made that affect the reported amounts of the assets and liabilities on the date of financial statements and the reported amounts of revenues and expenses during the reporting period. Although these estimates are based upon management's best knowledge of current events and actions, actual results could differ from these estimates. Differences between actual results and estimates are recognized in the period in which the results get materialized

### (III) Revenue recognitions:

Revenue is recognized to the extent it is probable that the economic benefits will flow to the Company and the revenues can be reliably measured. In respect of sale of goods, revenue is recognized on dispatch of goods to customers. In respect of construction contracts/installation works, revenue is recognized progressively on the basis of proportionate completion method. Other income, together with related tax credits and expenditures, are accounted for on accrual basis.

### (IV) Fixed assets:

Fixed assets are stated at cost, less accumulated depreciation. Cost comprises the purchase price and any directly attributable cost of bringing the assets to its working condition for its intended use. Cenvat credit on capital goods is accounted for by reducing the cost of capital goods except the Company's Haridwar units.

### (V) Depreciation:

Depreciation on fixed assets is provided on straight-line basis at the rate and in the manner specified in Schedule XIV of the Companies Act, 1956. Individual assets, cost of which doesn't exceed Rs.5,000/- each are depreciated in full in the year of purchase.

### (VI) Foreign currency transactions:

Transactions in foreign currencies are translated to the reporting currency based on the exchange rate on the date of transaction Foreign currency denominated receivables and liabilities outstanding as at the year-end are reported using the closing-date rates. All exchange differences arising on settlement/ reinstatement of foreign currency transactions are included in the statement of profit and loss, except in cases where they relate to the acquisition of fixed assets acquired from outside India, which are adjusted in the cost of the corresponding assets. The forward exchange contracts are not held for trading or speculation. The premium or discount arising on entering into such contracts are amortized over the life of contracts and exchange difference arising on such contracts is recognized in the statement of profit and loss.

### (VII) Investments:

Investments that are readily realizable and intended to be held for not more than a year are classified as current investments. All other investments are classified as long term investments. Long-term investments are stated at cost. Provision for diminution in the value of long-term investment i made only if such a decline is other than temporary in the opinion of the management.

### (VIII) Inventories:

Items of inventories are measured at lower of cost or net realizable value. Cost of inventories comprises of cost of purchase, cost of conversion and other cost incurred in bringing them to their present location and condition.

### (IX) Borrowing Costs:

Borrowing costs are recognized as expenses in the period in which they are incurred except for borrowings for acquisition of qualifying assets which are capitalized up to the date, the asset is ready for its intended use.

### (X) Sales and services:

Sales include sale of goods, sale of scrap, service charges, installation charges, construction contract revenue, excise duty and cess but exclude sales tax and VAT.

### (XI) Deferred revenue expenditure:

Deferred revenue expenditure is amortized over a period of three to five years based on their estimated life of benefits.

### (XII) Employee benefits:

Company's contributions to recognized provident fund are charged to the statement of profit and loss on accrual basis. Gratuity is charged to the statement of profit and loss on the basis of actuarial valuation as at year end. Leave encashment benefits to eligible employees has been ascertained on actuarial basis and provided for. Actuarial gain/loss in respect of the same is charged to the statement of profit and loss.

### (XIII) Provision for current income tax and deferred tax:

Provision for current tax is made, which is likely to arise on the results for the year at the current rate of tax in accordance with the provisions of ncome Tax Act, 1961. Deferred income tax resulting from "timing difference" between book and taxable profit is accounted for using the tax rate and laws that have been enacted or substantively enacted as on the balance sheet date. Deferred tax assets is recognized and carried forward only to the extent that there is a reasonable certainty that the assets will be realized in future.

### (IVX) Provisions, contingent liabilities and contingent assets:

Provisions involving substantial degree of estimation in measurement are recognized when there is a present obligation as a result of past events and it is probable that there will be an outflow of resources. Contingent liabilities are not recognized but are disclosed in notes to the accounts. Contingent assets are neither recognized nor disclosed in the financial statement.

### (VX) Impairment of assets:

The carrying amount of assets is reviewed periodically for any indication of impairment based on internal/ external factors. An impairment loss is recognized wherever the carrying amount of an asset exceeds its recoverable amount. The recoverable amount is the greater of the assets net selling price and value in use. In assessing value in use, the estimated future cash flows are discounted to their present value at the weighted average cost of capital. Post impairment, depreciation is provided on the revised carrying value of the assets over its remaining useful life.

### (VIX) Export benefits:

Export benefits under Duty Exemption Pass Book and/or Duty Draw Back Scheme received by the Company against exports made by it are recognized on accrual basis

### 3 Share capital

Particulars	As at March 3	31, 2013	As at March 3	1, 2012
Particulars	No of Shares	(Rs. in Lacs)	No of Shares	(Rs. in Lacs)
Authorised:				
Equity shares of Re.1/- each	181,600,000	1,816.00	181,600,000	1,816.00
Redeemable preference shares of Rs.100/- each	504,000	504.00	504,000	504.00
Issued, subscribed and paid up:				
Equity shares of Re.1/- each fully paid up	158,906,820	1,589.07	158,906,820	1,589.07
	158,906,820	1,589.07	158,906,820	1,589.07

### (II) Reconcilliation of shares outstanding at the beginning and end of reporting period:

### Particulars

(i) At the beginning of the period (ii) Issued during the Period (iii) Outstanding at the end of the period

### (III) Terms/ Rights attached to equity shares:

The Company has only one class of equity shares having par value of Re.1 per share. Each holder of equity shares is entitled to one vote per share. The Company declares and pays dividends in Indian rupees. The dividend proposed by the Board of Directors is subject to the approval of the shareholders in the ensuing Annual General Meeting. In the event of liquidation of the Company, the holders of equity shares will be entitled to receive remaining assets of the Company, after distribution of preferential amounts. The distribution will be in proportion to the number of equity shares held by the shareholders.

### (IV) Details of shareholders holding more than 5% share in the Company

Equity shares: (i) Vivekshil Dealers Private Limited

### (V) Shares reserved for issue under options:

The Company has reserved issuance of 79,45,000 (Previous Year: Nil) Equity Shares of Re.1/- each for offering to eligible employees of the Company under Employees Stock Option Scheme (ESOS-2012). During the year, the Company has granted 23,97,600 (Previous Year: Nil) stock options to the eligible employees, which includes 18,15,600 stock options at a price of Rs.13.30 per stock option and 5,82,000 stock options at a price of Rs.11.80 per stock option. The said price was the latest available closing price, prior to the date of the meeting of the Compensation Committee in which options were granted, on the stock exchange having higher trading volume. The options would vest over a maximum period of 6 years or such other period as may be decided by the Compensation Committee from the date of grant based on specified criteria. The compensation committee of the board evaluates the performance and other criteria of employees and approves the grant of options. These options yest with employees over a pecified period subject to fulfillment of certain conditions. Upon vesting, employees are eligible to apply and secure allotment of Company's shares at a price determined on the date of grant of options. No shares have been vested as on March 31, 2013. The annexure to the Directors' Repor aving disclosures in respect of ESOS-2012 shall be treated as an annexure to these accounts.



As at Marc	h 31, 2013	As at Marc	h 31, 2012
No of Shares	(Rs. in Lacs)	No of Shares	(Rs. in Lacs)
158,906,820	1,589.07	151,906,820	1,519.07
-	-	7,000,000	70.00
158,906,820	1,589.07	158,906,820	1,589.07

As at Marc	ch 31, 2013	As at Marc	h 31, 2012
Number of shares held	% holding in that class of shares	Number of shares held	% holding in that class of shares
16,846,788	10.60	14,514,170	9.13

Reserves and surplus:				
			As at	As at
Particulars			March 31, 2013	March 31, 2012
			(Rs. in Lacs)	(Rs. in Lacs)
Capital reserve				
i) Opening balance			1,129.20	1,010.38
ii) Add: Additions during the year			110.22	118.82
iii) Closing balance			1,239.42	1,129.20
			500.00	500.00
Capital redemption reserve			500.00	500.00
ecurities premium reserve				
i) Opening balance			16,486.98	15,226.98
ii) Add : Premium on shares issued during the year			-	1,260.00
iii) Closing balance			16,486.98	16,486.98
Debenture redemption reserve				
i) Opening balance				1,000.00
ii) Less: Transferred to general reserve			-	(1,000.00)
iii) Closing balance			-	(1,000.00)
			-	-
General reserve				
i) Opening balance			1,506.00	506.00
iii) Add: Transfer from debenture redemption reserve				1,000.00
iv) Closing balance			1,506.00	1,506.00
,			_,_ 00.00	_,000.00
oreign currency translation reserve				
i) Opening balance			(85.13)	-
ii) Add : Foreign currency translation during the year			(149.56)	(85.13)
iii) Closing balance			(234.69)	(85.13)
				(222.27)
urplus / (Deficit) in statement of profit and loss				
i) Opening balance			23,433.57	17,015.85
ii) Add: Profit / (Loss) for the year			4,457.23	6,610.00
iii) Less: Appropriations				
(a) Dividends proposed to be distributed to equity shareholder	ers (Re.0.10 per share)		(158.91)	(158.91)
(b) Tax on dividend			(25.78)	(25.78)
(c) Dividends paid to equity shareholders related to previous y	year (Re.0.10 per shar	e)	-	(7.00)
(d) Tax on dividend			-	(0.59)
(e) Transferred to general reserve			-	-
iv) Closing balance			27,706.11	23,433.57
OTAL			47,203.82	42,970.62
ong-term borrowings:				
	Non-currer	nt portion	Current ma	aturities
Particulars	As at	As at	As at	As at
	March 31, 2013	March 31, 2012	March 31, 2013	March 31, 2012
	(Rs. in Lacs)	(Rs. in Lacs)	(Rs. in Lacs)	(Rs. in Lacs)
ecured:				
erm loans from banks [Refer Note 1 below]	2,967.85	2,148.62	609.16	460.04
/ehicle loans [Refer Note 2 below]	49.74	59.55	54.06	59.24
OTAL	2 017 50	0 000 47	663.22	519.28
OTAL	3,017.59	2,208.17	003.22	
Notes: 1) Term Loan (ECB i.e. External Commercial Borrowings) of Rs.3: entire fixed assets of Company's Jaipur Unit-II situated at Plot N Jnit–II situated at Plot No.9, Sector-2, SIDCUL, Haridwar, (Utta	577.01 lac (Previous ) No.SP-1-2317, Ramch	/ear: Rs.2557.82 lac) andpura, Sitapura e	) is secured by first excl xtension, Jaipur (Rajas	usive charge on the than) and Haridwar
Notes: 1) Term Loan (ECB i.e. External Commercial Borrowings) of Rs.3. Intire fixed assets of Company's Jaipur Unit-II situated at Plot N	577.01 lac (Previous ) No.SP-1-2317, Ramch arakhand) including in m State Bank of Indi d other fixed assets c of some of the Directo iies is secured by way	Year: Rs.2557.82 lac, andpura, Sitapura e nmovable propertie a are secured by e f the Haridwar Unit rs of the Company. of hypothecation o	) is secured by first excl xtension, Jaipur (Rajas s, present and future a quitable mortgage on I of the Company and f the vehicles financed	usive charge on the than) and Haridwar acquired out of ECB all the immovable d second charge or
Notes: 1) Term Loan (ECB i.e. External Commercial Borrowings) of Rs.3: entire fixed assets of Company's Jaipur Unit-II situated at Plot N Jnit–II situated at Plot No.9, Sector-2, SIDCUL, Haridwar, (Utta ind personal guarantees of promoter directors. Rupee Term loans of Rs.Nil (Previous Year: Rs.50.84 lac) fror properties, hypothecation of movable plant and machinery and tocks and book debts of the Company and personal guarantee of 2) Vehicle loans from banks and non banking financial compan inance scheme. 3) Interest on ECB will be paid at 6 month USD Libor + 280 BPS p	577.01 lac (Previous ) No.SP-1-2317, Ramch arakhand) including in m State Bank of Indi d other fixed assets c of some of the Directo iies is secured by way	Year: Rs.2557.82 lac, andpura, Sitapura e nmovable propertie a are secured by e f the Haridwar Unit rs of the Company. of hypothecation o	) is secured by first excl xtension, Jaipur (Rajas s, present and future a quitable mortgage on I of the Company and f the vehicles financed	usive charge on the than) and Haridwar acquired out of ECB all the immovable d second charge or
Notes: 1) Term Loan (ECB i.e. External Commercial Borrowings) of Rs.3: entire fixed assets of Company's Jaipur Unit-II situated at Plot N Jnit–II situated at Plot No.9, Sector-2, SIDCUL, Haridwar, (Utta ind personal guarantees of promoter directors. Rupee Term loans of Rs.Nil (Previous Year: Rs.50.84 lac) fror properties, hypothecation of movable plant and machinery and tocks and book debts of the Company and personal guarantee of 2) Vehicle loans from banks and non banking financial compan inance scheme. 3) Interest on ECB will be paid at 6 month USD Libor + 280 BPS p 4). Maturity cycle, is as follows:-	577.01 lac (Previous ) No.SP-1-2317, Ramch arakhand) including in m State Bank of Indi d other fixed assets c of some of the Directo iies is secured by way	Year: Rs.2557.82 lac, andpura, Sitapura e nmovable propertie a are secured by e f the Haridwar Unit rs of the Company. of hypothecation o (Libor to be reset qu	) is secured by first excl xtension, Jaipur (Rajas s, present and future a equitable mortgage on I of the Company and f the vehicles financed narterly).	usive charge on the than) and Haridwar acquired out of ECB all the immovable d second charge or
Notes: 1) Term Loan (ECB i.e. External Commercial Borrowings) of Rs.3: entire fixed assets of Company's Jaipur Unit-II situated at Plot N Jnit–II situated at Plot No.9, Sector-2, SIDCUL, Haridwar, (Utta ind personal guarantees of promoter directors. Rupee Term loans of Rs.Nil (Previous Year: Rs.50.84 lac) fror properties, hypothecation of movable plant and machinery and tocks and book debts of the Company and personal guarantee of 2) Vehicle loans from banks and non banking financial compan inance scheme. 3) Interest on ECB will be paid at 6 month USD Libor + 280 BPS p 4). Maturity cycle, is as follows:-	577.01 lac (Previous ) No.SP-1-2317, Ramch arakhand) including in m State Bank of Indi d other fixed assets c of some of the Directo iies is secured by way	Year: Rs.2557.82 lac, andpura, Sitapura e movable propertie a are secured by e f the Haridwar Unit rs of the Company. of hypothecation o (Libor to be reset qu ECB	) is secured by first excl xtension, Jaipur (Rajas s, present and future a equitable mortgage on 1 of the Company and f the vehicles financed marterly). <b>Vehicle Ioans</b>	usive charge on the than) and Haridwar acquired out of ECB all the immovable d second charge or
Notes: 1) Term Loan (ECB i.e. External Commercial Borrowings) of Rs.3: entire fixed assets of Company's Jaipur Unit-II situated at Plot N Jnit–II situated at Plot No.9, Sector-2, SIDCUL, Haridwar, (Utta ind personal guarantees of promoter directors. Rupee Term loans of Rs.Nil (Previous Year: Rs.50.84 lac) fror properties, hypothecation of movable plant and machinery and tocks and book debts of the Company and personal guarantee of 2) Vehicle loans from banks and non banking financial compan inance scheme. 3) Interest on ECB will be paid at 6 month USD Libor + 280 BPS p 4). Maturity cycle, is as follows:- Maturity cycle	577.01 lac (Previous ) No.SP-1-2317, Ramch arakhand) including in m State Bank of Indi d other fixed assets c of some of the Directo iies is secured by way	Year: Rs.2557.82 lac, andpura, Sitapura e movable propertie a are secured by e f the Haridwar Unit rs of the Company. of hypothecation o (Libor to be reset qu <u>ECB</u> (Rs. in Lacs)	) is secured by first excl xtension, Jaipur (Rajas s, present and future a equitable mortgage on 1 of the Company and f the vehicles financed arterly). <u>Vehicle Ioans (Rs. in Lacs)</u>	usive charge on the than) and Haridwar acquired out of ECB all the immovable d second charge or
Notes: 1) Term Loan (ECB i.e. External Commercial Borrowings) of Rs.3: entire fixed assets of Company's Jaipur Unit-II situated at Plot N Jnit–II situated at Plot No.9, Sector-2, SIDCUL, Haridwar, (Utta ind personal guarantees of promoter directors. Rupee Term loans of Rs.Nil (Previous Year: Rs.50.84 lac) fror properties, hypothecation of movable plant and machinery and tocks and book debts of the Company and personal guarantee of 2) Vehicle loans from banks and non banking financial compan inance scheme. 3) Interest on ECB will be paid at 6 month USD Libor + 280 BPS p 4). Maturity cycle, is as follows:- Maturity cycle Maturity up to 31.3.2014	577.01 lac (Previous ) No.SP-1-2317, Ramch arakhand) including in m State Bank of Indi d other fixed assets c of some of the Directo iies is secured by way	Year: Rs.2557.82 lac, andpura, Sitapura e movable propertie a are secured by e f the Haridwar Unit rs of the Company. of hypothecation o (Libor to be reset qu <u>ECB</u> (Rs. in Lacs) 609.16	) is secured by first excl xtension, Jaipur (Rajas s, present and future a quitable mortgage on t-1 of the Company and f the vehicles financed arterly). <u>Vehicle loans (Rs. in Lacs)</u> 54.06	usive charge on the than) and Haridwar acquired out of ECE all the immovable d second charge or
Notes: 1) Term Loan (ECB i.e. External Commercial Borrowings) of Rs.3: entire fixed assets of Company's Jaipur Unit-II situated at Plot N Jnit–II situated at Plot No.9, Sector-2, SIDCUL, Haridwar, (Utta nd personal guarantees of promoter directors. Rupee Term loans of Rs.Nil (Previous Year: Rs.50.84 lac) fror properties, hypothecation of movable plant and machinery and tocks and book debts of the Company and personal guarantee of 2) Vehicle loans from banks and non banking financial compan inance scheme. 3) Interest on ECB will be paid at 6 month USD Libor + 280 BPS p 4). Maturity cycle, is as follows:- Maturity up to 31.3.2014 Maturity up to 31.3.2015	577.01 lac (Previous ) No.SP-1-2317, Ramch arakhand) including in m State Bank of Indi d other fixed assets c of some of the Directo iies is secured by way	Year: Rs.2557.82 lac, andpura, Sitapura e movable propertie a are secured by e f the Haridwar Unit rs of the Company. of hypothecation o (Libor to be reset qu (Libor to be reset qu (Rs. in Lacs) 609.16 717.94	) is secured by first excl xtension, Jaipur (Rajas s, present and future a equitable mortgage on t-1 of the Company and f the vehicles financed arterly). <u>Vehicle loans (Rs. in Lacs)</u> 54.06 24.38	usive charge on the than) and Haridwa acquired out of ECE all the immovable d second charge or

6	Trade payables:
-	
	Particulars
	Total outstanding dues of micro and small enterprises
	Total outstanding dues of melo did shall encerprises
	TOTAL
7	Other long-term liabilities:
,	otter long term labilities.
	Particulars
	Trade/security deposits received
	Retention from vendor
	Others
	TOTAL
8	Long-term provisions:
	Particulars
	Provision for gratuity (net) [Refer Note 41]
	Provision for leave encashment [Refer Note 41]
	Provision for warranty [Refer Note 40] TOTAL
9	Short-term borrowings:
	Particulars
	Secured:
	Cash credit and working capital loans from banks [Refer Note 1 be
	Foreign currency loans (buyer credit and FCNR-B) from banks [Ref Unsecured:
	Loans from financial institution (commercial paper)
	Bill discounting and short-term loans
	TOTAL Notes:
	<ul><li>(1) Cash credit, working capital loans and foreign currency I</li></ul>
	arrangement from Bank of Baroda, State Bank of India, Punjab I
	Import Bank of India and State Bank of Mysore are secured by w future, on first pari passu basis, and collateral security by way of
	and equitable mortgage of properties on pari-passu basis situate
	further secured by personal guarantee of some of the promoter d
10	Other surrent lishilities
10	Other current liabilities:
	Particulars
	Current maturities of long-term debts
	Interest accrued but not due on borrowings
	Advance from customers
	Unpaid/unclaimed dividend
	Outstanding liabilities Statutory Payables (PF/ESI/Cenvat/TDS/VAT, etc.)
	Payables on purchase of capital assets
	Others payables (Salary, etc.)
	TOTAL
11	Short-term provisions:
	Particulars
	Provision for bonus
	Provision for proposed equity dividend
	Provision for tax on proposed dividend Provision for tax
	TOTAL



	As at	As at
	March 31, 2013	March 31, 2012
	(Rs. in Lacs)	(Rs. in Lacs)
	23.60	65.53
	9,071.86	12,184.48
	9,095.46	12,250.01
	•	
	As at	As at
	March 31, 2013	March 31, 2012
	(Rs. in Lacs)	(Rs. in Lacs)
	26.82	32.17
	933.00	621.84
	-	1,417.62
	959.82	2,071.63
	As at	As at
	March 31, 2013	March 31, 2012
	(Rs. in Lacs)	(Rs. in Lacs)
	-	8.91
	173.64	123.84
	1,090.08	986.07
	1,263.72	1,118.82
	As at	As at
	March 31, 2013	March 31, 2012
	(Rs. in Lacs)	(Rs. in Lacs)
elow]	13,839.16	20,494.48
efer Note 1 below]	9,518.55	6,116.86
	-	2,500.00
	1,500.08	495.63
	24,857.79	29,606.97

ncy loans of Rs.23,357.71 lac (Previous Year: Rs.26,611.34 lac) under consortium jab National Bank, IDBI Bank Ltd, State Bank of Bikaner and Jaipur, Axis Bank, Export by way of hypothecation of stocks and book debts of the Company, both present and y of 1st Pari-passu charges on the entire unencumbered fixed assets of the Company uated at SPL-3 & SPL-2A, Sitapura, Jaipur and Plot No.12, Sector-4, IIE Haridwar and ter directors and others.

As at	As at
March 31, 2013	March 31, 2012
(Rs. in Lacs)	(Rs. in Lacs)
663.22	519.28
73.48	43.27
305.06	222.34
23.23	28.34
1,369.67	942.94
356.33	346.54
66.42	179.37
263.58	297.51
3,120.99	2,579.59

As at	As at
March 31, 2013	March 31, 2012
(Rs. in Lacs)	(Rs. in Lacs)
72.05	37.18
158.91	158.91
25.78	25.78
936.75	935.74
1,193.49	1,157.61

Genus	
energizing lives	

			Gross Block	ck			Accumulated Depreciation	preciation		Net I	Net Block
10200	Docreintion	Balance			Balance	Balance			Balance	Balance	Balance
הכזר		as at	Additions	Disposals	as at	as at	Additions	Disposals	as at	as at	as at
		April 01, 2012			March 31, 2013	April 01, 2012			March 31, 2013	March 31, 2013	March 31, 2012
Ξ	(i) Tangible assets										
	(a) Land-leasehold	1,035.77		,	1,035.77					1,035.77	1,035.77
	(b) Factory buildings	2,860.85	834.49		3,695.34	478.31	96.33		574.64	3,120.70	2,382.54
	(c) Plant and equipment	4,680.80	1,022.58	152.40	5,550.98	1,954.19	408.46	117.84	2,244.81	3,306.17	2,726.61
	(d) Furniture and fixtures	163.95	49.69		213.64	30.51	63.21		93.72	119.92	133.44
	(e) Vehicles	640.90	49.89	15.78	675.01	278.29	56.42	10.03	324.68	350.33	362.61
	(f) Office equipment	138.62	25.66	0.17	164.11	15.95	16.84		32.79	131.32	122.67
	(g) Wind power projects	703.00	1	1	703.00	248.24	37.12	ı	285.36	417.64	454.76
	(h) Computer	369.50	43.09	0.12	412.47	158.32	60.38	0.08	218.62	193.85	211.18
	(i) Dies and moulds	874.02	305.69		1,179.71	124.04	114.72		238.76	940.95	749.98
	Total (A)	11,467.41	2,331.09	168.47	13,630.03	3,287.85	853.48	127.95	4,013.38	9,616.65	8,179.56
(ii)	Intangible assets										
	(a) Computer software	200.56	62.93		263.49	16.39	32.73		49.12	214.37	184.17
	Total (B)	200.56	62.93		263.49	16.39	32.73		49.12	214.37	184.17
	Total (A+B)	11,667.97	2,394.02	168.47	13,893.52	3,304.24	886.21	127.95	4,062.50	9,831.02	8,363.73
	Previous year	10,200.65	1,494.13	26.81	11,667.97	2,635.96	677.27	8.99	3,304.24	8,363.73	
(iii)	(iii) Capital work- in-progress	1.915.28	662.93	828.39	1.749.82					1.749.82	1.915.28

Line Termin, Unquicked, Other than Trade and At Cost)         March 31, 2013         March 32, 2013           Particulars         (Bit, in Las)         (Bit, in La	(		
Insettment is equily instruments: (a) Subdiating (controlled special purpose entity): (b) Alsociaties: (c) Subdiating (controlled special purpose entity): (c) Genus Paper & Boards Limited (c) Genus Year : 65,00,000 Equity Shares Re.1/- each fully paid up) (c) Virtuous Infra Limited (c) Genus Year : 65,000 Equity Shares of Re.10/- each fully paid up) (c) Virtuous Infra Limited (c) Genus Year : 65,000 Equity Shares of Re.10/- each fully paid up) (c) Wirtuous Vear : 65,000 Equity Shares of Re.10/- each fully paid up) (c) Genus Year : 65,000 Equity Shares of Re.10/- each fully paid up) (c) Genus Year : 65,000 Equity Shares of Re.10/- each fully paid up) (c) Genus Year : 60,000 Equity Shares of Re.10/- each fully paid up) (c) Genus Year : 60,000 Equity Shares of Re.10/- each fully paid up) (c) Genus Year : 60,000 Equity Shares of Re.10/- each fully paid up) (c) Virtuous Urja Limited (c) Genus Year : 60,000 Equity Shares of Re.10/- each fully paid up) (c) Virtuous Urja Limited (c) Const Vertures: (c) Genus Year : 60,000 Equity Shares of Re.10/- each fully paid up) (c) Const Vertures: (c) Const Vert	Particulars		March 31
(a) Subidiary (controlled spacial purpose entry):       (b) Genus Paper & Boards Limited       5.00         (b) Ansociates:       (c) Gouto Equity Shares Re: 1/- each fully paid up)       (c) Foreina Paper Products Limited       5,195.00         (c) Consus Paper Products Limited       (c) Gouto Equity Shares Re: 1/- each fully paid up)       (c) Foreina Paper Products Limited       3.80         (c) Witcous Infa Limited       (c) Status Paper Products Limited       3.80       3.80         (c) Witcous Vear: 15.00 Could Equity Shares Re: 1/- each fully paid up)       (c) Witcous Vear: 3.80.00 Equity Shares of Re: 10/- each fully paid up)       (c) Witcous Vear: 3.80.00 Equity Shares of Re: 10/- each fully paid up)       (c) Witcous Vear: 3.80.00 Equity Shares of Re: 10/- each fully paid up)       (c) Witcous Vear: 4.3.35 Equity Shares of Re: 10/- each fully paid up)       (c) Witcous Vear: 3.35 Equity Shares of Re: 10/- each fully paid up)       (c) Witcous Vear: 3.35 Equity Shares of Re: 10/- each fully paid up)       (c) Witcous Vear: 3.35 Equity Shares of Re: 10/- each fully paid up)       (c) Witcous Vear: 3.35 Equity Shares of Re: 10/- each fully paid up)       (c) Witcous Vear: 3.35 Equity Shares of Re: 10/- each fully paid up)       (c) Witcous Vear: 3.35 Equity Shares of Re: 10/- each fully paid up)       (c) Witcous Vear: 3.35 Equity Shares of Re: 10/- each fully paid up)       (c) Witcous Vear: 3.35 Equity Shares of Re: 10/- each fully paid up)       (c) Witcous Vear: 3.35 Equity Shares of Re: 10/- each fully paid up)       (c) Witcous Vear: 3.35 Equity Shares of Re: 10/- each fully paid up)       (c) Witcous Vear: 3.35 Equity Shares of Re: 1		(Rs. in Lacs)	(Rs.
(1) Cerrus Paper & Boards Limited       5.00         (b) Advocatives       5.195.00         (c) Advocatives       5.100/- each fully paid up)         (Previous Year: 38,000 Equity Shares of Rs.10/- each fully paid up)       600.00         (Previous Year: 38,000 Equity Shares of Rs.10/- each fully paid up)       600.00         (Previous Year: 38,300 Equity Shares of Rs.10/- each fully paid up)       600.00         (Previous Year: 39,305 Equity Shares of Rs.10/- each fully paid up)       600.00         (Previous Year: 32,795.00 Equity Shares of Rs.10/- each fully paid up)       600.00         (Previous Year: 32,795.00 Equity Shares of Rs.10/- each fully paid up)       715.00         (Previous Year: 32,795.00 Equity Shares of Rs.10/- each fully paid up)       715.00         (Previous Year: 32,795.00 Equity Shares of Rs.10/- each fully paid up)       715.00         (Previous Year: 32,795.00 Equity Shares of Rs.10/- each fully paid up)       714.88.00         (Previous Year: 32,800 Critiany Shares of S 0.50.00       72.795.00         (R) Grenter Mags food Park Private United       2.00	Investment in equity instruments:		
(5,00,000 Equity Shares Re.1/- each fully paid up) (Previous Year: 5,00,000 Equity Shares Re.1/- each fully paid up)5,195.00(b) Associates: (1) Genus Paper Products United (16,600,0000 Equity Shares Re.1/- each fully paid up) (Previous Year: 36,000 Equity Shares of Rs.10/- each fully paid up) (Previous Year: 38,000 Equity Shares of Rs.10/- each fully paid up) (Previous Year: 38,000 Equity Shares of Rs.10/- each fully paid up) (Previous Year: 38,000 Equity Shares of Rs.10/- each fully paid up) (Previous Year: 38,000 Equity Shares of Rs.10/- each fully paid up) (Previous Year: 38,000 Equity Shares of Rs.10/- each fully paid up) (Previous Year: 38,000 Equity Shares of Rs.10/- each fully paid up) (Previous Year: 38,000 Equity Shares of Rs.10/- each fully paid up) (Previous Year: 30,000 Equity Shares of Rs.10/- each fully paid up) (Previous Year: 30,200 Equity Shares of Rs.10/- each fully paid up) (Previous Year: 30,200 Equity Shares of Rs.10/- each fully paid up) (Previous Year: 30,200 Equity Shares of SS.10/- each fully paid up) (Previous Year: 30,200 Equity Shares of SS.10/- each fully paid up) (Previous Year: 30,200 Equity Shares of SS.10/- each fully paid up) (Previous Year: 30,200 Equity Shares of SS.10/- each fully paid up) (Previous Year: 30,200 Equity Shares of SS.10/- each (10) Could Stares of SS.10/- each fully paid up) (Previous Year: 30,200 Equity Shares of SS.10/- each (10) Could Stares of SS.10/- each fully paid up) (Previous Year: 30,200 Equity Shares of SS.10/- each fully paid up) (Previous Year: 30,200 Equity Shares of SS.10/- each fully paid up) (Previous Year: 30,200 Equity Shares of SS.10/- each fully paid up) (Previous Year: 30,200 Equity Shares of SS.10/- each fully paid up) (Previous Year: 30,200 Equity Shares of SS.10/- each fully paid up) (Previous Year: 30,200 Equity Shares of SS.10/- each fully paid up) (Previous Year: 30,200 Equity	(a) Subsidiary (controlled special purpose entity):		
(Previous Year : 50,000 Equity Shares Re.1/- each fully paid up)       5,195.00         (1) Genus Paper Products Limited       5,195.00         (2) Virtuous Infra Limited       3.80         (38,000,000 Equity Shares Re.1/- each fully paid up)       3.80         (38,000,200 Equity Shares of Re.10/- each fully paid up)       3.80         (38,000, Equity Shares of R.10/- each fully paid up)       600.00         (Previous Year : 38,000 Equity Shares of R.10/- each fully paid up)       600.00         (Previous Year : 39,355 Equity Shares of R.10/- each fully paid up)       600.00         (Previous Year : 39,355 Equity Shares of R.10/- each fully paid up)       600.00         (Previous Year : 30,355 Equity Shares of R.10/- each fully paid up)       75.00         (Previous Year : 20,75.00 Equity Shares of R.10/- each fully paid up)       175.00         (Previous Year : 30,75.00 Equity Shares of R.10/- each fully paid up)       11.68.00         (80,67.586 Equity Shares of R.10/- each fully paid up)       11.68.00         (80,67.586 Equity Shares of R.10/- each fully paid up)       11.68.00         (9000 Crinary Shares of S.10/- each fully paid up)       11.68.00         (9000 Crinary Shares of R.10/- each fully paid up)       11.68.00         (9000 Crinary Shares of R.10/- each fully paid up)       11.68.00         (9000 Crinary Shares of R.10/- each fully paid up)       2.00      <	(1) Genus Paper & Boards Limited	5.00	
(b) Associates:       5,195.00         (1) Genus Sparr Foducts Limited       5,195.00         (2) Victuous Infra Limited       3.80         (38,000 Equity Shares 6 R.10/- each fully paid up)       3.80         (14,000 Equity Shares 6 R.10/- each fully paid up)       600.00         (16,000,000 Equity Shares 6 R.10/- each fully paid up)       600.00         (16,000,000 Equity Shares 6 R.10/- each fully paid up)       600.00         (17,010,000 Equity Shares 6 R.10/- each fully paid up)       600.00         (18,000 Equity Shares 6 R.10/- each fully paid up)       600.00         (17,010,000 Equity Shares 6 R.10/- each fully paid up)       700.00         (17,010,000 Equity Shares 6 R.10/- each fully paid up)       715.00         (10,010,000 Equity Shares 6 R.10/- each fully paid up)       715.00         (10,010,000 Equity Shares 6 R.10/- each fully paid up)       715.00         (10,010,000 Equity Shares 6 R.10/- each fully paid up)       716.00         (10,010,000 Equity Shares 6 R.10/- each fully paid up)       716.00         (10,010,000 Equity Shares 6 R.10/- each fully paid up)       716.00         (10,010,000 Equity Shares 6 R.10/- each fully paid up)       716.00         (10,010,000 Equity Shares 6 R.10/- each fully paid up)       7174.318         (11,010,000 Equity Shares 6 R.10/- each fully paid up)       7174.318         (11,	(5,00,000 Equity Shares Re.1/- each fully paid up)		
(1) Genus Paper Products Limited5,195.005,1(16,60,0000 Equity Shares Re.1/- each fully paid up)3.80(2) Virtuous Infra Limited3.80(38,000 Equity Shares of R.10/- each fully paid up)600.00(4) Manufacturing Private Limited600.00(39,335 Equity Shares of R. 10/- each fully paid up)600.00(4) Manufacturing Private Limited325.00(3) MaxL. Manufacturing Private Limited325.00(4) Kalish: Cal And Coke Company Limited325.00(5) Genus Electroten Limited175.00(10,50,000 Equity Shares of R. 10/- each fully paid up)175.00(7) Previous Ver 1: 33,355 Equity Shares of R. 10/- each fully paid up)175.00(7) Previous Ver 1: 30,355 Equity Shares of R. 10/- each fully paid up)175.00(8) Genus Electroten Limited11,168.00(8) Gr.7,586 Equity Shares of Sci 10/- each fully paid up)175.00(9) Trious Ver 1: 30,305 Clauty Shares of Sci 10/- each fully paid up)399(9) Trious Ver 1: 30,305 Clauty Shares of Sci 10/- each399(9) Totous Ver 1: 30,305 Clauty Shares of Sci 10/- each399(10) forms Ver 1: 30,305 Clauty Shares of Sci 10/- each2.00(20) Clauty Shares of Sci 10/- each fully paid up)174.58(11) forms Shares of Sci 10/- each fully paid up)174.58(12) Creater Shares of Sci 10/- each fully paid up)174.58(13) Genus Shares of Sci 10/- each fully paid up)174.58(14) Claute Fintee Private Limited0.000(15) Claute Fintee Private Limited0.000(16) Claute Shares of Rs.10/- each	(Previous Year : 5,00,000 Equity Shares Re.1/- each fully paid up)		
(15,60,00,000 Equity Shares Re.1/- each fully paid up)       3.80         (2) Virtuous Infra Limited       3.80         (38,000 Equity Shares of Rs.10/- each fully paid up)       600.00         (49,335 Equity Shares of Rs.10/- each fully paid up)       600.00         (7ervious Year: 38,005 Equity Shares of Rs.10/- each fully paid up)       7ervious Year: 39,305 Equity Shares of Rs.10/- each fully paid up)         (7ervious Year: 39,305 Equity Shares of Rs.10/- each fully paid up)       7ervious Year: 30,300 Equity Shares of Rs.10/- each fully paid up)         (10,50,000 Equity Shares of Rs.10/- each fully paid up)       7frago         (10,50,000 Equity Shares of Rs.10/- each fully paid up)       7frago         (10,77,000 Equity Shares of Rs.10/- each fully paid up)       7frago         (11,10,10,10,10,10,10,10,10,10,10,10,10,1	(b) Associates:		
(Previous Year: 15,60,00,000 Equity Shares Re 1.4 each fully paid up)     3.80       (2) Virtuous Year: 38,000 Equity Shares of Rs.10/- each fully paid up)     600,00       (3) M.K.J. Manufacturing Private Limited     600,00       (4) Alamandarturing Private Limited     600,00       (4) Alamandarturing Private Limited     600,00       (4) Alamandarturing Private Limited     325,00       (10,50,000 Equity Shares of Rs.10/- each fully paid up)     325,00       (11,65,000 Equity Shares of Rs.10/- each fully paid up)     175,00       (12,75,500 Equity Shares of Rs.10/- each fully paid up)     175,00       (12,75,500 Equity Shares of Rs.10/- each fully paid up)     1,168,00       (6) Virtuous Vira I: Shares of Rs.10/- each fully paid up)     1,168,00       (7) Previous Vear: 4,00,000 Equity Shares of SS.10/- each fully paid up)     1,168,00       (7) Previous Vear: 4,00,000 Equity Shares of SS.10/- each fully paid up)     1,168,00       (8) Greensch Maga Food Park Private Limited     2,00       (20,000 Equity Shares of SSD 1/- each     3,99       (9) Totous Vear: 3,90,80 Oldmary Shares of S 0,132,00,000 Ordinary shares of \$ 1,000/- each     1,743,58       (1) Genus S, Brazil     (1,60,000 Equity Shares of Rs.10/- each fully paid up)       (1) Genus S, Brazil     (1,60,000 Equity Shares of Rs.10/- each fully paid up)       (1) Genus S, Brazil     (1,743,58       (1) Guber S, Brazil     (1,743,58 <tr< td=""><td>(1) Genus Paper Products Limited</td><td>5,195.00</td><td>5,1</td></tr<>	(1) Genus Paper Products Limited	5,195.00	5,1
(2) Virtuous Infra Limited       3.80         (3) 8000 Equity Shares of Rs 10/- each fully paid up)       600.00         (9) M.K.J. Manufacturing Private Limited       600.00         (9) (4) States for Rs 10/- each fully paid up)       600.00         (10) (2) (3) States of Rs 10/- each fully paid up)       325.00         (11) (2) (3) States of Rs 10/- each fully paid up)       325.00         (12) (5) Genus Electrotech Limited       325.00         (2) 75.00 Equity Shares of Rs 10/- each fully paid up)       (Previous Ver : 7.9, 500 Equity Shares of Rs 10/- each fully paid up)         (12) 75.00 Equity Shares of Rs 10/- each fully paid up)       (Previous Ver : 7.9, 750 Equity Shares of Rs 10/- each fully paid up)         (12) Virtuous Urja Limited       1,168.00         (8) 67.586 Equity Shares of Rs 10/- each fully paid up)       (Previous Ver : 4.000 Equity Shares of SCD 1/- each         (12) Virtuous Urja Limited       2.00       2.00         (20) Cool Equity Shares of SCD 1/- each       3.99         (13) Contany Shares of SCD 4- each fully paid up)       (Previous Year : 4.000 Equity Shares of SCD 1/- each         (14) Coute Shares A Private Limited       2.00         (20) Dot Equity Shares of SCD 4- each fully paid up)       (Previous Year : 4.00, 000 Crimary Shares of S 0.1382 each)         (14) Coute Finitex Private Limited       4.00, 000 Crimary Shares of S.10/- each fully paid up)	(16,60,00,000 Equity Shares Re.1/- each fully paid up)		
(38,000 Equity Shares of Rs. 10/- each fully paid up)       600.00         (89,333 Equity Shares of Rs. 10/- each fully paid up)       600.00         (49,333 Equity Shares of Rs. 10/- each fully paid up)       700         (10,500 Equity Shares of Rs. 10/- each fully paid up)       700         (10,500 Equity Shares of Rs. 10/- each fully paid up)       715.00         (10,500 Equity Shares of Rs. 10/- each fully paid up)       715.00         (11,50,500 Equity Shares of Rs. 10/- each fully paid up)       715.00         (12,79500 Equity Shares of Rs. 10/- each fully paid up)       715.00         (12,79500 Equity Shares of Rs. 10/- each fully paid up)       715.00         (12,79500 Equity Shares of Rs. 10/- each fully paid up)       716.00         (12,79500 Equity Shares of Rs. 10/- each fully paid up)       716.00         (12,79500 Equity Shares of S0 1/- each       716.00         (12,79500 Equity Shares of S0 1/- each       716.00         (12,79500 Equity Shares of S0 500 4 cach.       716.00         (12,79500 Equity Shares of S0 500 4 cach.       716.00         (12,79500 Equity Shares of S 0 5504 each.       716.00         (12,000 Clauty Shares of S 0 5504 each.       7174.58         (12,000 Clauty Shares of S 0 5504 each.       7174.58         (12,000 Clauty Shares of S 0 500 4 cach.       7174.58         (12,000 Clauty Shares of	(Previous Year : 16,60,00,000 Equity Shares Re.1/- each fully paid up)		
(Previous Year: 38,000 Equity Shares of Rs.10/- each fully paid up)600.00(3) M.K.J. Manufacturing Private Limited600.00(4) Alaish Coal And Coke Company Limited325.00(4) Alaish Coal And Coke Company Limited325.00(5) Genus Electrotech Limited175.00(5) Genus Electrotech Limited1,168.00(7) Virvious Vera: 12,07.000 Equity Shares of Rs.10/- each fully paid up)1(7) Maple Ratural Resources 7e. 1.0/- each fully paid up)1,168.00(80 C75.86 Equity Shares of Rs.10/- each fully paid up)3.99(9) Virtuous Urja Limited3.99(9) Virtuous Vera: 12,07.900 Equity Shares of Sts.10/- each fully paid up)3.99(9) Rotinary Shares of Sta.10/- each fully paid up)3.99(9) Contentech Mega Food StGD 1/- each3.99(9) Contentech Mega Food Park Private Limited2.00(20,000 Equity Shares of Sta.10/- each fully paid up)1,743.58(1) Genus SA, Brazil1,743.58(1) Genus SA, Brazil1,743.58(1) Cube Fintex Private Limited400.00(2) Obtres:4,80,000 Ordinary Shares of \$ 0.1382 each)(1) Cube Fintex Private Limited0.80(8) Greenetch Mega Food Equity Shares of Rs.10/- each fully paid up)(Previous Year: 4,000.00 Equity Shares of Rs.10/- each fully paid up)(9) Previous Year: 4,000.00 Ordinary Shares of \$ 0.1382 each)(1) Cube Fintex Private Limited0.80(8) Greenetch Mega Food Equity Shares of Rs.10/- each fully paid up)(9) Previous Year: 4,000.00 Equity Shares of Rs.10/- each fully paid up)(9) Chereise Private Lim	(2) Virtuous Infra Limited	3.80	
(a) M.X.J. Manufacturing Private Limited600.00(d) 9,335 Equity Shares of Rs.100/- each fully paid up) (Previous Year: 49,335 Equity Shares of Rs.100/- each fully paid up)225.00(a) Kailash Coal And Coke Company Limited225.0023(10,50,000 Equity Shares of Rs.10/- each fully paid up) (Previous Year 10,50,000 Equity Shares of Rs.10/- each fully paid up)175.001(c) Group Exercised Limited1,168.001,168.001(d) Kortous Via 1: 40,000 Equity Shares of Rs.10/- each fully paid up) (Previous Year 1: 40,000 Equity Shares of Rs.10/- each fully paid up) (Previous Year 1: 40,000 Equity Shares of Rs.10/- each fully paid up) (Previous Year 1: 40,000 Equity Shares of Sc.10/- each fully paid up) (Previous Year 1: 40,000 Equity Shares of Sc.10/- each (10,000 Colinary Shares of Sc.10/- each (11) Cube Fintex Private Limited (11) Cube Fintex Private Limited (12) Private Vear : 44,84,800 Colinary Shares of Sc.10/- each fully paid up) (Previous Year : 40,000 Equity Shares of Rs.10/- each fully paid up) (Previous Year : 40,000 Equity Shares of Rs.10/- each fully paid up) (Previous Year : 60,000 Equity Shares of Rs.10/- each fully paid up) (Previous Year : 60,000 Captury Shares of Sc.10/- each fully paid up) (Previous Year : 60,000 Equity Shares of Rs.10/- each fully paid up) (Previous Year : 60,000 Equity Shares of Rs.10/- each fully paid up) (Previous Year : 60,000 Equit	(38,000 Equity Shares of Rs.10/- each fully paid up)		
(49,335 Equity Shares of Rs.100/- each fully paid up)       (Previous Year : 49,335 Equity Shares of Rs. 10/- each fully paid up)         (14) Railast Coal And Coke Company Limited       325.00         (15) Genus Electrotech Limited       175.00         (2,79,500 Equity Shares of Rs. 10/- each fully paid up)       (Previous Year : 27,0500 Equity Shares of Rs. 10/- each fully paid up)         (6) Virtuous Urja Limited       1,168.00         (80,67,586 Equity Shares of Rs.10/- each fully paid up)       (Previous Year : 27,0500 Equity Shares of Rs.10/- each fully paid up)         (7) Maple Natural Resources Pte. Ltd.       3.99         (9708 Ordinary Shares of SG D1/- each       3.99         (1704 Ordinary Shares of SG D1/- each       3.99         (10500 Equity Shares of SG D1/- each       3.99         (10708 Ordinary Shares of SG D1/- each       2.00         (12000 Equity Shares of S 0.1000 Ordinary Shares of S 1.000/- each       1,743.58         (1) Genus SA, Brazil       1,743.58         (1) Genus SA, Brazil       1,743.58         (1) Cube Fintee Private Limited       400.00         (4) 00000 Equity Shares of S 1.00/- each fully paid up)       0.80         (10 Others:       (11) Cube Fintee Private Limited       0.80         (10) Cube Equity Shares of R 1.00/- each fully paid up)       0.80       68.10/- each fully paid up)         (10) Cube Equ	(Previous Year : 38,000 Equity Shares of Rs.10/- each fully paid up)		
(Previous Year: 49,335 Equity Shares of Rs. 100/- each fully paid up)325.00(4) Kailash Coke Company Limited325.00(10,50,000 Equity Shares of Rs. 10/- each fully paid up)(Previous Year 10,50,000 Equity Shares of Rs. 10/- each fully paid up)(C) Genus Electrotech. Limited175.00(3) Group Electrotech. Limited1,168.00(8) 0,72,586 Equity Shares of Rs. 10/- each fully paid up)(Previous Year 12,79,500 Equity Shares of Rs. 10/- each fully paid up)(9) Virtuous Urja Limited1,168.00(8) 0,72,586 Equity Shares of St. 10/- each fully paid up)(Previous Year 12,07,600 Equity Shares of St. 10/- each(9) Virtuous Urja Limited2.00(20,000 Equity Shares of St. 10/- each2.00(20,000 Equity Shares of St. 10/- each2.00(20,000 Equity Shares of St. 10/- each2.00(20,000 Equity Shares of St. 10/- each fully paid up)2.00(20,000 Equity Shares of St. 10/- each fully paid up)2.00(c) Joint ventures:1,743.58(1) Genus SA, Brazil1,743.58(1) Genus SA, Brazil3.00,000 Ordinary shares of \$ 0.1382 each)(r) Urvivus Vear : 448,000 Ordinary shares of \$ 5.10/- each fully paid up)400.00(4) 0,000 Equity Shares of Rs. 10/- each fully paid up)300.00(1) Cube Fintex Private Limited400.00(4) 0,000 Equity Shares of Rs. 10/- each fully paid up)300.00(1) Cherns:300.00(2) Ripathan Asset Management Company Private Limited300.00(3) Shares and Rs. 10/- each fully paid up)300.00(9) Shares anglication money:500.00<	(3) M.K.J. Manufacturing Private Limited	600.00	6
(4) Kallsah Coal And Coke Company Limited325.0032(1),50,000 Equity Shares of Rs. 10/- each fully paid up)(5) Genus Electrotech Limited175.00(2,79,500 Equity Shares of Rs. 10/- each fully paid up)(6) Virtuous Urja Limited175.00(8) OS DEQUITY Shares of Rs. 10/- each fully paid up)(7) Maple Shares of Rs. 10/- each fully paid up)1,168.00(8) OF Virtuous Urja Limited1,168.003.99(9) Watural Resources Pice Ltd.3.993.99(9) Watural Resources Pice Ltd.3.99(7) Maple Natural Resources Pice Ltd.(1) Genus SA, Brazil(1,48.80,00) Ordinary Shares of SD 1/- each2.00(20,000 Equity Shares of SD 1/- each fully paid up)(2) Joint ventures:1,743.58(1) Genus SA, Brazil(1,48.80,00) Ordinary Shares of S 0.1382 each)1,743.581,7(44.88,000 Ordinary Shares of S 0.1382 each)(1) Clube Firites Private Limited400.004(40.00,00 Equity Shares of S 0.1382 each)(1) Clube Firites Private Limited0.80400.00(1) Cube Firites Private Limited0.80400.004(2) Rajasthan Asset S Asset S Ass.10/- each fully paid up)(2) Rajasthan Asset S Asset S As.10/- each fully paid up)0(1) Chee Firites Private Limited0.80300.003(1) Chee Si How Stares of Rs.10/- each fully paid up)(2) Rajasthan Asset S Ass	(49,335 Equity Shares of Rs.100/- each fully paid up)		
(10,50,000 Equity Shares of Rs. 10/- each fully paid up) (Previous Year 10,50,000 Equity Shares of Rs. 10/- each fully paid up) (Previous Year 12,79,500 Equity Shares of Rs. 10/- each fully paid up) (Previous Year 2,79,500 Equity Shares of Rs. 10/- each fully paid up) (Previous Year 40,000 Equity Shares of Rs. 10/- each fully paid up) (Previous Year 40,000 Equity Shares of Rs. 10/- each fully paid up) (Previous Year 40,000 Equity Shares of Ss. 10/- each fully paid up) (Previous Year 40,000 Equity Shares of Ss. 10/- each fully paid up) (Previous Year 40,000 Equity Shares of Sc D 1/- each (8) Greentech Mega Food Park Private Limited 	(Previous Year : 49,335 Equity Shares of Rs.100/- each fully paid up)		
(Previous Year 10,50,000 Equity Shares of Rs. 10/- each fully paid up)175.00(3) Genus Electrotech Limited175.00(2,79,500 Equity Shares of Rs.10/- each fully paid up)175.00(6) Virtuous Urja Limited1,168.00(8) Groenser 2,79,500 Equity Shares of Rs.10/- each fully paid up)1,168.00(9) Whaple Matural Resources Pte. Ltd.3.99(9708 Ordinary Shares of SGD 1/- each3.99(9708 Ordinary Shares of SGD 1/- each3.99(10) Genuty Shares of Rs.10/- each fully paid up)1,743.58(11) Genus SA, Brazil1,743.58(12) Color Equity Shares of S 0.1382 each)1,743.58(13) Cube Fintex Private Limited0,000 Ordinary shares of \$ 0.1382 each)(Previous Year : 40,0000 Equity Shares of \$ 0.1382 each)400.00(14) Others:400.00(1) Cube Fintex Private Limited0.80(20) OLO Equity Shares of \$ 1.00/- each fully paid up)0(1) Cube Fintex Private Limited0.80(3) Object Stars of Rs.10/- each fully paid up)0(1) Cube Fintex Private Limited0.80(3) Object Stars of Rs.10/- each fully paid up)0(1) Cube Fintex Private Limited0.80(3) Sheetal Impex Private Limited0.80(4) Others:0.80(3) Sheetal Impex Private Limited0.80(4) Object Stars of Rs.10/- each fully paid up)0(1) Creater Starses:0(2) Rajasthan Assets Management Company Private Limited0.80(3) Sheetal Impex Private Limited300.00(3) Sheetal Impex Private Limited	(4) Kailash Coal And Coke Company Limited	325.00	3
(5) Genus Electrotech Limited175.001(2,79:500 Equity Shares of Rs.10/- each fully paid up)(Previous Year: 2,79:500 Equity Shares of Rs.10/- each fully paid up)1,168.00(6) Virtuous Urja Limited1,168.00(80,67;586 Equity Shares of Rs.10/- each fully paid up)3.99(7) Maple Natural Resources Pte. Ltd.3.99(9708 Ordinary Shares of SGD 1/- each3.99(9708 Ordinary Shares of SGD 1/- each2.00(20,000 Equity Shares of SGD 1/- each2.00(20,000 Equity Shares of S5.0504 each, 13,00,000 Ordinary shares of \$ 1.000/- each1,743.58(1) Genus SA, Brazil1,743.581,743.58(1) Genus SA, Brazil1,743.581,743.58(1) Genus Vear: 4:4,86,000 Ordinary shares of \$ 0.5504 each, 13,00,000 Ordinary shares1,743.58(1) Cube Fintex Private Limited400.004(4) 0,000 Equity Shares of Rs.10/- each fully paid up)(Previous Year: 4:48,8000 Ordinary shares of \$ 0.1382 each)(1) Cube Fintex Private Limited0.80600 Equity Shares of Rs.10/- each fully paid up)(Previous Year: 4:00,000 Equity Shares of Rs.10/- each fully paid up)(Previous Year: 4:00,000 Equity Shares of Rs.10/- each fully paid up)(9) Cheres:(1) Cube Fintex Private Limited0.80(800 Equity Shares of Rs.10/- each fully paid up)(Previous Year: 6:0,000 Equity Shares of Rs.10/- each fully paid up)(9) Previous Year: 4:00,000 Equity Shares of Rs.10/- each fully paid up)(1) Cube Fintex Private Limited(3) Sheetal Impex Private Limited500.00(4) Ascolates:(1) Virtuous Viga Limited(1) Virtuous V	(10,50,000 Equity Shares of Rs. 10/- each fully paid up)		
(5) Genus Electrotech Limited175.001(2,79:500 Equity Shares of Rs.10/- each fully paid up)(Previous Year: 2,79:500 Equity Shares of Rs.10/- each fully paid up)1,168.00(6) Virtuous Urja Limited1,168.00(80,67;586 Equity Shares of Rs.10/- each fully paid up)3.99(7) Maple Natural Resources Pte. Ltd.3.99(9708 Ordinary Shares of SGD 1/- each3.99(9708 Ordinary Shares of SGD 1/- each2.00(20,000 Equity Shares of SGD 1/- each2.00(20,000 Equity Shares of S5.0504 each, 13,00,000 Ordinary shares of \$ 1.000/- each1,743.58(1) Genus SA, Brazil1,743.581,743.58(1) Genus SA, Brazil1,743.581,743.58(1) Genus Vear: 4:4,86,000 Ordinary shares of \$ 0.5504 each, 13,00,000 Ordinary shares1,743.58(1) Cube Fintex Private Limited400.004(4) 0,000 Equity Shares of Rs.10/- each fully paid up)(Previous Year: 4:48,8000 Ordinary shares of \$ 0.1382 each)(1) Cube Fintex Private Limited0.80600 Equity Shares of Rs.10/- each fully paid up)(Previous Year: 4:00,000 Equity Shares of Rs.10/- each fully paid up)(Previous Year: 4:00,000 Equity Shares of Rs.10/- each fully paid up)(9) Cheres:(1) Cube Fintex Private Limited0.80(800 Equity Shares of Rs.10/- each fully paid up)(Previous Year: 6:0,000 Equity Shares of Rs.10/- each fully paid up)(9) Previous Year: 4:00,000 Equity Shares of Rs.10/- each fully paid up)(1) Cube Fintex Private Limited(3) Sheetal Impex Private Limited500.00(4) Ascolates:(1) Virtuous Viga Limited(1) Virtuous V	(Previous Year 10,50,000 Equity Shares of Rs. 10/- each fully paid up)		
(2,79,500 Equity Shares of Rs.10/- each fully paid up) (Previous Vear: 2,79,500 Equity Shares of Rs.10/- each fully paid up)1,168.00(6) Virtuous Urja Limited (7) Maple Natural Resources Pte. Ltd. (8) Green entech Mega Food Park Private Limited (20,000 Equity Shares of SGD 1/- each (10) Enum SA, Brazil (11) Genus SA, Brazil (12) Enum SA, Brazil (12) Enum SA, Brazil (13) Enum SA, Brazil (14,48,8,000 Ordinary Shares of \$ 0.5504 each, 13,00,000 Ordinary shares of \$ 1.000/- each and 2,89,40,000 Ordinary Shares of \$ 0.5504 each, 13,00,000 Ordinary shares of \$ 1.000/- each and 2,89,40,000 Ordinary Shares of \$ 0.1382 each) (Previous Year: 44,88,000 Ordinary Shares of \$ 0.1382 each) (Previous Year: 44,88,000 Ordinary Shares of \$ 0.1382 each) (2) Chaity Shares of Rs.10/- each fully paid up) (Previous Year: 44,88,000 Ordinary Shares of \$ 0.1382 each) (2) Rajasthan Assets Management Company Private Limited (800 Equity Shares of Rs.10/- each fully paid up) (Previous Year: 61,0000 Equity Shares of Rs.10/- each fully paid up) (Previous Year: 61,0000 Equity Shares of Rs.10/- each fully paid up) (Previous Year: 61,000 Equity Shares of Rs.10/- each fully paid up) (Previous Year: 61,000 Equity Shares of Rs.10/- each fully paid up) (Previous Year: 61,000 Equity Shares of Rs.10/- each fully paid up) (Previous Year: 61,000 Equity Shares of Rs.10/- each fully paid up) (Previous Year: 61,000 Equity Shares of Rs.10/- each fully paid up) (Previous Year: 60,000 Equity Shares of Rs.10/- each fully paid up) (Previous Year: 60,000 Equity Shares of Rs.10/- each fully paid up) (Previous Year: 60,000 Equity Shares of Rs.10/- each fully paid up) (Previous Year: 60,000 Equity Shares of Rs.10/- each fully paid up) (Previous Year: 60,000 Equity Shares of Rs.10/- each fully paid up) (Previous Year: 60,000 Equity Shares of Rs.10/- each fully paid up) (Previous Year: 60,		175.00	1
(Previous Year : 2,79,500 Equity Shares of Rs.10/- each fully paid up)1,168.00(6) Virtuous Urja Limited1,168.00(8) O(7,586 Equity Shares of Rs.10/- each fully paid up)1,168.00(9) Maple Natural Resources Pte. Ltd.3.99(9) OR Ordinary Shares of SGD 1/- each3.99(9) Greentech Mega Food Park Private Limited2.00(20,000 Equity Shares of Rs.10/- each fully paid up)2.00(c) Joint ventures:1,743.58(1) Genues SA, Brazil1,743.58(1) Genues SA, Brazil1,743.58(1) Genues SA, Brazil1,743.58(1) Chub Year + May SA, Boon Ordinary Shares of \$ 0.1382 each)400.00(d) Others:0.1380,000 Ordinary shares of \$ 0.1382 each)(d) Others:(1) Cube Fintex Private Limited(1) Cube Fintex Private Limited0.80(800 Equity Shares of Rs.10/- each fully paid up)(Previous Year : 4,00,000 Equity Shares of S.10/- each fully paid up)(Previous Year : 4,00,000 Equity Shares of Rs.10/- each fully paid up)80(1) Cube Fintex Private Limited0.80(800 Equity Shares of Rs.10/- each fully paid up)80(9) Associates:300.00(1) Virtuous Vear : 60,000 Equity Shares of Rs.10/- each fully paid up)300.00(9) Previous Year : 60,000 Equity Shares of Rs.10/- each fully paid up)90(9) Previous Year : 60,000 Equity Shares of Rs.10/- each fully paid up)90(9) Chereates Hage Freederes Bhares of Rs.10/- each fully paid up)90(1) Cube Fintex Private Limited500.00(3) Sheetal Impex Private Limited29.55 </td <td></td> <td></td> <td></td>			
(6) Virtuous Urja Limited1,168.00(80,67,586 Equity, Shares of Rs.10/- each fully paid up) (Previous Year: 40,000 Equity, Shares of Sc.10/- each (Previous Year: 502 Ordinary, Shares of Sc.10/- each (Previous Year: 502 Ordinary, Shares of Sc.10/- each (R) Greentech Mega Food Park Private Limited (20,000 Equity, Shares of S.10/- each fully paid up)3.99(c) Joint ventures: (l) Genus SA, Brazil (Previous Year: 44,88,000 Ordinary, Shares of \$ 0.5504 each, 13,00,000 Ordinary shares of \$ 1.000/- each and 2,89,40,000 Ordinary, Shares of \$ 0.5504 each, 13,00,000 Ordinary shares of \$ 1.000/- each and 2,89,40,000 Ordinary, Shares of \$ 0.1382 each) (Previous Year: 44,88,000 Ordinary, Shares of \$ 0.1382 each) (Previous Year: 40,000 Equity, Shares of \$ 0.1382 each) (Previous Year: 40,000 Cultiary, Shares of \$ 0.1382 each) (Previous Year: 40,000 Equity, Shares of \$ 0.1382 each) (Previous Year: 40,000 Equity, Shares of \$ 8.10/- each fully paid up) (Previous Year: 40,000 Equity, Shares of \$ 8.10/- each fully paid up) (Previous Year: 40,000 Equity, Shares of \$ 8.10/- each fully paid up) (Previous Year: 800 Equity, Shares of \$ 8.10/- each fully paid up) (Previous Year: 60,000 Equity, Shares of \$ 8.10/- each fully paid up) (Previous Year: 60,000 Equity, Shares of \$ 8.10/- each fully paid up) (Previous Year: 60,000 Equity, Shares of \$ 8.10/- each fully paid up) (Previous Year: 60,000 Equity, Shares of \$ 8.10/- each fully paid up) (Previous Year: 60,000 Equity, Shares of \$ 8.10/- each fully paid up) (Previous Year: 60,000 Equity, Shares of \$ 8.10/- each fully paid up) (Previous Year: 60,000 Equity, Shares of \$ 8.10/- each fully paid up) (Previous Year: 60,000 Equity, Shares of \$ 8.10/- each fully paid up)300.00Investment in preference shares: (a) Associates: (l) Vintuous Lipia Limited (S,00,000 - 10% Cumulative Redeemable Prefere			
(80,67,586 Equity Shares of Rs.10/- each fully paid up) (Previous Year : 40,000 Equity Shares of Rs.10/- each fully paid up)3.99(7) Maple Natural Recources Pte. Ltd.3.99(9708 Ordinary Shares of SGD 1/- each (Previous Year : 9,708 Ordinary Shares of SGD 1/- each (20,000 Equity Shares of Rs.10/- each fully paid up)3.09(c) Joint ventures: (1) Genus SA, Brazil (44,88,000 Ordinary Shares of \$ 0.5504 each, 13,00,000 Ordinary shares of \$ 1.000/- each and 2,89,40,000 ordinary Shares of \$ 0.5504 each, 13,00,000 Ordinary shares of \$ 1.000/- each and 2,89,40,000 Ordinary Shares of \$ 0.5504 each, 13,00,000 Ordinary shares of \$ 1.000/- each and 2,89,40,000 Ordinary shares of \$ 0.5504 each, 13,00,000 Ordinary shares of \$ 1.000/- each and 2,89,40,000 Ordinary shares of \$ 0.5504 each, 13,00,000 Ordinary shares of \$ 1.000/- each fully paid up) (Previous Year : 44,88,000 Ordinary Shares of \$ 0.5504 each, 13,00,000 Ordinary shares of \$ 1.000/- each fully paid up) (Previous Year : 40,0,000 Equity Shares of Rs.10/- each fully paid up) (Previous Year : 40,0,000 Equity Shares of Rs.10/- each fully paid up) (Previous Year : 40,0,000 Equity Shares of Rs.10/- each fully paid up) (Previous Year : 80,000 Crimary Private Limited (800 Equity Shares of Rs.10/- each fully paid up) (Previous Year : 60,000 Equity Shares of Rs.10/- each fully paid up) (Previous Year : 60,000 Equity Shares of Rs.10/- each fully paid up)300.00(a) Associates: (a) Associates: (b) Virtuous Urja Limited (S,00,000 - 10% Cumulative Redeemable Preference Shares of Rs.100/- each fully paid up)500.00Other non-current investments: (a) Share application money: (1) Greentech Mega Food Park Private Limited (2) Genus Innovation Limited (2) Genus Innovation Limited (2) Genus Innovation Commodities Limited (2) Genus I		1 168 00	
(Previous Year: 40,000 Equity Shares of Rs.10/- each fully paid up)3.99(7) Maple Natural Resources Pte. Ltd.3.99(9708 Ordinary Shares of SGD 1/- each (Previous Year: 9,708 Ordinary Shares of SGD 1/- each (8) Greentech Mega Food Park Private Limited (1) Genus SA, Brazil2.00(2) Joint ventures: (1) Genus SA, Brazil1,743.58(1) Genus SA, Brazil1,743.58(1) Genus Ya, SA, Brazil1,743.58(2) Obolt ventures: (1) Genus Yanes of \$ 0.5504 each, 13,00,000 Ordinary shares of \$ 1.000/- each and 2,89,40,000 ordinary Shares of \$ 0.5504 each, 13,00,000 Ordinary shares of \$ 1.000/- each and 2,89,40,000 Ordinary Shares of \$ 0.1382 each) (Previous Year: 44,88,000 Ordinary Shares of \$ 0.1382 each)400.00(d) Others: (1) Cube Fintex Private Limited (4,00,000 Equity Shares of Rs.10/- each fully paid up) (Previous Year: 4,00,000 Cridinary Shares of \$ 0.1382 each) (Previous Year: 4,00,000 Cridinary Shares of \$ 0.1382 each)0.80(d) Others: (1) Cube Fintex Private Limited (4,00,000 Equity Shares of Rs.10/- each fully paid up) (Previous Year: 40,000 Capity Shares of Rs.10/- each fully paid up) (Previous Year: 800 Equity Shares of Rs.10/- each fully paid up) (Previous Year: 60,000 Equity Shares of Rs.10/- each fully paid up)0.80(3) Sheeta Ilmpex Private Limited (5,00,000 - 10% Cumulative Redeemable Preference Shares of Rs.100/- each fully paid up)500.00(1) Virtuous Urja Limited (5,00,000 - 10% Cumulative Redeemable Preference Shares of Rs.100/- each fully paid up)500.00Other non-current investments: (a) Share application money: (1) Greentech Mega Food Park Private Limited (2) Genus Innovation Limited (2) Genus Innovation Limited (2) Gen		1,100.00	
(7) Maple Natural Resources Pte. Ltd.3.99(9708 Ordinary Shares of SGD 1/- each(Previous Year: 9,708 Ordinary Shares of SGD 1/- each(8) Greentech Mega Food Park Private Limited2.00(20,000 Equity Shares of S. 10/- each fully paid up)(c) Joint ventures:(1) Genus SA, Brazil1,743.58(1) Genus SA, Brazil1,743.58(44,88,000 Ordinary Shares of \$ 0.1382 each)(Previous Year: 44,88,000 Ordinary shares of \$ 0.1382 each)(Previous Year: 44,88,000 Ordinary shares of \$ 0.1382 each)(Previous Year: 44,88,000 Ordinary shares of \$ 0.1382 each)(d) Others:(1) Cube Fintex Private Limited400.00(4,00,000 Equity Shares of Rs.10/- each fully paid up)(Previous Year: 4,00,000 Equity Shares of Rs.10/- each fully paid up)(Previous Year: 4,00,000 Equity Shares of Rs.10/- each fully paid up)0.80(800 Equity Shares of Rs.10/- each fully paid up)0.80(9) Sheetal Impex Private Limited0.80(800 Equity Shares of Rs.10/- each fully paid up)300.00(9) Sheetal Impex Private Limited300.00(1) Uritous Urja Limited500.00(2) Kuous Urja Limited500.00(3) Sheetal Impex Private Redeemable Preference Shares of Rs.10/-500.00(1) Uritous Urja Limited500.00(2) Share application money:29.55(1) Greentech Mega Food Park Private Limited29.55(2) Genus International Commodities Limited110.00(3) Genus Innovation Limited400.00(4) M.K.J. Manufacturing Private Limited29.55(2) Genus International Commodities Limited<			
(9708 Ordinary Shares of SGD 1/- each (Previous Year: 9,708 Ordinary Shares of SGD 1/- each (2,000 Equity Shares of Rs.10/- each fully paid up)2.00(c) Joint ventures: (1) Genus SA, Brazil1,743.581,743.58(1) Genus SA, Brazil1,743.581,743.58(44,88,000 Ordinary Shares of \$ 0.5504 each, 13,00,000 Ordinary shares of \$ 1.000/- each and 2,89,40,000 ordinary shares of \$ 0.1382 each) (Previous Year: 44,88,000 Ordinary shares of \$ 0.1382 each) (Previous Year: 44,88,000 Ordinary shares of \$ 0.1382 each) (Previous Year: 44,000 Ordinary shares of \$ 0.1382 each) (d) Others: (1) Cube Fintex Private Limited (4,00,000 Equity Shares of Rs.10/- each fully paid up) (Previous Year: 4,00,000 Equity Shares of Rs.10/- each fully paid up) (Previous Year: 800 Equity Shares of Rs.10/- each fully paid up) (Previous Year: 800 Equity Shares of Rs.10/- each fully paid up) (Previous Year: 800 Equity Shares of Rs.10/- each fully paid up) (Previous Year: 800,000 Equity Shares of Rs.10/- each fully paid up) (Previous Year: 60,000 Equity Shares of Rs.10/- each fully paid up) (Previous Year: 60,000 Equity Shares of Rs.10/- each fully paid up) (Previous Year: 60,000 Equity Shares of Rs.10/- each fully paid up) (Previous Year: 60,000 Equity Shares of Rs.10/- each fully paid up) (Previous Year: 60,000 Equity Shares of Rs.10/- each fully paid up) (Previous Year: 60,000 Equity Shares of Rs.10/- each fully paid up) (Previous Year: 60,000 Equity Shares of Rs.10/- each fully paid up) (Previous Year: 60,000 Equity Shares of Rs.10/- each fully paid up) (Previous Year: 60,000 Equity Shares of Rs.10/- each fully paid up)500.00(a) Associates: (a) Share application money: (b) Greentech Mega Food Park Private Limited (c) Genus International Commodities Limited (c) Genus International Commodities Limited (c) G		2.00	
(Previous Year : 9,708 Ordinary Shares of SGD 1/- each (8) Greentech Mega Food Park Private Limited2.00(20,000 Equity Shares of Rs.10/- each fully paid up)2.00(c) Joint ventures: (1) Genus SA, Brazil1,743.58(1) Genus SA, Brazil1,743.58(44,88,000 Ordinary Shares of \$ 0.5504 each, 13,00,000 Ordinary shares of \$ 1.000/- each and 2,89,40,000 Ordinary Shares of \$ 0.5504 each, 13,00,000 Ordinary shares of \$ 1.000/- each and 2,89,40,000 Ordinary shares of \$ 0.5504 each, 13,00,000 Ordinary shares of \$ 0.1382 each) (Previous Year : 44,88,000 Ordinary shares of \$ 0.1382 each)400.00(d) Others: (1) Cube Fintex Private Limited (800 Equity Shares of Rs.10/- each fully paid up) (Previous Year : 4,00,000 Equity Shares of Rs.10/- each fully paid up) (Previous Year : 4,00,000 Equity Shares of Rs.10/- each fully paid up) (Previous Year : 60,000 Equity Shares of Rs.10/- each fully paid up) (Previous Year : 60,000 Equity Shares of Rs.10/- each fully paid up) (Previous Year : 60,000 Equity Shares of Rs.10/- each fully paid up) (Previous Year : 60,000 Equity Shares of Rs.10/- each fully paid up) (Previous Year : 60,000 Equity Shares of Rs.10/- each fully paid up) (Previous Year : 60,000 Equity Shares of Rs.10/- each fully paid up) (Previous Year : 60,000 Equity Shares of Rs.10/- each fully paid up) (Previous Year : 60,000 Equity Shares of Rs.10/- each fully paid up)500.00(a) Associates: (a) Associates: (a) Share application money: (1) Orcentech Mega Food Park Private Limited (2) Genus International Commodities Limited (2) Genus International Commodities Limited (2) Genus International Commodities Limited (2) Genus International Commodities Limited (3) Genus Innovation Limited (4) M.K.J. Manufacturing Private Limited (4) M.K.J. Manufacturing Private		3.99	
(8) Greentech Mega Food Park Private Limited2.00(20,000 Equity Shares of Rs.10/- each fully paid up)1,743.58(c) Joint ventures:1,743.58(1) Genus SA, Brazil1,743.58(44,88,000 Ordinary Shares of \$ 0.5504 each, 13,00,000 Ordinary shares of \$ 1.000/- each and 2,89,40,000 ordinary Shares of \$ 0.5504 each, 13,00,000 Ordinary shares of \$ 1.000/- each and 2,89,40,000 Ordinary shares of \$ 0.1382 each)(d) Others:400.00(l) Cube Fintex Private Limited400.00(4,00,000 Equity Shares of Rs.10/- each fully paid up)0.80(Previous Year: 4,00,000 Equity Shares of Rs.10/- each fully paid up)0.80(2) Rajasthan Assets Management Company Private Limited0.80(800 Equity Shares of Rs.10/- each fully paid up)300.00(Previous Year: 8,000 Equity Shares of Rs.10/- each fully paid up)300.00(Previous Year: 60,000 Equity Shares of Rs.10/- each fully paid up)300.00(f) Orevious Year: 60,000 Equity Shares of Rs.10/- each fully paid up)300.00(g) Sheetal Impex Private Limited500.00(g) Shares of Rs.10/- each fully paid up)500.00(f) Orturus Urja Limited500.00(g) Shares of Rs.10/- each fully paid up)500.00(g) Share application money:11.00(h) Virtuous Urja Limited29.55(a) Associates:11.000(j) Orternetch Mega Food Park Private Limited29.55(j) Genus International Commodities Limited110.00(j) Genus International Commodities Limited110.00(j) Genus International Commodities Limited400.00<			
(20,000 Equity Shares of Rs.10/- each fully paid up)(c) Joint ventures:(1) Genus SA, Brazil1,743.58(14,88,000 Ordinary Shares of \$ 0.5504 each, 13,00,000 Ordinary shares of \$ 1.000/- each and 2,89,40,000 ordinary shares of \$ 0.1382 each)1,743.58(Previous Vear: 44,88,000 Ordinary shares of \$ 0.1382 each)(Previous Vear: 44,88,000 Ordinary shares of \$ 0.1382 each)(d) Others:400.000 Guity Shares of Rs.10/- each fully paid up)(Previous Year: 40,0000 Equity Shares of Rs.10/- each fully paid up)0(Previous Year: 40,0000 Equity Shares of Rs.10/- each fully paid up)0(2) Rajasthan Assets Management Company Private Limited0.80(800 Equity Shares of Rs.10/- each fully paid up)0(Previous Year: 800 Equity Shares of Rs.10/- each fully paid up)0(Previous Year: 60,000 Equity Shares of Rs.10/- each fully paid up)300.00(3) Sheetal Impex Private Limited300.00(6),000 Equity Shares of Rs.10/- each fully paid up)500.00(9) Virtuous Urja Limited500.00(1) Virtuous Urja Limited500.00(2) Associates:500.00(1) Virtuous Urja Limited500.00(2) Share application money:500.00(2) Genus International Commodities Limited29.55(2) Genus International Commodities Limited29.55(2) Genus International Commodities Limited110.00(3) Share application Limited400.00(4) M.K.J. Manufacturing Private Limited400.00		2.00	
(c) Joint ventures:1,743.58(1) Genus SA, Brazil1,743.58(44,88,000 Ordinary Shares of \$ 0.5504 each, 13,00,000 Ordinary shares of \$ 1.000/- each and 2,89,40,000 ordinary shares of \$ 0.1382 each)1,743.58(Previous Year : 44,88,000 Ordinary Shares of \$ 0.5504 each, 13,00,000 Ordinary shares of \$ 1.000/- each and 2,89,40,000 Ordinary shares of \$ 0.1382 each)400.00(d) Others:400.0044(1) Cube Fintex Private Limited (4,00,000 Equity Shares of Rs.10/- each fully paid up) (Previous Year : 4,00,000 Equity Shares of Rs.10/- each fully paid up)0.80(2) Rajasthan Assets Management Company Private Limited (800 Equity Shares of Rs.100/- each fully paid up) (Previous Year : 800 Equity Shares of Rs.100/- each fully paid up) (Previous Year : 800 Equity Shares of Rs.100/- each fully paid up) (Previous Year : 800 Equity Shares of Rs.10/- each fully paid up) (Previous Year : 800 Equity Shares of Rs.10/- each fully paid up) (Previous Year : 60,000 Equity Shares of Rs.10/- each fully paid up) (Previous Year : 60,000 Equity Shares of Rs.10/- each fully paid up)300.00(a) Associates: (a) Associates: (a) Associates: (a) Share application money: (a) Share application money: (a) Share application money: (a) Share application money: (b) Genus International Commodities Limited (2) Genus Innovation Limited (4) M.K.J. Manufacturing Private Limited (4) M.K.J. Manufacturing Private Limited (4) M.K.J. Manufacturing Private		2.00	
(1) Genus SA, Brazil1,743.581,7(44,88,000 Ordinary Shares of \$ 0.5504 each, 13,00,000 Ordinary shares of \$ 1.000/- each and 2,89,40,000 Ordinary shares of \$ 0.1382 each) (Previous Year : 44,88,000 Ordinary shares of \$ 0.5004 each, 13,00,000 Ordinary shares of \$ 1.000/- each and 2,89,40,000 Ordinary shares of \$ 0.1382 each)400.00(d) Others: (1) Cube Fintex Private Limited (4,00,000 Equity Shares of Rs.10/- each fully paid up) (Previous Year : 4,00,000 Equity Shares of Rs.10/- each fully paid up) (Previous Year : 4,00,000 Equity Shares of Rs.10/- each fully paid up) (Previous Year : 60,000 Equity Shares of Rs.10/- each fully paid up) (Previous Year : 60,000 Equity Shares of Rs.10/- each fully paid up) (Previous Year : 60,000 Equity Shares of Rs.10/- each fully paid up) (Previous Year : 60,000 Equity Shares of Rs.10/- each fully paid up)300.00(1) Virtuous Urja Limited (5),000 - 10% Cumulative Redeemable Preference Shares of Rs.100/- each fully paid up)500.00Other non-current investments: (a) Share application money: (1) Greentech Mega Food Park Private Limited (2) Genus International Commodities Limited (3) Genus Innovation Limited (4) M.K.J. Manufacturing Private Limited (4) M.K.J. Manufacturing Private Limited (4) M.K.J. Manufacturing Private Limited (4) M.K.J. Manufacturing Private Limited29.55			
(44,88,000 Ordinary Shares of \$ 0.1382 each) (Previous Year : 44,88,000 Ordinary shares of \$ 0.1382 each) (Previous Year : 44,88,000 Ordinary shares of \$ 0.1382 each)(4,00,000 Ordinary shares of \$ 0.1382 each)(d) Others: (1) Cube Fintex Private Limited (4,00,000 Equity Shares of Rs.10/- each fully paid up) (Previous Year : 4,00,000 Equity Shares of Rs.10/- each fully paid up) (Previous Year : 4,00,000 Equity Shares of Rs.10/- each fully paid up) (Previous Year : 4,00,000 Equity Shares of Rs.10/- each fully paid up) (Previous Year : 800 Equity Shares of Rs.10/- each fully paid up) (Previous Year : 800 Equity Shares of Rs.10/- each fully paid up) (Previous Year : 60,000 Equity Shares of Rs.10/- each fully paid up) (Previous Year : 60,000 Equity Shares of Rs.10/- each fully paid up) (Previous Year : 60,000 Equity Shares of Rs.10/- each fully paid up) (Previous Year : 60,000 Equity Shares of Rs.10/- each fully paid up) (Previous Year : 60,000 Equity Shares of Rs.10/- each fully paid up) (Previous Year : 60,000 Equity Shares of Rs.10/- each fully paid up) (Previous Year : 60,000 Equity Shares of Rs.10/- each fully paid up) (Previous Year : 60,000 Equity Shares of Rs.10/- each fully paid up)300.00(a) Associates: (1) Vitruous Urja Limited (5,00,000 - 10% Cumulative Redeemable Preference Shares of Rs.100/- each fully paid up)500.00Other non-current investments: (a) Share application money: (1) Greentech Mega Food Park Private Limited (2) Genus International Commodities Limited (3) Genus Innovation Limited (4) M.K.J. Manufacturing Private Limited (4) M.K.J. Manufacturing Private Limited (4) M.K.J. Manufacturing Private Limited (4) M.K.J. Manufacturing Private Limited-		1 742 50	1 -
and 2,89,40,000 ordinary shares of \$ 0.1382 each) (Previous Year : 44,88,000 Ordinary Shares of \$ 0.5504 each, 13,00,000 Ordinary shares of \$ 1.000/- each and 2,89,40,000 Ordinary shares of \$ 0.1382 each) (d) Others: (1) Cube Fintex Private Limited (4,00,000 Equity Shares of Rs.10/- each fully paid up) (Previous Year : 4,00,000 Equity Shares of Rs.10/- each fully paid up) (2) Rajasthan Assets Management Company Private Limited (800 Equity Shares of Rs.100/- each fully paid up) (Previous Year : 800 Equity Shares of Rs.100/- each fully paid up) (Previous Year : 800 Equity Shares of Rs.100/- each fully paid up) (Previous Year : 800 Equity Shares of Rs.100/- each fully paid up) (Previous Year : 60,000 Equity Shares of Rs.10/- each fully paid up) (Previous Year : 60,000 Equity Shares of Rs.10/- each fully paid up) (Previous Year : 60,000 Equity Shares of Rs.10/- each fully paid up) (Previous Year : 60,000 Equity Shares of Rs.10/- each fully paid up) (Previous Year : 60,000 Equity Shares of Rs.10/- each fully paid up) (Previous Year : 60,000 Equity Shares of Rs.10/- each fully paid up) (Drevious Year : 60,000 Equity Shares of Rs.10/- each fully paid up) (Drevious Year : 60,000 Equity Shares of Rs.10/- each fully paid up) (Drevious Year : 60,000 Equity Shares of Rs.10/- each fully paid up) Other non-current investments: (a) Associates: (b) Share application money: (c) Greentech Mega Food Park Private Limited (c) Share application money: (c) Greus International Commodities Limited (c) Genus International Commodities Limited (c) M.K.J. Manufacturing Private Limited (c) M.K.J. Man		1,745.56	1,7
(Previous Year : 44,88,000 Ordinary Shares of \$ 0.5504 each, 13,00,000 Ordinary shares of \$ 1.000/- each and 2,89,40,000 Ordinary shares of \$ 0.1382 each)(d)(d) Others: (1) Cube Fintex Private Limited400.0044(4,00,000 Equity Shares of Rs.10/- each fully paid up) (Previous Year : 4,00,000 Equity Shares of Rs.10/- each fully paid up) (Previous Year : 4,00,000 Equity Shares of Rs.10/- each fully paid up) (Previous Year : 4,00,000 Equity Shares of Rs.10/- each fully paid up) (2) Rajasthan Assets Management Company Private Limited (800 Equity Shares of Rs.100/- each fully paid up) (Previous Year : 800 Equity Shares of Rs.100/- each fully paid up) (Previous Year : 60,000 Equity Shares of Rs.10/- each fully paid up) (Previous Year : 60,000 Equity Shares of Rs.10/- each fully paid up) (Previous Year : 60,000 Equity Shares of Rs.10/- each fully paid up) (Previous Year : 60,000 Equity Shares of Rs.10/- each fully paid up) (Previous Year : 60,000 Equity Shares of Rs.10/- each fully paid up) (Previous Year : 60,000 Equity Shares of Rs.10/- each fully paid up)300.00Investment in preference shares: (a) Associates: (1) Virtuous Urja Limited (5,00,000 - 10% Cumulative Redeemable Preference Shares of Rs.100/- each fully paid up)500.00Other non-current investments: (a) Share application money: (1) Greentech Mega Food Park Private Limited (2) Genus International Commodities Limited (2) Genus International Commodities Limited (3) Genus Innovation Limited (4) M.K.J. Manufacturing Private Limited <br< td=""><td></td><td></td><td></td></br<>			
of \$ 1.000/- each and 2,89,40,000 Ordinary shares of \$ 0.1382 each)(d) Others:400.00(1) Cube Fintex Private Limited400.00(4,00,000 Equity Shares of Rs.10/- each fully paid up)400.00(Previous Year : 4,00,000 Equity Shares of Rs.10/- each fully paid up)0.80(2) Rajasthan Assets Management Company Private Limited0.80(800 Equity Shares of Rs.100/- each fully paid up)0.80(9) OPrevious Year : 800 Equity Shares of Rs.100/- each fully paid up)300.00(13) Sheetal Impex Private Limited300.00(6),000 Equity Shares of Rs.10/- each fully paid up)300.00(14) Virtuous Year : 60,000 Equity Shares of Rs.10/- each fully paid up)500.00(15) (0,000 Equity Shares of Rs.10/- each fully paid up)500.00(15) Virtuous Urja Limited500.00(10) Virtuous Urja Limited500.00(11) Greentech Mega Food Park Private Limited29.55(2) Genus International Commodities Limited110.00(3) Genus Innovation Limited400.00(4) M.K.J. Manufacturing Private Limited400.00			
(d) Others:400.00(1) Cube Fintex Private Limited400.00(4,00,000 Equity Shares of Rs.10/- each fully paid up)400.00(Previous Year : 4,00,000 Equity Shares of Rs.10/- each fully paid up)0.80(2) Rajasthan Assets Management Company Private Limited0.80(800 Equity Shares of Rs.100/- each fully paid up)0.80(Previous Year : 800 Equity Shares of Rs.100/- each fully paid up)300.00(3) Sheetal Impex Private Limited300.00(60,000 Equity Shares of Rs.10/- each fully paid up)300.00(Previous Year : 60,000 Equity Shares of Rs.10/- each fully paid up)500.00(Previous Year : 60,000 Equity Shares of Rs.10/- each fully paid up)500.00(1) Virtuous Urja Limited500.00(5,00,000 - 10% Cumulative Redeemable Preference Shares of Rs.100/- each fully paid up)500.00Other non-current investments: (a) Share application money: (1) Greentech Mega Food Park Private Limited29.55(2) Genus International Commodites Limited110.00(3) Genus Innovation Limited400.00(4) M.K.J. Manufacturing Private Limited400.00			
(1) Cube Fintex Private Limited400.004(4,00,000 Equity Shares of Rs.10/- each fully paid up) (Previous Year : 4,00,000 Equity Shares of Rs.10/- each fully paid up)0.800.80(2) Rajasthan Assets Management Company Private Limited (800 Equity Shares of Rs.100/- each fully paid up) (Previous Year : 800 Equity Shares of Rs.100/- each fully paid up) (Previous Year : 800 Equity Shares of Rs.100/- each fully paid up) (G) Sheetal Impex Private Limited (60,000 Equity Shares of Rs.10/- each fully paid up) (Previous Year : 60,000 Equity Shares of Rs.10/- each fully paid up) (Previous Year : 60,000 Equity Shares of Rs.10/- each fully paid up)300.003Investment in preference shares: (a) Associates: (1) Virtuous Urja Limited (5,00,000 - 10% Cumulative Redeemable Preference Shares of Rs.100/- each fully paid up)500.00500.00Other non-current investments: (a) Share application money: (1) Greentech Mega Food Park Private Limited (2) Genus Innovation Limited 			
(4,00,000 Equity Shares of Rs.10/- each fully paid up) (Previous Year : 4,00,000 Equity Shares of Rs.10/- each fully paid up)0.80(2) Rajasthan Assets Management Company Private Limited0.80(800 Equity Shares of Rs.100/- each fully paid up) (Previous Year : 800 Equity Shares of Rs.100/- each fully paid up)300.00(3) Sheetal Impex Private Limited300.00(6),000 Equity Shares of Rs.10/- each fully paid up) (Previous Year : 60,000 Equity Shares of Rs.10/- each fully paid up) (Previous Year : 60,000 Equity Shares of Rs.10/- each fully paid up)Investment in preference shares: (a) Associates: (1) Virtuous Urja Limited (5,00,000 - 10% Cumulative Redeemable Preference Shares of Rs.100/- each fully paid up)500.00Other non-current investments: (a) Share application money: (1) Greentech Mega Food Park Private Limited (2) Genus International Commodities Limited (3) Genus Innovation Limited (3) Genus Innovation Limited (4) M.K.J. Manufacturing Private Limited29.55		400.00	/
(Previous Year : 4,00,000 Equity Shares of Rs.10/- each fully paid up)0.80(2) Rajasthan Assets Management Company Private Limited0.80(800 Equity Shares of Rs.10/- each fully paid up)0.80(Previous Year : 800 Equity Shares of Rs.10/- each fully paid up)300.00(3) Sheetal Impex Private Limited300.00(60,000 Equity Shares of Rs.10/- each fully paid up)300.00(Previous Year : 60,000 Equity Shares of Rs.10/- each fully paid up)300.00(Previous Year : 60,000 Equity Shares of Rs.10/- each fully paid up)300.00(a) Associates:500.00(a) Associates:500.00(b) Virtuous Urja Limited500.00(c) 5,00,000 - 10% Cumulative Redeemable Preference Shares of Rs.100/- each fully paid up)500.00Other non-current investments:29.55(a) Share application money:110.00(a) Share application money:110.00(a) Genus International Commodities Limited29.55(2) Genus International Commodities Limited400.00(4) M.K.J. Manufacturing Private Limited400.00		400.00	-
(2) Rajasthan Assets Management Company Private Limited0.80(800 Equity Shares of Rs.100/- each fully paid up)(Previous Year : 800 Equity Shares of Rs.100/- each fully paid up)(3) Sheetal Impex Private Limited300.00(60,000 Equity Shares of Rs.10/- each fully paid up)300.00(Previous Year : 60,000 Equity Shares of Rs.10/- each fully paid up)300.00(Investment in preference shares:500.00(a) Associates:500.00(1) Virtuous Urja Limited500.00(5,00,000 - 10% Cumulative Redeemable Preference Shares of Rs.100/- each fully paid up)500.00Other non-current investments:29.55(a) Share application money:110.00(1) Greentech Mega Food Park Private Limited29.55(2) Genus International Commodities Limited110.00(3) Genus Innovation Limited400.00(4) M.K.J. Manufacturing Private Limited-			
(800 Equity Shares of Rs.100/- each fully paid up) (Previous Year : 800 Equity Shares of Rs.100/- each fully paid up)300.00(3) Sheetal Impex Private Limited (60,000 Equity Shares of Rs.10/- each fully paid up) (Previous Year : 60,000 Equity Shares of Rs.10/- each fully paid up)300.00Investment in preference shares: (a) Associates: (1) Virtuous Urja Limited (5,00,000 - 10% Cumulative Redeemable Preference Shares of Rs.100/- each fully paid up)500.00Other non-current investments: (a) Share application money: (1) Greentech Mega Food Park Private Limited (2) Genus International Commodities Limited (3) Genus Innovation Limited (4) M.K.J. Manufacturing Private Limited (4) M.K.J. Manufacturing Private Limited29.55		0.00	
(Previous Year : 800 Equity Shares of Rs.100/- each fully paid up)300.00(3) Sheetal Impex Private Limited (60,000 Equity Shares of Rs.10/- each fully paid up) (Previous Year : 60,000 Equity Shares of Rs.10/- each fully paid up)300.00Investment in preference shares: (a) Associates: (1) Virtuous Urja Limited (5,00,000 - 10% Cumulative Redeemable Preference Shares of Rs.100/- each fully paid up)500.00Other non-current investments: (a) Share application money: (1) Greentech Mega Food Park Private Limited (2) Genus International Commodities Limited (3) Genus Innovation Limited (4) M.K.J. Manufacturing Private Limited29.55		0.80	
(3) Sheetal Impex Private Limited (60,000 Equity Shares of Rs.10/- each fully paid up) (Previous Year : 60,000 Equity Shares of Rs.10/- each fully paid up)300.003Investment in preference shares: (a) Associates: (1) Virtuous Urja Limited (5,00,000 - 10% Cumulative Redeemable Preference Shares of Rs.100/- each fully paid up)500.00500.00Other non-current investments: (a) Share application money: (1) Greentech Mega Food Park Private Limited (2) Genus International Commodities Limited (3) Genus Innovation Limited (4) M.K.J. Manufacturing Private Limited29.55			
(60,000 Equity Shares of Rs.10/- each fully paid up) (Previous Year : 60,000 Equity Shares of Rs.10/- each fully paid up)Investment in preference shares: (a) Associates: (1) Virtuous Urja Limited (5,00,000 - 10% Cumulative Redeemable Preference Shares of Rs.100/- each fully paid up)500.00Other non-current investments: (a) Share application money: (1) Greentech Mega Food Park Private Limited (2) Genus International Commodities Limited (3) Genus Innovation Limited (4) M.K.J. Manufacturing Private Limited29.55 (10)		200.00	
(Previous Year : 60,000 Equity Shares of Rs.10/- each fully paid up)         Investment in preference shares:         (a) Associates:         (1) Virtuous Urja Limited         (5,00,000 - 10% Cumulative Redeemable Preference Shares of Rs.100/-         each fully paid up)         Other non-current investments:         (a) Share application money:         (1) Greentech Mega Food Park Private Limited         29.55         (2) Genus International Commodities Limited         (3) Genus Innovation Limited         (4) M.K.J. Manufacturing Private Limited		300.00	3
Investment in preference shares:       (a) Associates:       500.00         (1) Virtuous Urja Limited       500.00         (5,00,000 - 10% Cumulative Redeemable Preference Shares of Rs.100/-       500.00         (a) Share application money:       (a) Share application money:         (1) Greentech Mega Food Park Private Limited       29.55         (2) Genus International Commodities Limited       110.00         (3) Genus Innovation Limited       400.00         (4) M.K.J. Manufacturing Private Limited       -			
(a) Associates:       500.00         (1) Virtuous Urja Limited       500.00         (5,00,000 - 10% Cumulative Redeemable Preference Shares of Rs.100/-       500.00         each fully paid up)       0         Other non-current investments:       29.55         (1) Greentech Mega Food Park Private Limited       29.55         (2) Genus International Commodities Limited       110.00         (3) Genus Innovation Limited       400.00         (4) M.K.J. Manufacturing Private Limited       -	(Previous Year : 60,000 Equity Shares of Rs.10/- each fully paid up)		
(a) Associates:       500.00         (1) Virtuous Urja Limited       500.00         (5,00,000 - 10% Cumulative Redeemable Preference Shares of Rs.100/-       500.00         each fully paid up)       0         Other non-current investments:       29.55         (1) Greentech Mega Food Park Private Limited       29.55         (2) Genus International Commodities Limited       110.00         (3) Genus Innovation Limited       400.00         (4) M.K.J. Manufacturing Private Limited       -			
(1) Virtuous Urja Limited (5,00,000 - 10% Cumulative Redeemable Preference Shares of Rs.100/- each fully paid up)500.00Other non-current investments: (a) Share application money: (1) Greentech Mega Food Park Private Limited29.55(2) Genus International Commodities Limited110.00(3) Genus Innovation Limited400.00(4) M.K.J. Manufacturing Private Limited-			
(5,00,000 - 10% Cumulative Redeemable Preference Shares of Rs.100/- each fully paid up) Other non-current investments: (a) Share application money: (1) Greentech Mega Food Park Private Limited 29.55 (2) Genus International Commodities Limited 110.00 (3) Genus Innovation Limited 400.00 (4) M.K.J. Manufacturing Private Limited -		E00.00	
each fully paid up) Other non-current investments: (a) Share application money: (1) Greentech Mega Food Park Private Limited 29.55 (2) Genus International Commodities Limited 110.00 (3) Genus Innovation Limited 400.00 (4) M.K.J. Manufacturing Private Limited -		500.00	
Other non-current investments:       (a) Share application money:         (1) Greentech Mega Food Park Private Limited       29.55         (2) Genus International Commodities Limited       110.00         (3) Genus Innovation Limited       400.00         (4) M.K.J. Manufacturing Private Limited       -			
(a) Share application money: (1) Greentech Mega Food Park Private Limited29.55(2) Genus International Commodities Limited110.00(3) Genus Innovation Limited400.00(4) M.K.J. Manufacturing Private Limited-	each fully paid up)		
(a) Share application money: (1) Greentech Mega Food Park Private Limited29.55(2) Genus International Commodities Limited110.00(3) Genus Innovation Limited400.00(4) M.K.J. Manufacturing Private Limited-	Other non-current investments		
(1) Greentech Mega Food Park Private Limited29.55(2) Genus International Commodities Limited110.00(3) Genus Innovation Limited400.00(4) M.K.J. Manufacturing Private Limited-			
(2) Genus International Commodities Limited110.00(3) Genus Innovation Limited400.00(4) M.K.J. Manufacturing Private Limited-		29 55	
(3) Genus Innovation Limited 400.00 (4) M.K.J. Manufacturing Private Limited -			
(4) M.K.J. Manufacturing Private Limited -			
		400.00	
Less: Provision for diminution in value of investments -			
	Less: Provision for diminution in value of investments	_	



14	Long-term loans and advances:		
	(Unsecured and considered good)	As at	As at
	Particulars	March 31, 2013	AS at March 31, 2012
		(Rs. in Lacs)	(Rs. in Lacs)
	Security deposits	302.00	187.82
	Loans and advances to related parties [Refer Note 47]	1,309.28	905.55
	Loans to bodies corporate and others	10,583.78	9,822.48
	TOTAL	12,195.06	10,915.85
15	Other non-current assets: (Unsecured and considered good)		
		As at	As at
	Particulars	March 31, 2013	March 31, 2012
		(Rs. in Lacs)	(Rs. in Lacs)
	Claim receivable-insurance	83.43	82.31
	TOTAL	83.43	82.31
16	Inventories:		
	(Valued and certified by the management)		0 1
	Particulars	As at March 31, 2013	As at March 31, 2012
		(Rs. in Lacs)	(Rs. in Lacs)
	Raw materials	5,676.90	4,224.95
	Work-in-progress	1,270.26	2,792.59
	Finished goods	2,757.42	2,001.94
	TOTAL	9,704.58	9,019.48
17	Trade receivables:		
	(Unsecured and considered good)		
	Deutionieus	As at	As at
	Particulars	March 31, 2013	March 31, 2012
	Outstanding for a period exceeding six months from the date they are due for payments	(Rs. in Lacs)	(Rs. in Lacs)
			0 715 56
		8,256.26 27.865.29	9,215.56 34.311.22
	Other trade receivables TOTAL	27,865.29 36,121.55	9,215.56 34,311.22 <b>43,526.78</b>
10	Other trade receivables TOTAL	27,865.29	34,311.22
18	Other trade receivables	27,865.29 <b>36,121.55</b>	34,311.22 43,526.78
18	Other trade receivables TOTAL	27,865.29	34,311.22
18	Other trade receivables TOTAL Cash and cash equivalents:	27,865.29 36,121.55 As at	34,311.22 43,526.78 As at
18	Other trade receivables TOTAL Cash and cash equivalents:	27,865.29 36,121.55 As at March 31, 2013	34,311.22 43,526.78 As at March 31, 2012
18	Other trade receivables TOTAL Cash and cash equivalents: Particulars Cash and cash equivalents: (i) Balances with banks	27,865.29 36,121.55 As at March 31, 2013 (Rs. in Lacs)	34,311.22 43,526.78 As at March 31, 2012 (Rs. in Lacs)
18	Other trade receivables TOTAL Cash and cash equivalents: Particulars Cash and cash equivalents: (i) Balances with banks (a) In current accounts	27,865.29 <b>36,121.55</b> As at March 31, 2013 (Rs. in Lacs) 361.00	34,311.22 43,526.78 As at March 31, 2012 (Rs. in Lacs) 438.37
18	Other trade receivables TOTAL Cash and cash equivalents: Particulars Cash and cash equivalents: (i) Balances with banks (a) In current accounts (b) In foreign currency account	27,865.29 36,121.55 As at March 31, 2013 (Rs. in Lacs) 361.00 5.32	34,311.22 43,526.78 As at March 31, 2012 (Rs. in Lacs) 438.37 0.85
18	Other trade receivables TOTAL Cash and cash equivalents: Particulars Cash and cash equivalents: (i) Balances with banks (a) In current accounts (b) In foreign currency account (ii) Cash on hand	27,865.29 36,121.55 As at March 31, 2013 (Rs. in Lacs) 361.00	34,311.22 43,526.78 As at March 31, 2012 (Rs. in Lacs) 438.37
18	Other trade receivables TOTAL Cash and cash equivalents: Particulars Cash and cash equivalents: (i) Balances with banks (a) In current accounts (b) In foreign currency account (ii) Cash on hand Earmarked balances with Bank:	27,865.29 <b>36,121.55</b> As at March 31, 2013 (Rs. in Lacs) 361.00 5.32 20.94	34,311.22 43,526.78 As at March 31, 2012 (Rs. in Lacs) 438.37 0.85 17.29
18	Other trade receivables TOTAL Cash and cash equivalents: Particulars Cash and cash equivalents: (i) Balances with banks (a) In current accounts (b) In foreign currency account (ii) Cash on hand Earmarked balances with Bank: (i) Unpaid/unclaimed dividend accounts	27,865.29 36,121.55 As at March 31, 2013 (Rs. in Lacs) 361.00 5.32	34,311.22 43,526.78 As at March 31, 2012 (Rs. in Lacs) 438.37 0.85
18	Other trade receivables TOTAL Cash and cash equivalents: Particulars Cash and cash equivalents: (i) Balances with banks (a) In current accounts (b) In foreign currency account (ii) Cash on hand Earmarked balances with Bank:	27,865.29 <b>36,121.55</b> As at March 31, 2013 (Rs. in Lacs) 361.00 5.32 20.94	34,311.22 43,526.78 As at March 31, 2012 (Rs. in Lacs) 438.37 0.85 17.29
18	Other trade receivables TOTAL Cash and cash equivalents: Particulars Cash and cash equivalents: (i) Balances with banks (a) In current accounts (b) In foreign currency account (ii) Cash on hand Earmarked balances with Bank: (i) Unpaid/unclaimed dividend accounts Deposit accounts held against margin money or security against the borrowings, guarantees, etc.:	27,865.29 <b>36,121.55</b> <b>As at</b> <b>March 31, 2013</b> (Rs. in Lacs) 361.00 5.32 20.94 23.23	34,311.22 43,526.78 As at March 31, 2012 (Rs. in Lacs) 438.37 0.85 17.29 28.34
	Other trade receivables TOTAL Cash and cash equivalents: Particulars Cash and cash equivalents: (i) Balances with banks (a) In current accounts (b) In foreign currency account (ii) Cash on hand Earmarked balances with Bank: (i) Unpaid/unclaimed dividend accounts Deposit accounts held against margin money or security against the borrowings, guarantees, etc.: (i) FDR accounts [includes FDs of Rs.1323.95 lac (Previous Year: Rs.2000 lac) with maturity of more than 12 months]	27,865.29 <b>36,121.55</b> <b>As at</b> <b>March 31, 2013</b> (Rs. in Lacs) 361.00 5.32 20.94 23.23 2,511.36	34,311.22 43,526.78 As at March 31, 2012 (Rs. in Lacs) 438.37 0.85 17.29 28.34 2,226.64
	Other trade receivables TOTAL Cash and cash equivalents: Particulars Cash and cash equivalents: (i) Balances with banks (a) In current accounts (b) In foreign currency account (ii) Cash on hand Earmarked balances with Bank: (i) Unpaid/unclaimed dividend accounts Deposit accounts held against margin money or security against the borrowings, guarantees, etc.: (i) FDR accounts [includes FDs of Rs.1323.95 lac (Previous Year: Rs.2000 lac) with maturity of more than 12 months] TOTAL	27,865.29 <b>36,121.55</b> <b>As at</b> <b>March 31, 2013</b> (Rs. in Lacs) 361.00 5.32 20.94 23.23 2,511.36	34,311.22 43,526.78 As at March 31, 2012 (Rs. in Lacs) 438.37 0.85 17.29 28.34 2,226.64
	Other trade receivables         TOTAL         Cash and cash equivalents:         Particulars         Cash and cash equivalents:         (i) Balances with banks         (a) In current accounts         (b) In foreign currency account         (ii) Cash on hand         Earmarked balances with Bank:         (i) Unpaid/unclaimed dividend accounts         Deposit accounts held against margin money or security against the borrowings, guarantees, etc.:         (i) FDR accounts [includes FDs of Rs.1323.95 lac (Previous Year: Rs.2000 lac) with maturity of more than 12 months]         TOTAL         Short-term loans and advances:         (Unsecured and considered good)	27,865.29 <b>36,121.55</b> <b>As at</b> <b>March 31, 2013</b> (Rs. in Lacs) 361.00 5.32 20.94 23.23 2,511.36 <b>2,921.85</b>	34,311.22 43,526.78 As at March 31, 2012 (Rs. in Lacs) 438.37 0.85 17.29 28.34 2,226.64 2,711.49 As at
	Other trade receivables TOTAL Cash and cash equivalents: Particulars Cash and cash equivalents: (i) Balances with banks (a) In current accounts (b) In foreign currency account (ii) Cash on hand Earmarked balances with Bank: (i) Unpaid/unclaimed dividend accounts Deposit accounts held against margin money or security against the borrowings, guarantees, etc.: (i) FDR accounts [includes FDs of Rs.1323.95 lac (Previous Year: Rs.2000 lac) with maturity of more than 12 months] TOTAL Short-term loans and advances:	27,865.29 36,121.55 As at March 31, 2013 (Rs. in Lacs) 361.00 5.32 20.94 23.23 2,511.36 2,921.85 As at March 31, 2013	34,311.22 43,526.78 As at March 31, 2012 (Rs. in Lacs) 438.37 0.85 17.29 28.34 2,226.64 2,711.49 As at March 31, 2012
	Other trade receivables         TOTAL         Cash and cash equivalents:         Particulars         Cash and cash equivalents:         (i)         (a) In current accounts         (b) In foreign currency account         (ii) Cash on hand         Earmarked balances with Bank:         (i) Unpaid/unclaimed dividend accounts         Deposit accounts held against margin money or security against the borrowings, guarantees, etc.:         (i) FDR accounts [includes FDs of Rs.1323.95 lac (Previous Year: Rs.2000 lac) with maturity of more than 12 months]         TOTAL         Short-term loans and advances:         (Unsecured and considered good)         Particulars	27,865.29 36,121.55 As at March 31, 2013 (Rs. in Lacs) 361.00 5.32 20.94 23.23 2,511.36 2,921.85 As at March 31, 2013 (Rs. in Lacs)	34,311.22 43,526.78 As at March 31, 2012 (Rs. in Lacs) 438.37 0.85 17.29 28.34 2,226.64 2,711.49 As at March 31, 2012 (Rs. in Lacs)
	Other trade receivables         TOTAL         Cash and cash equivalents:         Particulars         Cash and cash equivalents:         (i)         (a) In current accounts         (b) In foreign currency account         (ii) Cash on hand         Earmarked balances with Bank:         (i) Unpaid/unclaimed dividend accounts         Deposit accounts held against margin money or security against the borrowings, guarantees, etc.:         (i) FDR accounts [includes FDs of Rs.1323.95 lac (Previous Year: Rs.2000 lac) with maturity of more than 12 months]         TOTAL         Short-term loans and advances:         (Unsecured and considered good)         Particulars         Security deposits	27,865.29 36,121.55 36,121.55 As at March 31, 2013 (Rs. in Lacs) 361.00 5.32 20.94 23.23 2,511.36 2,921.85 As at March 31, 2013 (Rs. in Lacs) 709.68	34,311.22 43,526.78 As at March 31, 2012 (Rs. in Lacs) 438.37 0.85 17.29 28.34 2,226.64 2,711.49 28.34 2,226.64 2,711.49 Ks at March 31, 2012 (Rs. in Lacs) 374.02
	Other trade receivables         TOTAL         Cash and cash equivalents:         Particulars         Cash and cash equivalents:         (i)         (a) In current accounts         (b) In foreign currency account         (ii) Cash on hand         Earmarked balances with Bank:         (i) Unpaid/unclaimed dividend accounts         Deposit accounts held against margin money or security against the borrowings, guarantees, etc.:         (i) FDR accounts [includes FDs of Rs.1323.95 lac (Previous Year: Rs.2000 lac) with maturity of more than 12 months]         TOTAL         Short-term loans and advances:         (Unsecured and considered good)         Particulars	27,865.29 36,121.55 As at March 31, 2013 (Rs. in Lacs) 361.00 5.32 20.94 23.23 2,511.36 2,921.85 As at March 31, 2013 (Rs. in Lacs)	34,311.22 43,526.78 As at March 31, 2012 (Rs. in Lacs) 438.37 0.85 17.29 28.34 2,226.64 2,711.49 As at March 31, 2012 (Rs. in Lacs)
	Other trade receivables         TOTAL         Cash and cash equivalents:         Particulars         Cash and cash equivalents:         (i) Balances with banks         (a) In current accounts         (b) In foreign currency account         (ii) Cash on hand         Earmarked balances with Bank:         (i) Unpaid/unclaimed dividend accounts         Deposit accounts held against margin money or security against the borrowings, guarantees, etc.:         (i) FDR accounts [includes FDs of Rs.1323.95 lac (Previous Year: Rs.2000 lac) with maturity of more than 12 months]         TOTAL         Short-term loans and advances:         (Unsecured and considered good)         Particulars         Security deposits         Advances to employees	27,865.29 36,121.55 36,121.55 As at March 31, 2013 (Rs. in Lacs) 361.00 5.32 20.94 23.23 2,511.36 2,921.85 2,921.85 As at March 31, 2013 (Rs. in Lacs) 709.68 119.10	34,311.22 43,526.78 As at March 31, 2012 (Rs. in Lacs) (Rs. in Lacs) 28.34 2,226.64 2,711.49 28.34 2,226.64 2,711.49 (Rs. in Lacs) 374.02 186.07
	Other trade receivables         TOTAL         Cash and cash equivalents:         Particulars         Cash and cash equivalents:         (i) Balances with banks         (a) In current accounts         (b) In foreign currency account         (ii) Cash on hand         Earmarked balances with Bank:         (i) Unpaid/unclaimed dividend accounts         Deposit accounts held against margin money or security against the borrowings, guarantees, etc.:         (i) FDR accounts [includes FDs of Rs.1323.95 lac (Previous Year: Rs.2000 lac) with maturity of more than 12 months]         TOTAL         Short-term loans and advances:         (Unsecured and considered good)         Particulars         Security deposits         Advances to employees         Advances to supplier	27,865.29 36,121.55 36,121.55 As at March 31, 2013 (Rs. in Lacs) 361.00 5.32 20.94 23.23 2,511.36 2,921.85 As at March 31, 2013 (Rs. in Lacs) 709.68 119.10 632.00	34,311.22 43,526.78 As at March 31, 2012 (Rs. in Lacs) (Rs. in Lacs) 28.34 2,226.64 2,711.49 (Rs. in Lacs) (Rs. in Lacs) 374.02 186.07 601.38
	Other trade receivables         TOTAL         Cash and cash equivalents:         Particulars         Cash and cash equivalents:         (i) Balances with banks <ul> <li>(a) In current accounts</li> <li>(b) In foreign currency account</li> <li>(ii) Cash on hand</li> </ul> Earmarked balances with Bank:       (i) Unpaid/unclaimed dividend accounts         Deposit accounts held against margin money or security against the borrowings, guarantees, etc.:       (i)         (i) PDR accounts [includes FDs of Rs.1323.95 lac (Previous Year: Rs.2000 lac) with maturity of more than 12 months]       TOTAL         Short-term loans and advances:       (Unsecured and considered good)         Particulars       Security deposits         Advances to employees       Advances to supplier         Claim and other receivable       Prepaid expenses         Balances with government authorities:       (Unortice Science)	27,865.29 36,121.55 36,121.55 As at March 31, 2013 (Rs. in Lacs) 361.00 5.32 20.94 23.23 2,511.36 2,921.85 2,511.36 2,921.85 (Rs. in Lacs) 709.68 119.10 632.00 36.47	34,311.22 43,526.78 As at March 31, 2012 (Rs. in Lacs) (Rs. in Lacs) 438.37 0.85 17.29 28.34 2,226.64 2,711.49 28.34 (Rs. in Lacs) (Rs. in Lacs) 374.02 186.07 601.38 20.09
	Other trade receivables TOTAL Cash and cash equivalents: Particulars Cash and cash equivalents: (i) Balances with banks (a) In current accounts (b) In foreign currency account (ii) Cash on hand Earmarked balances with Bank: (i) Unpaid/unclaimed dividend accounts Deposit accounts held against margin money or security against the borrowings, guarantees, etc.: (i) FDR accounts [includes FDs of Rs.1323.95 lac (Previous Year: Rs.2000 lac) with maturity of more than 12 months] TOTAL Short-term loans and advances: (Unsecured and considered good) Particulars Security deposits Advances to employees Advances to supplier Claim and other receivable Prepaid expenses Balances with government authorities: (i) CENVAT credit receivable	27,865.29 36,121.55 36,121.55 36,121.55 361.00 5.32 20.94 23.23 2,511.36 2,921.85 361.00 5.32 20.94 23.23 2,511.36 2,921.85 36,47 66.87 175.43	34,311.22 43,526.78 As at March 31, 2012 (Rs. in Lacs) (Rs. in Lacs) 438.37 0.85 17.29 28.34 2,226.64 2,711.49 2,226.64 2,711.49 (Rs. in Lacs) 374.02 186.07 601.38 20.09 159.89 74.99
	Other trade receivables TOTAL Cash and cash equivalents: Particulars Cash and cash equivalents: (i) Balances with banks (a) In current accounts (b) In foreign currency account (ii) Cash on hand Earmarked balances with Bank: (i) Unpaid/unclaimed dividend accounts Deposit accounts held against margin money or security against the borrowings, guarantees, etc.: (i) FDR accounts [includes FDs of Rs.1323.95 lac (Previous Year: Rs.2000 lac) with maturity of more than 12 months] TOTAL Short-term loans and advances: (Unsecured and considered good) Particulars Security deposits Advances to employees Advances to supplier Claim and other receivable Prepaid expenses Balances with government authorities: (i) CENVAT credit receivable (ii) VAT credit receivable	27,865.29 36,121.55 36,121.55 36,121.55 361.00 5.32 20.94 23.23 2,511.36 2,921.85 361.00 5.32 20.94 23.23 2,511.36 2,921.85 36,47 66.87 119.10 632.00 36.47 66.87 175.43 192.47	34,311.22 43,526.78 As at March 31, 2012 (Rs. in Lacs) (Rs. in Lacs) 438.37 0.85 17.29 28.34 2,226.64 2,711.49 (Rs. in Lacs) 374.02 186.07 601.38 20.09 159.89 74.99 115.78
	Other trade receivables         TOTAL         Cash and cash equivalents:         Particulars         Cash and cash equivalents:         (i) Balances with banks         (a) In current accounts         (b) In foreign currency account         (ii) Cash on hand         Earmarked balances with Bank:         (i) Unpaid/unclaimed dividend accounts         Deposit accounts held against margin money or security against the borrowings, guarantees, etc.:         (i) FDR accounts [includes FDs of Rs.1323.95 lac (Previous Year: Rs.2000 lac) with maturity of more than 12 months]         TOTAL         Short-term loans and advances:         (Unsecured and considered good)         Particulars         Security deposits         Advances to employees         Advances to supplier         Claim and other receivable         Prepaid expenses         Balances with government authorities:         (i) CENVAT credit receivable         (ii) WAT credit receivable         (iii) Service tax credit receivable	27,865.29 36,121.55 36,121.55 36,121.55 361.00 5.32 20.94 23.23 2,511.36 2,921.85 361.00 5.32 20.94 23.23 2,511.36 2,921.85 361.00 5.32 20.94 23.23 2,511.36 2,921.85 361.00 5.32 20.94 23.23 2,511.36 2,921.85 361.00 5.32 20.94 23.23 2,511.36 2,921.85 361.00 5.32 2,511.36 2,921.85 361.00 5.32 2,511.36 2,921.85 361.00 36.47 66.87 175.43 192.47 106.60	34,311.22 43,526.78 As at March 31, 2012 (Rs. in Lacs) 438.37 0.85 17.29 28.34 2,226.64 2,711.49 2,226.64 2,711.49 (Rs. in Lacs) 374.02 186.07 601.38 20.09 159.89 74.99 115.78 249.17
	Other trade receivables         TOTAL         Cash and cash equivalents:         Particulars         Cash and cash equivalents: <ul> <li>(i) Balances with banks</li> <li>(a) In current accounts</li> <li>(b) In foreign currency account</li> <li>(ii) Cash on hand</li> </ul> Earmarked balances with Bank: <ul> <li>(i) Unpaid/unclaimed dividend accounts</li> <li>Deposit accounts held against margin money or security against the borrowings, guarantees, etc.:</li> <li>(i) FDR accounts [includes FDs of Rs.1323.95 lac (Previous Year: Rs.2000 lac) with maturity of more than 12 months]               TOTAL               Short-term loans and advances:             <li>(Unsecured and considered good)</li> </li></ul> Particulars           Security deposits               Advances to employees               Advances to supplier               Claim and other receivable               Prepaid expenses               Balances with government authorities:               (ii) VAT credit receivable               (iii) Service tax credit receivable               (iii) VAT credit receivable               (iii) Service tax credit receivable               (iii) Service tax credit receivable <li>(iv) MAT credit entitlement:</li>	27,865.29 36,121.55 36,121.55 361.00 5.32 20.94 23.23 2,511.36 2,921.85 361.00 5.32 20.94 23.23 2,511.36 2,921.85 36.47 66.87 119.10 632.00 36.47 66.87 175.43 192.47 106.60 3,891.90	34,311.22 43,526.78 As at March 31, 2012 (Rs. in Lacs) 438.37 0.85 17.29 28.34 2,226.64 2,711.49 (Rs. in Lacs) 374.02 186.07 601.38 20.09 159.89 74.99 115.78 249.17 2,955.15
	Other trade receivables         TOTAL         Cash and cash equivalents:         Particulars         Cash and cash equivalents: <ul> <li>(i) Balances with banks</li> <li>(a) In current accounts</li> <li>(b) In foreign currency account</li> <li>(ii) Cash on hand</li> </ul> Earmarked balances with Bank: <ul> <li>(i) Unpaid/unclaimed dividend accounts</li> <li>Deposit accounts held against margin money or security against the borrowings, guarantees, etc.:</li> <li>(i) FDR accounts [includes FDs of Rs.1323.95 lac (Previous Year: Rs.2000 lac) with maturity of more than 12 months]</li> </ul> TOTAL    Short-term loans and advances:           (Unsecured and considered good)     Particulars Security deposits Advances to employees Advances to supplier Claim and other receivable Prepaid expenses Balances with government authorities: <ul> <li>(i) CENVAT credit receivable</li> <li>(ii) VAT credit receivable</li> <li>(iii) Service tax credit receivable</li> <li>(iii) Service tax credit receivable</li> <li>(iv) MAT credit receivable</li> <li>(iv) VAT credit entitlement:</li> <li>(v) VAT refund receivable</li> </ul>	27,865.29 36,121.55 36,121.55 36,100 5.32 20.94 23.23 2,511.36 2,921.85 361.00 5.32 20.94 23.23 2,511.36 2,921.85 36,47 66.87 119.10 632.00 36,47 66.87 175.43 192.47 106.60 3,891.90 430.00	34,311.22 43,526.78 As at March 31, 2012 (Rs. in Lacs) 438.37 0.85 17.29 28.34 2,226.64 2,711.49 (Rs. in Lacs) 374.02 186.07 601.38 20.09 159.89 74.99 115.78 249.17 2,955.15 606.38
	Other trade receivables         TOTAL         Cash and cash equivalents:         Particulars         Cash and cash equivalents: <ul> <li>(i) Balances with banks</li> <li>(a) In current accounts</li> <li>(b) In foreign currency account</li> <li>(ii) Cash on hand</li> </ul> Earmarked balances with Bank: <ul> <li>(i) Unpaid/unclaimed dividend accounts</li> <li>Deposit accounts held against margin money or security against the borrowings, guarantees, etc.:</li> <li>(i) FDR accounts [includes FDs of Rs.1323.95 lac (Previous Year: Rs.2000 lac) with maturity of more than 12 months]               TOTAL               Short-term loans and advances:             <li>(Unsecured and considered good)</li> </li></ul> Particulars           Security deposits               Advances to employees               Advances to supplier               Claim and other receivable               Prepaid expenses               Balances with government authorities:               (ii) VAT credit receivable               (iii) Service tax credit receivable               (iii) VAT credit receivable               (iii) Service tax credit receivable               (iii) Service tax credit receivable <li>(iv) MAT credit entitlement:</li>	27,865.29 36,121.55 36,121.55 361.00 5.32 20.94 23.23 2,511.36 2,921.85 361.00 5.32 20.94 23.23 2,511.36 2,921.85 361.00 5.32 20.94 23.23 2,511.36 2,921.85 36.47 66.87 119.10 632.00 36.47 66.87 175.43 192.47 106.60 3,891.90	34,311.22 43,526.78 As at March 31, 2012 (Rs. in Lacs) 438.37 0.85 17.29 28.34 2,226.64 2,711.49 (Rs. in Lacs) 374.02 186.07 601.38 20.09 159.89 74.99 115.78 249.17 2,955.15

20	Other current assets:
	Particulars
	Interest receivable
	Dividend receivable
	Unbilled revenue TOTAL
21	Revenue from operations:
	Particulars
	Sale of goods [Refer Note (i) below]
	Sale of services [Refer Note (ii) below]
	Other operating revenues [Refer Note (iii) below]
	Less:
	Excise duty TOTAL
	Note:
	Particulars
	(i) Sale of goods:
	<ul> <li>Electronic meters, UPS, inverters, batteries, components, electronic go</li> <li>Total - Sale of goods</li> </ul>
	(ii) Sale of services:
	<ul> <li>Development, errection and installation charges</li> </ul>
	Total - Sale of services
	(iii) Other operating revenues:
	<ul> <li>Sale of scrap</li> <li>Duty drawback and other supert incentives</li> </ul>
	Duty drawback and other export incentives Total - Other operating revenues
22	Other income:
	Particulars
	Dividend income
	Demmurage, deductions and LD written off in earlier years recove
	Other non-operating income [Refer Note (i) below]
	TOTAL (i) Other non-operating income:
	(i) Other hon-operating income.
	Particulars
	(a) Redemption of insurance policies
	(b) Rental for IT infrastructures
	<ul> <li>(c) Liabilities/provisions no longer required written back</li> <li>(d) Miscellaneous income</li> </ul>
	TOTAL
23	(a). Cost of materials consumed including errection:
	Particulars
	Opening stock
	Add: Purchases, installation and other expenses
	Less: Closing stock
	Cost of material consumed
	(b). Changes in inventories of finished goods and work-in-progre
	Particulars
	Inventories at the end of the year:
	(i) Finished goods
	(ii) Work-in-progress



	As at	As at
	March 31, 2013	March 31, 2012
	(Rs. in Lacs) 63.56	(Rs. in Lacs) 33.43
	0.68	-
	1,279.03	2,829.61
	1,343.27	2,863.04
	For the year ended	For the year ended
	March 31, 2013	March 31, 2012
	(Rs. in Lacs)	(Rs. in Lacs)
	64,491.94	70,210.68
	2,322.29	1,374.58
	156.07	143.88
	66,970.30	71,729.14
	1,736.72	1,181.00
	65,233.58	70,548.14
	For the year ended	For the year ended
	March 31, 2013 (Rs. in Lacs)	March 31, 2012 (Rs. in Lacs)
	(KS. III Lacs)	(KS. III Lacs)
ods and project related activities	64,491.94	70,210.68
	64,491.94	70,210.68
	2,322.29	1,374.58
	2,322.29	1,374.58
	114.10	131.16
	41.97	12.72
	156.07	143.88
	For the year ended	For the year ended
	March 31, 2013	, March 31, 2012
	(Rs. in Lacs)	(Rs. in Lacs)
	1.04	0.36
ered	474.64	-
	423.03	109.42
	898.71	109.78
	For the year ended	For the year ended
	March 31, 2013	March 31, 2012
	(Rs. in Lacs)	(Rs. in Lacs)
	-	35.94
	48.00 369.04	48.00 18.76
	5.99	6.72
	423.03	109.42
	E an altra a seconda al	For the second of
	For the year ended March 31, 2013	For the year ended March 31, 2012
	(Rs. in Lacs)	(Rs. in Lacs)
	4,224.95	5,737.14
	46,296.45	47,560.25
	50,521.40	53,297.39
	5,676.90	4,224.95
	44,844.50	49,072.44
255	For the year ended	For the year ended
	March 31, 2013	March 31, 2012
	(Rs. in Lacs)	(Rs. in Lacs)
	(	
	2,757.42	2,001.94
		2,001.94 2,792.59 4,794.53

Lees	optorios at the beginning of the year.			
	entories at the beginning of the year:	2 001 04	3 670 76	
	Finished goods	2,001.94	2,678.76	
(11)	Work-in-progress	2,792.59	2,303.72 4,982.48	
No	t (increase)/decrease	4,794.53 766.85	4,982.48	
ive	t (Increase)/ decrease	700.85	107.33	
4 Em	ployee benefits expense:			
		For the year ended	For the year ended	
Pai	rticulars	March 31, 2013	March 31, 2012	
		(Rs. in Lacs)	(Rs. in Lacs	
Sal	aries and wages	4,866.89	3,946.05	
Coi	ntributions to provident and other funds	279.41	201.45	
Sta	ff welfare expenses	140.59	106.93	
то	TAL	5,286.89	4,254.43	
5 Fin	ance cost:			
-		For the year ended	For the year ended	
Pai	rticulars	March 31, 2013	March 31, 2012	
		(Rs. in Lacs)	(Rs. in Lacs	
	erest expense on:			
	Term loans	115.43	13.64	
	Working capital	2,729.86	3,494.20	
(iii	) Trade payables, advances and others	572.99	613.67	
		3,418.28	4,121.51	
	nk charges	708.73	928.29	
Ne	t (gain)/loss on foreign currency transactions	307.01	1,356.42	
		4,434.02	6,406.22	
	ss: Interest income	1,897.49	1,661.49	
TO	TAL	2,536.53	4,744.73	
6 Otl	her expenses:			
	All sections	For the year ended	For the year ended	
Pai	rticulars	March 31, 2013	March 31, 2012	
	and the state of the second second	(Rs. in Lacs)	(Rs. in Lacs	
	Inufacturing expenses:	252.54	226.06	
	Power and fuel	352.54 149.57	226.06 75.72	
	Repairs and maintenance - buildings	254.55	125.09	
	) Repairs and maintenance - machinery ) Repairs and maintenance - others	100.41	75.55	
	Research and development expenses	670.31	617.18	
	) Quality control and testing	163.65	148.88	
	i) Misc. manufacturing expenses	1.34	148.88	
	ministration and other expenses:	1.54	1.40	
(i)		193.51	193.01	
(ii)		119.94	120.66	
	) Rates and taxes	115.27	94.24	
	) Postage and communication	100.12	98.37	
	Travelling and conveyance	715.86	655.91	
	) Printing and stationery	43.10	39.09	
	i) Donations and contributions	40.06	9.42	
	ii) Loss on fixed assets sold/scrapped/written off	20.40	2.45	
	) Legal and professional	367.38	488.99	
	Payments to auditors [Refer Notes (i) below]	9.62	8.32	
	) Demurrages, deductions and bad debts written off	1,728.30	2,549.16	
	i) Amortisation of deferred revenue expenditure	-	92.57	
	ii) Net loss on sale of investments/ Fixed assets:			
	) From current investments		5.96	
	v) Miscellaneous expenses	182.71	315.24	
	rketing, selling and distribution expenses:			
(i)		428.67	200.95	
(ii)		247.01	36.63	
	) Advertisement, publicity and business promotion	727.08	691.31	
	) Provision for warranty [Refer Note 40]	471.92	308.35	
	TAL	7,203.32	7,180.51	
	Notes:			
(i)	Payments to the auditors comprises (net of service tax input credit, where applicable):		Face also	
D	rticulare	For the year ended	For the year ended	
Pai	rticulars	March 31, 2013	March 31, 2012	
1	(a) As auditors - statutory audit	(Rs. in Lacs) 5.00	(Rs. in Lacs) 5.00	
	(a) As auditors - statutory audit	5.00	5.00	
		1 25	1 35	
	(b) For taxation matters	1.25		
		1.25 3.05 0.32	1.25 1.88 0.19	

27	<ol> <li>Extraordinary items Rs.75.76 lac (Previous Year: Rs.Nil) relate</li> <li>The compensation/adhoc relief from IOCL through RIICO aggincident on October 29, 2009 at IOCL depot adjoining to Jaipur uni of Hon'ble Rajasthan High Court ('RHC'). The RHC has further passbeen challenged by RIICO Ltd in writ revision petition dated Marhence now it charged to revenue. However, the RIICO Ltd has furt decision is still pending.</li> <li>Written off Book debts of Rs.1341.86 lac, which represent variot</li> </ol>
28	Details of prior period items (net):
	Particulars
	Prior period expenses TOTAL
29	Contingent liabilities and commitments (to the extent not provid (i) Capital commitments:
	Particulars
	The estimated amount of contracts remaining to be executed provided for (net of advances)
	(ii) Contingent liabilities (to the extent not provided for):
	Particulars
	Claims (net of counter claim filed by the Company) made against debts as these are not tenable in the opinion of the management of Corporate guarantees to banks / financial institutions to secure the Bank guarantee facility availed from bank for associate. Counter guarantees given by the Company against Bank Guarant margin money of Rs.1698.43 lac (Previous Year: Rs.1572.07 lac) wa Letters of credit outstanding at the end of the year, against wh against which margin money of Rs.115.77 lac (Previous Year: Rs.92 Income-tax demands contested in appeals. (In view of the set Authorities in earlier years' on similar issues in favour of company of the opinion that no material impact is likely to result.) Disputed demand of excise and service tax against which Rs.133
	deposited under protest. (No provision has been made in accoun said demands and filed the appeals with the respective appellate a Disputed demand of CST and VAT against which Rs.337.00 lacs (F under protest. (In opinion of the management, no provision demands on the grounds that there are reasonable chances of su the respective appellate authorities.) The compensation/adhoc relief from IOCL through RIICO was rec fire incident on October 29, 2009 at IOCL depot adjoining to Jaip been charged to revenue. However, the RIICO Ltd has further file
	2013 against the orders of RHC and decision is still pending.
30	Managerial remuneration (excluding contribution to gratuity fur and executive directors: Particulars
	Salary to chairman and executive directors
	Contribution to provident fund
	TOTAL Computation of net profit in accordance with Section 309 read w
	Net profit before taxation
	Add: Managerial remuneration Subsidies/bounties received from Government
	Fall in value of foreign currency monetary assets
	Loss on sale of/disposal of assets
	Provision for warranty spares/supplies Depreciation as provided in the Books
	Less: Depreciation as computed in terms of Section 350
	Net profit as per Section 309(5) of the Companies Act, 1956
	Permissible remuneration to the Managerial Personnel in terms of Remuneration to the Managerial Personnel
	<b>U U</b>



### es to followings:-

ggregating to Rs.1,417.62 lac was received in July, 2010 on account of blast/fire nit of the Company against submission of bank guarantee as per the order/direction ussed order allowing our writ petition on April 29, 2011. The said order has further ay 20, 2011.This revision petition was also rejected by RHC on February 27, 2013, rther filed D.B.Special Appeal (Writ) on May 14, 2013 against the orders of RHC and

ious deductions made by customers in respect of sales made in earlier years.

For the year ended	For the year ended
March 31, 2013	March 31, 2012
(Rs. in Lacs)	(Rs. in Lacs)
8.40	-
8.40	-

### ded for):

	As at	As at
	March 31, 2013	March 31, 2012
	(Rs. in Lacs)	(Rs. in Lacs)
d on capital account, to the extent not	591.78	323.12

	As at	As at
	March 31, 2013	March 31, 2012
	(Rs. in Lacs)	(Rs. in Lacs)
t the Company but not acknowledged as	199.28	298.10
t of the Company.	199.20	298.10
he credit facilities of associate.	18,500.00	14,500.00
	500.00	500.00
ntees issued by banks and against which was provided in the form of FDRs.	40,194.49	37,585.92
which material was to be received and 92.90 lac) was given in the form of FDRs.	2,349.18	2,128.36
ettled case laws, decisions of Appellate ny and/or on merits, the management is	2,344.60	739.37
31.72 lac (Previous Year: Rs.126.03 lac) nts since the Company has disputed the authorities.)	248.64	418.32
(Previous Year: Rs.137.30 lac) deposited n is considered necessary for disputed successful outcome of appeals filed with	2,046.83	856.31
eceived in July, 2010 on account of blast/ ipur unit of the Company. The same has led D.B.Special Appeal (Writ) on May 14,	1,417.62	-
und and provision for leave encashment	on retirement) paid/	payable to chairman
	For the year ended	For the year ended
	March 31, 2013	, March 31, 2012
	(Rs. in Lacs)	(Rs. in Lacs)
	480.00	165.90
	57.60	14.98
	537.60	180.88
with Section 198 and 349 of the Compar	nies Act, 1956	
· · · · · · · · · · · · · · · · · · ·		4,607.99
	537.60	
	110.22	
	307.01	

	110.22	
	307.01	
	20.40	
	104.01	
	886.21	
	858.39	1,107.06
		5,715.05
of Section 309 (@ 10%)		571.51
		537.60

Particulars         For the year ended March 31, 201         For the year ended March 31, 201           Baic Leftors extraordinary items)         (85, in Lacs)         4, 395, 62         6, 610,00           10         Net priorit antibusble to capity shares (11) Par value per share         1, 20, 00, 00, 00, 00, 00, 00, 00, 00, 00	31	Designed diluted country of the set				
Particularis         March 31, 2012         March 31, 2012           Basic (before extraordinary items)         (8, in Lass)         4,395,62         6,65100           (1) Weighted average number of equity shares.         10,5 arming part hare: basic (B)         2,07         4,22           Basic (before extraordinary items)         10,00         10,00         10,00         10,00           (1) Net profit attributable to equity shares         135,906,820         156,908,820         156,908,820           (10) Net profit attributable to equity shares         135,906,820         156,908,820         126,808,822           (10) Net profit attributable to equity shares         135,906,820         126,808,822         126,808,822           (10) Add Effect of stoco poor/yarrants, which are dilutive         975,722         0,620.00         10,806,820         126,808,822           (10) Add Effect of soco poor/yarrants, which are dilutive         975,122         20,808,822         126,808,822         12		Basic and diluted earnings per share:			For the year and a	For the year and
Basic Leffore extraordinary item)         (10. Net prof attributable to equity shares (before extraordinary item) (NL. In Lac)         4, 396, 62         6, 510, 00           (10) Weighted average number of equity shares         153, 956, 820         156, 986, 820         156, 986, 820           (10) Weighted average number of equity shares         156, 986, 820         156, 986, 820         156, 986, 820           (10) Weighted average number of equity shares         156, 986, 820         156, 986, 820         156, 986, 820           (10) Weighted average number of equity shares         156, 986, 820         156, 986, 820         156, 986, 820           (10) Weighted average number of equity shares         155, 986, 820         156, 986, 820         156, 986, 820           (10) Weighted average number of equity shares         155, 986, 820         156, 986, 820         156, 986, 820           (10) Weighted average number of equity shares         155, 986, 820         156, 986, 820         156, 986, 820           (10) Weighted average number of equity shares         155, 986, 820         156, 986, 820         156, 986, 820           (10) Weighted average number of equity shares         100         100         100         100           (10) Weighted average number of equity shares         155, 986, 820         155, 986, 820         155, 986, 820           (10) Weighted average number of equity shares		Particulars				•
(i) Weighted average number of equity shares     158:06.620     158:06.620       (ii) Par value per share     1.08:06.620     15.08.622       (ii) Weighted average number of equity shares of extraordinary items) [Rs. in Lacs]     4,457.23     6,51.00       (ii) Weighted average number of equity shares     158:06.680     15.69.082       (iii) Weighted average number of equity shares     158:06.680     15.69.082       (iii) Weighted average number of equity shares     158:06.680     15.69.08       (iii) Weighted average number of equity shares - for diuted brS     159:08.620     15.59.08       (iii) Weighted average number of equity shares - for diuted brS     159:08.620     15.59.08       (iii) Weighted average number of equity shares - for diuted brS     159:08.620     15.59.08       (iii) Weighted average number of equity shares - for diuted brS     159:08.620     15.59.08       (iii) Weighted average number of equity shares - for diuted brS     159:08.620     15.59.08       (iii) Weighted average number of equity shares - for diuted brS     159:08.62.02     158.90.628       (iii) Weighted average number of equity shares - for diuted brS     159:08.620     158.90.628       (iii) Addi Effect of suck opion/weighted average number of equity shares - for diuted brS     120     120       (iii) Addi Effect of suck opion/weighted average number of equity shares - for diuted brS     120     120       (iii) Addi E		Basic (before extraordinary items)				
(iii) Pervalue persiner         1.00         1.00           (iii) Clasming persiner - basic (bit)         2.77         4.22           Basic (ofter extraordinary items)         1.00         1.00         1.00           (i) Net profit attributable to equity shareholders (after extraordinary items) (Bit. In Lacs)         4.457.23         6.610.00           (ii) Net profit attributable to equity shareholders (before extraordinary items) (Bit. In Lacs)         4.396.627         6.010.00           (ii) Net profit attributable to equity shareholders (before extraordinary items) (Bit. In Lacs)         4.396.627         6.010.00           (ii) Net profit attributable to equity shareholders (before extraordinary items) (Bit. In Lacs)         4.396.627         6.010.00           (ii) Net profit attributable to equity shareholders (before extraordinary items) (Bit. In Lacs)         4.396.627         6.610.00           (ii) Net profit attributable to equity shareholders (before extraordinary items) (Bit. In Lacs)         4.477.23         6.610.00           (ii) Net profit attributable to equity shareholders (before extraordinary items) (Bit. In Lacs)         4.477.23         6.610.00           (ii) Net profit attributable to equity shareholders (before extraordinary items) (Bit. In Lacs)         4.477.23         6.610.00           (ii) Net profit attributable to equity shareholders (before extraordinary items) (Bit. In Lacs)         4.477.23         6.610.00           (iii) N		(i) Net profit attributable to equity shareholders (before extrac	ordinary items) (Rs. in	Lacs)	4,396.62	6,610.00
(iv) Larrings per share - bake (fks.)         2.77         4.2           Bois (after contradinary terms)         (K. Iv profit attributable to equity sharebulges (fiter extraordinary items) (Ks. In Lac.)         4.447.32         5.61.000           (iv) Weighted average number of equity shares         19.8,900,820         19.6,898,622         6.61.000           (iv) Earnings per share - bake (fks.)         2.80         4.22         0.1000         19.8,900,820         19.8,90		(ii) Weighted average number of equity shares			158,906,820	156,898,623
Searci (after extraordinary items)         4,457.23         6,510.00           (i) Net profit attributable to equity shares (item extraordinary items) (ite, in Lacs)         4,457.23         6,510.00           (ii) Veipited average number of equity shares         155,906.20         4.23         4.23           (ii) Net profit attributable to equity shares (item)         4,366.21         5.610.00         1.00           (ii) Net profit attributable to equity shares (item)         155,906.20         156,509.62         5.610.00           (ii) Net profit attributable to equity shares-for diluted EPS         159,206.20         158,906.20         156,509.62           (iii) Addit Effect of table copticy shares-for diluted EPS         10,00         10,00         10,00         10,00           (ii) Charming per share         10,00         10,00         10,00         10,00         10,00           (iii) Charming per share         11,00         10,00         10,00         10,00         10,00           (iii) Charming per share         11,00         10,00         10,00         10,00         10,00           (ii) Charming per share         10,00         10,00         10,00         10,00         10,00           (ii) Charming per share         10,00         10,00         10,00         10,00         10,00         10,00		(iii) Par value per share			1.00	1.00
(1)         Net profit attributable to equity shares         158,390,820         156,598,622           (10)         Velation are stare - basic (Rs.)         2.00         4.22           (10)         Velation are stare - basic (Rs.)         1.00         4.335,622         6,610,00           (10)         Velation are stare - basic (Rs.)         1.00         4.22           (10)         Net profit attributable to equity shares         1.58,396,820         1.56,398,622           (11)         Net profit attributable to equity shares - for diluted EPS         1.58,396,820         1.56,398,622           (11)         Add. Effect of stock option/wares, which are dilutive         2.76         4.11           (12)         Paralue per share - for diluted (FS)         1.58,396,820         1.56,398,622           (13)         Mater off attributable to equity shares - for diluted EPS         1.00         1.00           (10)         Net profit attributable to equity shares - for diluted EPS         1.59,398,622         1.56,398,622           (14)         Mater off attributable to equity shares - for diluted EPS         1.00         1.00         1.00           (14)         Mater off attributable to equity shares - for diluted EPS         1.02         1.68,306,820         1.65,306,822           (16)         Net profitent dift (FS)         1.28					2.77	4.21
(i) Weighted average number of equity shares     156,898,622       (ii) Par value per share     1.00       (ii) Weighted average number of equity shares     1.00       (ii) Weighted average number of equity shares     1.00       (iii) Yaraliae per share     1.00       (iii) Parvalue per share     1.00						
(ii) Parvalue per share         1.00         1.00           (iii) Clarming per share - back (Bs.)         2.80         4.22           Diuted (before extraordinary (tems))         1.05,098,627         5.630,000         5.630,000           (i) Weighted sverage number of equity shares - for diluted EPS         1.95,098,207         1.95,098,207         1.90,000         1.90,000,000           (ii) Weighted sverage number of equity shares - for diluted EPS         1.90,000         1.			dinary items) (Rs. in La	ics)	4,457.23	6,610.00
(in) farmings per share - basic (Rs.)     2.80     4.22       (i) Net profit attributable to equity sharesholders (before extraordinary items) (Rs. in Lacs)     4.396,620     158,906,620       (ii) Weighted average number of equity shares - for diluted EPS     157,922,020     375,182     2,008,197       (ii) Weighted average number of equity shares - for diluted EPS     158,206,620     156,808,622       (iii) Add. : ffreet of stock options/warrants, which are dilutive     375,732     2,008,197       (ii) Net profit attributable to equity shares - for diluted EPS     158,906,620     156,808,622       (ii) Net profit attributable to equity shares - for diluted EPS     158,906,620     156,808,622       (iii) Net profit attributable to equity shares - for diluted EPS     158,906,620     156,808,622       (iii) Add. : ffreet of stock options/warrants, which are dilutive     375,812     100,802       (iii) Add. : ffreet of stock options/warrants, which are dilutive     158,906,620     158,906,620       (iii) Add. : ffreet of stock options/warrants, which are dilutive     100     100       (iii) Add. : ffreet of stock options/warrants, which are dilutive     100     100       (iii) Add. : ffreet on stock bialner and tax bialner of fixed assets     2,877.11     2,103.21       (i) Tax effect of items constituting deferred tax liability     2,877.11     2,103.21       (i) Tax effect of items constituting deferred tax assets     2,266 <td></td> <td></td> <td></td> <td></td> <td>158,906,820</td> <td>156,898,623</td>					158,906,820	156,898,623
Dilucte (before extraordinary items)         (b) Net profit attributable to equity harers (before extraordinary items) (Bs. in Lac.)         4,396.62         6,610.00           (ii) Weighted average number of equity shares - for diluted EPS         158,906.52         158,908.52         159,908.52         10,00					1.00	1.00
(1) Net profit attributable to equity shares obders (before extraordinary items) (Bs. in Lacs)         4.39.66.2         6.61.00           (1) Weighted average number of equity shares - for diluted EPS         375.32.2         2.008.37           (1) Weighted average number of equity shares - for diluted EPS         155.906.82         155.906.82           (1) Para value per share         100         155.906.82         156.906.82           (1) Para value per share         100         155.906.82         156.906.82           (1) Net profit attributable to equity shares - for diluted EPS         159.906.82         155.906.82           (1) Net profit attributable to equity shares - for diluted EPS         159.906.82         155.906.82           (11) Add: Effect of stock option/warrants, which are dilutive         375.182         2.008.19           (11) Add: Effect of stock option/warrants, which are dilutive         375.182         2.008.19           (12) Add Effect of stock option/warrants, which are dilutive         375.182         2.008.19           (12) Add Effect of stock option/warrants, which are dilutive         375.182         2.008.19           (13) Add Effect of stock option/warrants, which are dilutive         375.182         2.008.19           (12) Add Effect of stock option/warrants, which are dilutive         375.182         2.008.19           (13) Add Effect of stock option/warrants, which are stock					2.80	4.21
(i) Weighted average number of equity shares     158,906,220     156,898,622       (ii) Add: Effect of stock option/varrants, which are dilutive     375,182     2008,197       (iii) Add: Mercy of stock option/varrants, which are dilutive     159,906,320     158,906,320       (ii) Parvalue per share     125,906,320     158,906,320       (iii) Add: Mercy of equity shares - for diluted EPS     125,906,320     158,906,320       (ii) Weighted average number of equity shares - for diluted EPS     125,906,320     156,906,320       (ii) Weighted average number of equity shares - for diluted EPS     159,906,320     158,906,320       (ii) Parvalue per share     100,000     100     100,000       (vi) Parvalue per share     100,000     100       (vi) Parvalue per share     100,0000     100       (vi) Parvalue per share     100,000     100       (vi) Parvalue p						
(iii) Add: Effect of stock options/warrants, which are dilutive         375,182         2,008,197           (iv) Weighted average number of equity shares - for diluted EPS         153,282,002         155,8906,827           (iv) Farrings per share         101,002         2,766         4,102           Diluted (fffs)         2,766         4,102         155,8906,827           Diluted (fffs)         2,766         4,102         6,610,00           (ii) Met profits attributable to couply shares (fffs; extraordinary items) (ffs. in Lacs)         4,457,23         6,610,00           (iii) Add: Effect of stock options/varrants, which are dilutive         375,182         2,008,197           (iii) Add: Effect of stock options/varrants, which are dilutive         375,182         2,008,197           (iii) Add: Effect of stock options/varrants, which are dilutive         375,182         2,008,197           (iv) Add fifted or stock options/varrants, which are dilutive         375,182         2,008,197           (iv) Meighted average number of equity shares - for diluted EPS         159,906,202         159,906,202           (iv) Add Effect of stock options/varrants, which are dilutive         375,182         2,008,197           (iv) Farrings per share - Diluted (ffs.)         2,008,197         100         100           (iv) Farrings per share - Diluted (ffs.)         4,457,23         4,512 <td></td> <td></td> <td>ordinary items) (Rs. in</td> <td>Lacs)</td> <td></td> <td>6,610.00</td>			ordinary items) (Rs. in	Lacs)		6,610.00
(iv) Weighted average number of equity shares - for diluted EPS         159,282,002         159,282,002         159,282,002         159,282,002         100,001         100,001           (iv) Parvalue per share         - <td></td> <td></td> <td></td> <td></td> <td></td> <td></td>						
(i) Parvalue per share       1.00       1.00         (ii) Daring per share       1.00       1.00         (iii) Outer per share       1.00       1.00         (iii) Outer per share       1.00       4.57.23         (iii) Add: Effect of stock options/varents, which are dilutive       1.95.90.68.20       115.6.90.68.20         (iii) Add: Effect of stock options/varents, which are dilutive       1.92.80.002       115.9.06.82         (iv) Parvalue per share       1.00       1.00       1.00         1.00       1.00       1.00       1.00       1.00         (iv) Parvalue per share       0.00       4.01       2.00       1.00         (iv) Parvalue per share       0.00       1.00       1.00       1.00       1.00         1.00       1.00       1.00       1.00       1.00       1.00       1.00         1.01       Terred tax liability       As at March 31, 2003       March 31, 2003       2.677.11       2.103.23         1.01       Ta effect of items constituting deferred tax liability						
(iv) Earnings per share - diluted (Rs.)       2.76       4.11         (i) Net profit attributible to equity shares (after extraordinary items) (Rs. in Lacs)       1.84577.23       6.510.00         (ii) Met profit attributible to equity shares - for diluted EPS       1285.906.821       2.208.191         (ii) Meginted average number of equity shares - for diluted EPS       139.220.002       115.906.621         (vi) Farvalue per share       0.10.00       1.00       1.00         23       Break up of net deferred tax liability       2.80       4.11         24       Break up of net deferred tax liability       0.81 March 31, 201       March 31, 201         25       Interpret tax (liability) / asset       0.81 macol       0.81 macol       0.82 macol         26       17 ax effect of items constituting deferred tax liability       933.48       682.33       0.82 macol         26       17 ax effect of items constituting deferred tax assets       2.877.11       2.103.22         27 b) On expenditure deferred tax liability       933.48       682.33       0.83 macol         27 b) On expenditure deferred tax assets       2.877.11       2.103.22       2.877.11       2.103.22         28 reak up of net deferred tax iability       933.48       682.33       0.13 macol       682.33       0.13 macol       2.877.11       2.103.						
Diluted (after extraordinary items) (i) Net porticit of tables outputs yhareholders (after extraordinary items) (Rs. in Lacs) (ii) Weighted average number of equity shares (iii) Add: Effect of stock options/warrents, which are dilutive (iv) Parvalue per share = origit warrents, warrent warrents, warrents, warrents, which are dilutive (iv) Parvalue per share = origit warrents, wa						1.00
(1) Neiphorin attributable to equity shareholders (after extraordinary items) (Rs. in Lacs)       (1, 344, 27, 23, 24, 27, 23, 24, 20, 20, 2158, 906, 820, 2158, 906, 820, 2158, 906, 820, 2159, 906, 820, 2159, 906, 820, 200, 159, 906, 820, 200, 159, 906, 820, 200, 159, 906, 820, 200, 159, 906, 820, 200, 159, 906, 820, 200, 159, 906, 820, 200, 159, 906, 820, 200, 159, 906, 820, 200, 159, 906, 820, 200, 159, 906, 820, 200, 159, 906, 820, 200, 150, 906, 820, 200, 150, 906, 820, 200, 150, 906, 820, 200, 150, 906, 820, 200, 150, 906, 820, 200, 150, 906, 820, 200, 150, 906, 820, 200, 150, 906, 820, 200, 150, 906, 820, 200, 150, 906, 820, 200, 150, 906, 820, 200, 100, 100, 100, 100, 100, 100, 1					2.76	4.16
iii)       Weighted average number of equity shares       158,306,820       158,306,820         iii)       Veighted average number of equity shares - for diluted EPS       159,282,002       158,006,820         iv)       Veighted average number of equity shares - for diluted EPS       1.00       1.00       1.00         iv)       Par value per share       2.80       4.11         Break up of net deferred tax liabilities and assets into major components:       As at       March 31, 201         Break up of net deferred tax liability       (Rs. in tacs)       (Rs. in tacs)       (Rs. in tacs)         0 of difference between book balance and tax balance of fixed assets       2.877.11       2,103.20         (i)       Tax effect of items constituting deferred tax liability       933.48       682.31         (ii)       Tax effect of items constituting deferred tax assets       79.71.1       2.103.20         (i)       Tax effect of items constituting deferred tax assets       79.71.1       2.103.20         (iii)       Tax effect of items constituting deferred tax assets       79.71.1       2.103.20         (i)       Tax effect of items constituting deferred tax assets       79.71.1       2.103.20         (iii)       Tax effect of items constituting deferred tax assets       79.71.1       55.51         (iv)       Tax						
iii) Add: Effect of stock options/warrants, which are diluted EPS       159,282,000       158,906,872         iv) Par value per share       159,282,000       158,906,872         iv) Par value per share       159,282,000       159,282,000         iv) Par value per share       159,282,000       150,006,872         iv) Par value per share       2.80       4.11         iv) Par value per share       0.00       1.00         iv) Par value per share       0.85 at       March 31, 201         Particulars       As at       March 31, 201         iv) Tax effect of items constituting deferred tax liability       (a) Cn difference between book balance and tax balance of fixed assets       2,877.11       2,103.22         (i) Tax effect of items constituting deferred tax sests       2,877.11       2,103.22       (a) To difference between book balance and tax balance of fixed assets       2,877.11       2,103.22         (ii) Tax effect of items constituting deferred tax sests       2,877.11       2,103.22       (a) Particity deferred tax liability       83         (a) Provision for partuity       93.48       682.37       123.84       682.37         (b) Provision for bonus       72.05       37.11       2.103.22       123.84         (c) Provision for bonus       72.05       37.11       55.51       123.84			dinary items) (Rs. in La	ics)		
(iv) Weighted average number of equity shares - for diluted EPS         159,282,002         159,296,202           (iv) Earnings per share - Diluted (Rs.)         2.80         4.11           32         Break up of net deferred tax liabilities and assets into major components:         As at As As at As at As at As at As As at As at As at As at As at As at As As at As at As at As						
(iv) Par value per share       1.00       1.00         (iv) Earnings per share       2.80       4.11         28       Break up of net deferred tax liabilities and assets into major components:       As at March 31, 2013       March 31, 2013         29       Tesk up of net deferred tax liabilities and assets into major components:       As at March 31, 2013       March 31, 2013         20       Forticulars       (Rs. in Lacs)       (Rs. in Lacs)       (Rs. in Lacs)         20       O difference between book balance and tax balance of fixed assets       2,877.11       2,103.22         210       Do expenditure deferred tax liability       393.48       682.37         (ii) Tax effect of items constituting deferred tax liability       933.48       682.37         (iii) Tax effect of items constituting deferred tax assets       72.05       37.11         (iv) Tax effect of items constituting deferred tax assets       72.05       37.11         (iv) Tax effect of items constituting deferred tax assets       72.05       37.11         (iv) Tax effect of items constituting deferred tax assets       72.05       37.11         (iv) Tax effect of items constituting deferred tax assets       72.05       37.11         (iv) Tax effect of items constituting deferred tax assets       72.05       37.21         (iv) Tax effect of items constituting						
(wi) Earnings per share - Diluted (Rs.)         2.80         4.11           32         Break up of net deferred tax liabilities and assets into major components:         March 31, 203         March 31, 203           32         Particulars         March 31, 203         March 31, 203         March 31, 203           10         Tax effect of terms constituting deferred tax liability         (Rs. in Lacs)         (Rs. in Lacs)         (Rs. in Lacs)           10         On expenditure deferred in the books but allowable for tax purposes         - <td></td> <td></td> <td>•</td> <td></td> <td></td> <td>, ,</td>			•			, ,
22       Break up of net deferred tax liabilities and assets into major components:       As at March 31, 2013       March 31, 2014       March 31, 2						
Particulars         As st March 31, 2013         March 31, 2013		(vi) Earnings per share - Diluted (Rs.)			2.80	4.16
Particulars         As st March 31, 2013         March 31, 2013	22	Break up of not deferred tax liabilities and assets into major or	mnonents:			
Particulars         March 31, 2013         March 31, 2013           Deferred tax (liability) / asset         (Rs. in Lacs)         (Rs. in Lacs)         (Rs. in Lacs)           (i) Tax effect of items constituting deferred tax liability         2,877.11         2,103.21           (ii) Tax effect of items constituting deferred tax liability         933.48         6823.37           (iii) Tax effect of items constituting deferred tax assets         933.48         6823.37           (iii) Tax effect of items constituting deferred tax assets         937.48         6823.37           (i) Provision for pompenated absences         173.64         123.84           (i) Provision for bonus         72.05         37.11           Total         73.64         123.84           (i) Provision for bonus         72.05         37.11           Net deferred tax for current year         626.52         48.95           Value and percentage of raw material, component, stores and spares consumed:         97.71         55.13           Net deferred tax for current year         18.433.82         41.11%         15.912.16         32.439           Value and percentage of raw material, component, stores and spares:         (Rs. in Lacs)         % age         (Rs. in Lacs)         % age           (i) Inorigineous         26.40.68         58.89%	52	break up of het deferred tax habilities and assets into major to	inponents.		As at	٨٢ ٦٢
Rav         (Rs. in Lacs)         (Rs. in Lacs)         (Rs. in Lacs)           Deferred tax (liability) / asset         .         .         .           (i) Tax effect of items constituting deferred tax liability         .         .         .           (ii) Tax effect of items constituting deferred tax liability         .         .         .         .           (iii) Tax effect of items constituting deferred tax assets         .		Particulars				
Deferred tax (liability) / asset					Î	
(i) Tax effect of items constituting deferred tax liability       2,877.11       2,103.21         (a) On difference between book balance and tax balance of fixed assets       2,877.11       2,103.21         (b) On expenditure deferred in the books but allowable for tax purposes       2,877.11       2,103.21         (ii) Tax effect of items constituting deferred tax liability       933.48       682.31         (iii) Tax effect of items constituting deferred tax assets       73.64       123.84         (a) Provision for orparating       72.05       37.11         (b) Provision for orparating       72.05       37.11         Total       72.05       37.11         (v) Tax effect of items constituting deferred tax assets       79.71       55.31         Net deferred tax liabilities       833.76       627.22         Net deferred tax for current year       (226.52)       49.95         33       Value and percentage of raw material, component, stores and spares consumed:       For the year ended March 31, 2013       For the year ended March 31, 2013         Particulars       (Rs. in Lacs)       % age       % age         Raw material, component, stores and spares:       10       100.00%       49.072.44       100.00%         Particulars of major raw material consumed:       For the year ended       March 31, 201       (Rs. in Lacs)		Deferred tax (liability) / asset			(13. 11 Lacs)	(1.3. 111 Ede3
(a) On difference between book balance and tax balance of fixed assets         2,877.11         2,103.21           (b) On expenditure deferred in the books but allowable for tax purposes         -         -           Total         933.48         682.37           (ii) Tax effect of items constituting deferred tax assets         933.48         682.37           (a) Provision for gratuity         -         8.92           (b) Provision for compensated absences         173.64         123.84           (c) Provision for bonus         72.05         37.11           Total         245.69         169.93           (iv) Tax effect of items constituting deferred tax assets         79.71         55.13           Net deferred tax liabilities         853.76         627.22           Net deferred tax liabilities         853.76         627.22           Net deferred tax inabilities         853.76         627.24           Net deferred tax inabilities         853.98         33.160.128         67.57%						
(b) On expenditure deferred in the books but allowable for tax purposes         -         -           Total         2,877.11         2,103.22           (ii) Tax effect of items constituting deferred tax liability         933.48         682.33           (iii) Tax effect of items constituting deferred tax assets         933.48         682.33           (a) Provision for gratuity         -         8.90           (b) Provision for bonus         72.05         73.11           Total         245.69         169.93           (iv) Tax effect of items constituting deferred tax assets         79.71         55.33           Net deferred tax for current year         245.69         169.93           Value and percentage of raw material, component, stores and spares consumed:         79.71         55.33           Net deferred tax for current year         (226.52)         49.92           Value and percentage of raw material, component, stores and spares consumed:         Particulars         For the year ended March 31, 2013         For the year ended March 31, 2013           Raw material, component, stores and spares:         18,433.82         41.11%         15,912.16         32.43%           (i) Imported         18,433.82         41.11%         15,912.16         32.43%           (ii) Indigenous         26,410.68         58.89% <t< td=""><td></td><td></td><td>fixed accets</td><td></td><td>2 077 11</td><td>2 102 20</td></t<>			fixed accets		2 077 11	2 102 20
Total     2,877.11     2,103.22       (ii) Tax effect of items constituting deferred tax lability     933.48     682.31       (iii) Tax effect of items constituting deferred tax assets     933.48     682.31       (a) Provision for compensated absences     173.64     123.84       (b) Provision for compensated absences     173.64     123.84       (c) Provision for bonus     72.05     37.11       Total     245.69     169.93       (iv) Tax effect of items constituting deferred tax assets     79.71     55.13       Net deferred tax liabilities     853.76     627.22       Net deferred tax liabilities     853.76     627.24       Indigenous     18,43.82     41.11%     15,912.16       Indigenous     26,410.68     58.99%     33,160.28       Indigenous					2,077.11	2,105.28
(ii) Tax effect of items constituting deferred tax lability933.48682.33(iii) Tax effect of items constituting deferred tax assets933.48682.33(a) Provision for compensated absences173.64123.84(b) Provision for brouus72.0537.11Total2245.69169.93(iv) Tax effect of items constituting deferred tax assets79.7155.13Net deferred tax liabilities853.766627.22Net deferred tax fabilities853.766627.22Net deferred tax for current year(226.52)49.9933Value and percentage of raw material, component, stores and spares consumed:For the year ended March 31, 2013For the year ended March 31, 2012Particulars(Bs. in Lacs)% age(Rs. in Lacs)% age(ii) Ingorted18,433.8241.11%15,912.1632.43%(iii) Indigenous26,410.6858.89%33,160.2867.57%TOTAL44,844.50100.00%49,072.44100.00%Particulars of major raw material consumed:			tax purposes		-	-
(iii) Tax effect of items constituting deferred tax assets         8.9           (i) Provision for gratuity         -         8.9           (i) Provision for gratuity         -         8.9           (i) Provision for gratuity         -         8.9           (ii) Tax effect of items constituting deferred tax assets         72.05         37.11           Total         245.69         169.93           (iv) Tax effect of items constituting deferred tax assets         79.71         55.13           Net deferred tax liabilities         853.76         627.22           Net deferred tax for current year         (226.52)         49.95           33         Value and percentage of raw material, component, stores and spares consumed:         For the year ended March 31, 2013         For the year ended March 31, 2012           Raw material, component, stores and spares:         (i) Inported         18,433.82         41.11%         15.912.16         32.43%           (ii) Indigenous         26,410.68         58.89%         33.160.28         67.57%           TOTAL         44,844.50         100.00%         49,072.44         100.00%           Particulars of major raw material consumed:         For the year ended March 31, 2013         March 31, 2013         March 31, 2013           DANA         (7R         3,992.17 <td></td> <td></td> <td></td> <td></td> <td>-</td> <td></td>					-	
(a) Provision for gratuity         -         8.9;           (b) Provision for compensated absences         173.64         123.84           (c) Provision for bonus         72.05         37.11           Total         245.69         169.9;           (iv) Tax effect of items constituting deferred tax assets         79.71         55.11           Net deferred tax finabilities         853.76         627.22           Net deferred tax for current year         (226.52)         49.99           33         Value and percentage of raw material, component, stores and spares consumed:         For the year ended March 31, 2013         For the year ended March 31, 2012           Particulars         (Rs. in Lacs)         % age         (Rs. in Lacs)         % age           (i) Imported         18,433.82         41.11%         15.912.16         32.43%           (ii) Indigenous         26,410.68         58.89%         33.160.28         67.57%           TOTAL         44,844.50         100.00%         49.072.44         100.00%           Particulars         For the year ended         March 31, 2013         March 31, 2013           (IC         6,161.97         3,843.92         3,561.44           DANA         2,900.27         1,755.65         2,747.37.72         38,000.20					955.46	062.57
(b) Provision for compensated absences         173.64         123.84           (c) Provision for bonus         72.05         37.11           Total         245.69         169.92           (w) Tax effect of items constituting deferred tax assets         79.71         55.13           Net deferred tax liabilities         853.76         627.22           Net deferred tax for current year         (226.52)         49.99           33         Value and percentage of raw material, component, stores and spares consumed:         For the year ended March 31, 2013         For the year ended March 31, 2012           Raw material, component, stores and spares:         (1) Imported         18,433.82         41.11%         15.912.16         32.439           (ii) Indigenous         26,410.68         58.89%         33,160.28         67.57%           TOTAL         44,844.50         100.00%         49,072.44         100.00%           Particulars of major raw material consumed:         For the year ended         March 31, 2013         March 31, 2013           DANA         (1) C         (1,51.97         3,843.91         10.11.11%         15.91.71         1,911.12           BPCB         (27,473.72         38,000.02         (27,473.72         38,000.02         1,755.62         2,900.27         1,755.62						0.01
(c) Provision for bonus         72.05         37.14           Total         245.69         169.39           (iv) Tax effect of items constituting deferred tax assets         79.71         55.13           Net deferred tax liabilities         853.76         627.22           Net deferred tax liabilities         853.76         627.22           Net deferred tax for current year         (226.52)         49.99           33         Value and percentage of raw material, component, stores and spares consumed:         For the year ended March 31, 2013         For the year ended March 31, 2012           Raw material, component, stores and spares:         (1) Imported         18,433.82         41.11%         15,912.16         32.43%           (ii) Imported         18,433.82         41.11%         15,912.16         32.43%           (ii) Indigenous         26,410.68         58.89%         33,160.28         67.57%           Particulars         For the year ended         March 31, 2013         March 31, 2013           Raw material consumed:         For the year ended         March 31, 201           Particulars         (8, in Lacs)         (8, in Lacs)         (8, in Lacs)           (c)         18,433.82         100.00%         49,072.44         100.00%           DANA         0,290.27 <td></td> <td></td> <td></td> <td></td> <td>172.64</td> <td></td>					172.64	
Total         245.69         169.93           [iv] Tax effect of items constituting deferred tax assets         79.71         55.11           Net deferred tax liabilities         853.76         627.22           Net deferred tax fabilities         853.76         627.22           Net deferred tax fabilities         853.76         627.22           Value and percentage of raw material, component, stores and spares consumed:         70.71         55.11           Particulars         For the year ended March 31, 2013         For the year ended March 31, 2012         49.99           Raw material, component, stores and spares:         (Rs. in Lacs)         % age         (Rs. in Lacs)         % age           (i) Imported         18,433.82         41.11%         15,912.16         32.43%           (ii) Indigenous         26,410.68         58.89%         33,160.28         67.57%           TOTAL         44,844.50         100.00%         49,072.44         100.00%           Particulars of major raw material consumed:         For the year ended         March 31, 2013         March 31, 2013           IC         (Rs. in Lacs)         0.00.00%         49,072.44         100.00%           DANA         6,161.97         3,843.93         3,752.17         1,911.19           BPCB						
(iv) Tax effect of items constituting deferred tax assets         79.71         55.11           Net deferred tax liabilities         883.76         627.22           Net deferred tax for current year         (226.52)         49.99           33         Value and percentage of raw material, component, stores and spares consumed:         70.71         55.11           Particulars         For the year ended March 31, 2013         For the year ended March 31, 2012         % age           (i) Imported         (i8, in tacs)         % age         (Rs. in tacs)         % age           (ii) Imported         18,433.82         41.11%         15,912.16         32.439           (ii) Indigenous         26,410.68         58.89%         33,160.28         67.57%           TOTAL         44,844.50         100.00%         49,072.44         100.00%           Particulars of major raw material consumed:         For the year ended March 31, 2013         March 31, 2013         March 31, 2013           DANA         (C         (Rs. in tacs)         (Rs. in tacs)         (Rs. in tacs)         Ras           Others         2,900.27         1,755.63         2,900.27         1,755.63         2,900.27         2,747.3.72         38,80.02           Others         CIF value of imports:         For the year ended March 31, 2					72.05	57.10
Net deferred tax liabilities         853.76         627.24           Net deferred tax for current year         (226.52)         49.99           33         Value and percentage of raw material, component, stores and spares consumed:         For the year ended March 31, 2013         For the year ended March 31, 2013           Particulars         For the year ended March 31, 2013         For the year ended March 31, 2013         % age           Raw material, component, stores and spares:         (Rs. in Lacs)         % age         (Rs. in Lacs)         % age           (i)         Imported         18,433.82         41.11%         15,912.16         32.43%           (ii)         Indigenous         26,410.68         58.89%         33,160.28         67.57%           TOTAL         44,844.50         100.00%         49,072.44         100.00%           Particulars of major raw material consumed:         For the year ended         March 31, 201         (Rs. in Lacs)         (Rs. in Lacs)         Rs. in Lacs)         Narch 31, 201           IC         0         6,161.97         3,843.90         4,516.37         3,561.42           DANA         2,900.27         1,911.16         2,900.27         1,911.16           BPCB         2,900.27         2,747.3.72         3,800.02         27,473.72         3,80					245 60	160.02
Net deferred tax for current year         (226.52)         49.99           33         Value and percentage of raw material, component, stores and spares consumed:         For the year ended March 31, 2013         For the year ended March 31, 2013         For the year ended March 31, 2013         Raw material, component, stores and spares:         (Rs. in Lacs)         % age         (Rs. in Lacs)         (Rs. in Lacs)         % age         (Rs. in Lacs)         % age         (Rs. in Lacs)         (Rs. in Lacs) <td></td> <td></td> <td></td> <td></td> <td></td> <td>169.93</td>						169.93
Value and percentage of raw material, component, stores and spares consumed:         Particulars       For the year ended March 31, 2013       For the year ended March 31, 2013         Raw material, component, stores and spares:       (Rs. in Lacs)       % age       (Rs. in Lacs)       % age         (i) Imported       18,433.82       41.11%       15,912.16       32.43%         (ii) Indigenous       26,410.68       58.89%       33,160.28       67.57%         TOTAL       44,844.50       100.00%       49,072.44       100.00%         Particulars       For the year ended       March 31, 2013       March 31, 2013       March 31, 2013         IC       6,161.97       3,843.99       3,561.42       3,792.17       1,911.12         DANA       4,516.37       3,561.42       3,792.17       1,911.12         BPCB       2,900.27       1,755.63       2,900.27       1,755.63         Others       27,473.72       38,000.20       100.00%       49,074.12         CIF value of imports:       For the year ended       March 31, 2013       March 31, 2013       March 31, 2013         Raw material and components       (Ris, in Lacs)       (Ris, in Lacs)       49,074.12         Raw material and components       (Ris, i		(iv) Tax effect of items constituting deferred tax assets			79.71	55.13
Particulars         For the year ended March 31, 2013         For the year ended March 31, 2012           Raw material, component, stores and spares:         (Rs. in Lacs)         % age         (Rs. in Lacs)         % age           (i) Imported         18,433.82         41.11%         15,912.16         32.43%           (ii) Indigenous         26,410.68         58.89%         33,160.28         67.57%           TOTAL         44,844.50         100.00%         49,072.44         100.00%           Particulars of major raw material consumed:         For the year ended March 31, 2013         March 31, 2013         March 31, 2013           IC         6,161.97         3,843.91         (Rs. in Lacs)         (Rs. in Lacs)         (Rs. in Lacs)           DANA         4,516.37         3,561.42         (Rs. in Lacs)         (Rs. in Lacs)         (Rs. in Lacs)           DANA         4,516.37         3,561.43         (St.90.27)         1,755.65         (Dters 2,7,473.72)         38,000.20           OTAL         2,900.27         1,755.65         (Dters 2,7,473.72)         38,000.20         (Rs. in Lacs)         (Particulars)         March 31, 2013           GIF value of imports:         For the year ended March 31, 2013		(iv) Tax effect of items constituting deferred tax assets Net deferred tax liabilities			79.71 <b>853.76</b>	55.13 <b>627.24</b>
Particulars         For the year ended March 31, 2013         For the year ended March 31, 2012           Raw material, component, stores and spares:         (Rs. in Lacs)         % age         (Rs. in Lacs)         % age           (i) Imported         18,433.82         41.11%         15,912.16         32.43%           (ii) Indigenous         26,410.68         58.89%         33,160.28         67.57%           TOTAL         44,844.50         100.00%         49,072.44         100.00%           Particulars of major raw material consumed:         For the year ended March 31, 2013         March 31, 2013         March 31, 2013           IC         0.0100%         44,844.50         100.00%         49,072.44         100.00%           DANA         61.61.97         3,843.91         (Rs. in Lacs)         (Rs. in Lacs)         March 31, 2013           IC         0.010         (Rs. in Lacs)         March 31, 2013         March 31,		(iv) Tax effect of items constituting deferred tax assets Net deferred tax liabilities			79.71 <b>853.76</b>	55.13
(Rs. in Lacs)         % age         (Rs. in Lacs)         % age           Raw material, component, stores and spares:         18,433.82         41.11%         15,912.16         32.43%           (i)         Indigenous         26,410.68         58.89%         33,160.28         67.57%           TOTAL         44,844.50         100.00%         49,072.44         100.00%           Particulars of major raw material consumed:         For the year ended         March 31, 2013         March 31, 2013           IC         (Rs. in Lacs)         (Rs. in Lacs)         (Rs. in Lacs)         (Rs. in Lacs)           DANA         (A,516.37         3,561.45         (Rs. in Lacs)         (Rs. in Lacs)           DCB         2,900.27         1,755.65         (Others)         2,900.27         1,755.65           Others         27,473.72         38,000.20         707AL         44,844.50         49,074.12           CIF value of imports:         For the year ended         March 31, 2013         March 31, 2013         March 31, 2013           Raw material and components         (Rs. in Lacs)           Raw material and components         (A,516.37         10,60.86         625.40         625.40 </td <td>33</td> <td>(iv) Tax effect of items constituting deferred tax assets Net deferred tax liabilities Net deferred tax for current year</td> <td>spares consumed:</td> <td></td> <td>79.71 <b>853.76</b></td> <td>55.13 <b>627.24</b></td>	33	(iv) Tax effect of items constituting deferred tax assets Net deferred tax liabilities Net deferred tax for current year	spares consumed:		79.71 <b>853.76</b>	55.13 <b>627.24</b>
(i) Imported         18,433.82         41.11%         15,912.16         32.43%           (ii) Indigenous         26,410.68         58.89%         33,160.28         67.57%           TOTAL         44,844.50         100.00%         49,072.44         100.00%           Particulars of major raw material consumed:         For the year ended         March 31, 2013         Mar	33	(iv) Tax effect of items constituting deferred tax assets Net deferred tax liabilities Net deferred tax for current year Value and percentage of raw material, component, stores and	1	d March 31, 2013	79.71 853.76 (226.52)	55.13 627.24 49.99
(ii)         Indigenous         26,410.68         58.89%         33,160.28         67.57%           TOTAL         44,844.50         100.00%         49,072.44         100.00%           Particulars of major raw material consumed:         For the year ended         March 31, 2013         March 31, 2013           Particulars         For the year ended         March 31, 2013         March 31, 2013         March 31, 2013           IC         6,161.97         3,843.95         3,792.17         1,911.16         3,792.17         1,911.16           DANA         CTR         3,792.17         1,911.16         3,792.17         1,911.16           BPCB         2,900.27         1,755.65         0thers         27,473.72         38,000.20           Others         27,473.72         38,000.20         707AL         44,844.50         49,074.12           Additional optimises           For the year ended March 31, 2013           March 31, 2013         March 31, 2013	33	(iv) Tax effect of items constituting deferred tax assets Net deferred tax liabilities Net deferred tax for current year Value and percentage of raw material, component, stores and	For the year ende	-	79.71 853.76 (226.52) For the year ende	55.13 627.24 49.99 d March 31, 2012
TOTAL         44,844.50         100.00%         49,072.44         100.00%           Particulars of major raw material consumed:         For the year ended         March 31, 2013	33	(iv) Tax effect of items constituting deferred tax assets Net deferred tax liabilities Net deferred tax for current year Value and percentage of raw material, component, stores and Particulars	For the year ende	-	79.71 853.76 (226.52) For the year ende	55.13 627.24 49.99
Particulars of major raw material consumed:       For the year ended       For the year ended       March 31, 2013       March 31, 2013         Particulars       (Rs. in Lacs)       ((Rs. in Lacs)       ((Rs. in Lacs)       ((Rs. in Lacs)         IC       6,161.97       3,843.95         DANA       4,516.37       3,561.45         CTR       3,792.17       1,911.15         BPCB       2,900.27       1,755.65         Others       27,473.72       38,000.20         TOTAL       44,844.50       49,074.12         For the year ended March 31, 2013         March 31, 2013       March 31, 2013         Raw material and components       (Rs. in Lacs)       (Rs. in Lacs)         Capital goods       19,334.91       16,742.45	33	(iv) Tax effect of items constituting deferred tax assets Net deferred tax liabilities Net deferred tax for current year Value and percentage of raw material, component, stores and Particulars Raw material, component, stores and spares:	For the year ende (Rs. in Lacs)	% age	79.71 853.76 (226.52) For the year ender (Rs. in Lacs)	55.13 627.24 49.99 d March 31, 2012
Particulars         For the year ended March 31, 2013         For the year ended March 31, 2013         For the year ended March 31, 2013           IC         6,161.97         3,843.99           DANA         4,516.37         3,561.45           CTR         3,792.17         1,911.16           BPCB         2,900.27         1,755.65           Others         27,473.72         38,000.20           TOTAL         44,844.50         49,074.12           S4         CIF value of imports:         For the year ended March 31, 2013         For the year ended March 31, 2013           Raw material and components Capital goods         19,334.91         16,742.45	33	(iv) Tax effect of items constituting deferred tax assets         Net deferred tax liabilities         Net deferred tax for current year         Value and percentage of raw material, component, stores and         Particulars         Raw material, component, stores and spares:         (i) Imported	For the year ende (Rs. in Lacs) 18,433.82	% age 41.11%	79.71 853.76 (226.52) For the year ender (Rs. in Lacs) 15,912.16	55.13 627.24 49.99 d March 31, 2012 % age
Particulars         March 31, 2013         March 31, 2013           IC         (Rs. in Lacs)         (Rs. in Lacs)           DANA         6,161.97         3,843.99           DANA         4,516.37         3,561.45           CTR         3,792.17         1,911.15           BPCB         2,900.27         1,755.65           Others         27,473.72         38,000.20           TOTAL         44,844.50         49,074.12           For the year ended         For the year ended         March 31, 2013           March 31, 2013         (Rs. in Lacs)         (Rs. in Lacs)           Particulars         For the year ended         March 31, 2013           Raw material and components         19,334.91         16,742.45           Capital goods         1,060.86         625.40	33	(iv) Tax effect of items constituting deferred tax assets         Net deferred tax liabilities         Net deferred tax for current year         Value and percentage of raw material, component, stores and         Particulars         Raw material, component, stores and spares:         (i) Imported         (ii) Indigenous	For the year ende (Rs. in Lacs) 18,433.82 26,410.68	% age 41.11% 58.89%	79.71 853.76 (226.52) For the year ender (Rs. in Lacs) 15,912.16 33,160.28	55.13 627.24 49.99 d March 31, 2012 % age 32.43%
ICC         (Rs. in Lacs)         (Rs. in Lacs)           DANA         6,161.97         3,843.95           DANA         4,516.37         3,561.45           CTR         3,792.17         1,911.16           BPCB         2,900.27         1,755.65           Others         27,473.72         38,000.20           TOTAL         44,844.50         49,074.12           Particulars         For the year ended March 31, 2013         For the year ended March 31, 2013         For the year ended March 31, 2013           Raw material and components         19,334.91         16,742.49           Capital goods         1,060.86         625.40	33	(iv) Tax effect of items constituting deferred tax assets Net deferred tax liabilities Net deferred tax for current year Value and percentage of raw material, component, stores and Particulars Raw material, component, stores and spares: (i) Imported (ii) Indigenous TOTAL	For the year ende (Rs. in Lacs) 18,433.82 26,410.68	% age 41.11% 58.89%	79.71 853.76 (226.52) For the year ender (Rs. in Lacs) 15,912.16 33,160.28	55.13 627.24 49.99 d March 31, 2012 % age 32.43% 67.57%
IC         6,161.97         3,843.95           DANA         4,516.37         3,561.45           CTR         3,792.17         1,911.19           BPCB         2,900.27         1,755.65           Others         27,473.72         38,000.20           TOTAL         44,844.50         49,074.12           Kernel CIF value of imports:           Particulars           Raw material and components         19,334.91         16,742.45           Capital goods         1,060.86         625.40	33	(iv) Tax effect of items constituting deferred tax assets Net deferred tax liabilities Net deferred tax for current year Value and percentage of raw material, component, stores and Particulars Raw material, component, stores and spares: (i) Imported (ii) Indigenous TOTAL	For the year ende (Rs. in Lacs) 18,433.82 26,410.68	% age 41.11% 58.89%	79.71 853.76 (226.52) For the year ender (Rs. in Lacs) 15,912.16 33,160.28 49,072.44	55.13 627.24 49.99 d March 31, 2012 % age 32.43% 67.57% 100.00%
DANA         4,516.37         3,561.45           CTR         3,792.17         1,911.16           BPCB         2,900.27         1,755.65           Others         27,473.72         38,000.20           TOTAL         44,844.50         49,074.12           CIF value of imports:         For the year ended         For the year ended           Particulars         March 31, 2013         March 31, 2013           Raw material and components         19,334.91         16,742.49           Capital goods         1,060.86         625.40	33	(iv) Tax effect of items constituting deferred tax assets Net deferred tax liabilities Net deferred tax for current year Value and percentage of raw material, component, stores and Particulars Raw material, component, stores and spares: (i) Imported (ii) Indigenous TOTAL Particulars of major raw material consumed:	For the year ende (Rs. in Lacs) 18,433.82 26,410.68	% age 41.11% 58.89%	79.71 853.76 (226.52) For the year ender (Rs. in Lacs) 15,912.16 33,160.28 49,072.44 For the year ended	55.13 627.24 49.99 d March 31, 2012 % age 32.43% 67.57% 100.00% For the year ended
CTR         3,792.17         1,911.19           BPCB         2,900.27         1,755.69           Others         27,473.72         38,000.20           TOTAL         44,844.50         49,074.12           V         CIF value of imports:         For the year ended         For the year ended           Particulars         March 31, 2013         March 31, 2013           Raw material and components         19,334.91         16,742.49           Capital goods         1,060.86         625.40	3	(iv) Tax effect of items constituting deferred tax assets Net deferred tax liabilities Net deferred tax for current year Value and percentage of raw material, component, stores and Particulars Raw material, component, stores and spares: (i) Imported (ii) Indigenous TOTAL Particulars of major raw material consumed:	For the year ende (Rs. in Lacs) 18,433.82 26,410.68	% age 41.11% 58.89%	79.71 853.76 (226.52) For the year ender (Rs. in Lacs) 15,912.16 33,160.28 49,072.44 For the year ended March 31, 2013	55.13 627.24 49.99 d March 31, 2012 % age 32.43% 67.57% 100.00% For the year ended March 31, 2012
BPCB Others         2,900.27 27,473.72         1,755.65 38,000.20           TOTAL         44,844.50         49,074.12           4         CIF value of imports:         For the year ended March 31, 2013         Index 31, 2013           Raw material and components Capital goods         19,334.91         16,742.49         625.40	3	(iv) Tax effect of items constituting deferred tax assets Net deferred tax liabilities Net deferred tax for current year Value and percentage of raw material, component, stores and Particulars Raw material, component, stores and spares: (i) Imported (ii) Indigenous TOTAL Particulars of major raw material consumed: Particulars	For the year ende (Rs. in Lacs) 18,433.82 26,410.68	% age 41.11% 58.89%	79.71 853.76 (226.52) For the year ender (Rs. in Lacs) 15,912.16 33,160.28 49,072.44 For the year ended March 31, 2013 (Rs. in Lacs)	55.13 627.24 49.99 d March 31, 2012 % age 32.43% 67.57% 100.00% For the year ended March 31, 2012 (Rs. in Lacs
Others         27,473.72         38,000.20           TOTAL         44,844.50         49,074.12           4         CIF value of imports:         For the year ended         For the year ended         For the year ended         March 31, 2013         March 31, 2013           Particulars         Image: March 31, 2013         March 31,	3	(iv) Tax effect of items constituting deferred tax assets Net deferred tax liabilities Net deferred tax for current year Value and percentage of raw material, component, stores and Particulars Raw material, component, stores and spares: (i) Imported (ii) Indigenous TOTAL Particulars of major raw material consumed: Particulars IC	For the year ende (Rs. in Lacs) 18,433.82 26,410.68	% age 41.11% 58.89%	79.71 853.76 (226.52) For the year ender (Rs. in Lacs) 15,912.16 33,160.28 49,072.44 For the year ended March 31, 2013 (Rs. in Lacs) 6,161.97	55.13 627.24 49.99 d March 31, 2012 % age 32.43% 67.57% 100.00% For the year ended March 31, 2012 (Rs. in Lacs 3,843.95
TOTAL     44,844.50     49,074.12       Id CIF value of imports:       Particulars       Raw material and components       Raw material and components       Capital goods       19,334.91       16,742.49       Capital goods	33	(iv) Tax effect of items constituting deferred tax assets Net deferred tax liabilities Net deferred tax for current year Value and percentage of raw material, component, stores and Particulars Raw material, component, stores and spares: (i) Imported (ii) Indigenous TOTAL Particulars of major raw material consumed: Particulars IC DANA	For the year ende (Rs. in Lacs) 18,433.82 26,410.68	% age 41.11% 58.89%	79.71 853.76 (226.52) For the year ender (Rs. in Lacs) 15,912.16 33,160.28 49,072.44 For the year ended March 31, 2013 (Rs. in Lacs) 6,161.97 4,516.37	55.13 627.24 49.99 d March 31, 2012 % age 32.43% 67.57% 100.00% For the year ended March 31, 2012 (Rs. in Lacs 3,843.95
For the year ended       For the year ended         Particulars       For the year ended       March 31, 2013       March 31, 2013         Raw material and components       19,334.91       16,742.49         Capital goods       1,060.86       625.40	33	(iv) Tax effect of items constituting deferred tax assets Net deferred tax liabilities Net deferred tax for current year Value and percentage of raw material, component, stores and Particulars Raw material, component, stores and spares: (i) Imported (ii) Indigenous TOTAL Particulars of major raw material consumed: Particulars IC DANA CTR	For the year ende (Rs. in Lacs) 18,433.82 26,410.68	% age 41.11% 58.89%	79.71 853.76 (226.52) For the year ender (Rs. in Lacs) 15,912.16 33,160.28 49,072.44 For the year ended March 31, 2013 (Rs. in Lacs) 6,161.97 4,516.37 3,792.17	55.13 627.24 49.99 d March 31, 2012 % age 32.43% 67.57% 100.00% For the year endee March 31, 2012 (Rs. in Lacs 3,843.95 3,561.45
For the year ended         For the year ended         For the year ended         March 31, 2013	33	(iv) Tax effect of items constituting deferred tax assets Net deferred tax liabilities Net deferred tax for current year Value and percentage of raw material, component, stores and Particulars Raw material, component, stores and spares: (i) Imported (ii) Indigenous TOTAL Particulars of major raw material consumed: Particulars IC DANA CTR BPCB	For the year ende (Rs. in Lacs) 18,433.82 26,410.68	% age 41.11% 58.89%	79.71 853.76 (226.52) For the year ender (Rs. in Lacs) 15,912.16 33,160.28 49,072.44 For the year ended March 31, 2013 (Rs. in Lacs) 6,161.97 4,516.37 3,792.17 2,900.27	55.13 627.24 49.99 d March 31, 2012 % age 32.43% 67.57% 100.00% For the year ended March 31, 2017 (Rs. in Lacs 3,843.95 3,561.45 1,911.19 1,755.65
For the year ended         For the year ended         For the year ended         March 31, 2013	33	(iv) Tax effect of items constituting deferred tax assets Net deferred tax liabilities Net deferred tax for current year Value and percentage of raw material, component, stores and Particulars Raw material, component, stores and spares: (i) Imported (ii) Indigenous TOTAL Particulars of major raw material consumed: Particulars IC DANA CTR BPCB Others	For the year ende (Rs. in Lacs) 18,433.82 26,410.68	% age 41.11% 58.89%	79.71 853.76 (226.52) For the year ender (Rs. in Lacs) 15,912.16 33,160.28 49,072.44 For the year ended March 31, 2013 (Rs. in Lacs) 6,161.97 4,516.37 3,792.17 2,900.27 27,473.72	55.13 627.24 49.99 d March 31, 2012 % age 32.43% 67.57% 100.00% For the year ended March 31, 2012 (Rs. in Lacs 3,843.95 3,561.45 1,911.19 1,755.65 38,000.20
Particulars         March 31, 2013         March 31, 2013           Raw material and components         (Rs. in Lacs)         (Rs. in Lacs)           Capital goods         1,060.86         625.40		(iv) Tax effect of items constituting deferred tax assets Net deferred tax liabilities Net deferred tax for current year Value and percentage of raw material, component, stores and Particulars Raw material, component, stores and spares: (i) Imported (ii) Indigenous TOTAL Particulars IC DANA CTR BPCB Others TOTAL	For the year ende (Rs. in Lacs) 18,433.82 26,410.68	% age 41.11% 58.89%	79.71 853.76 (226.52) For the year ender (Rs. in Lacs) 15,912.16 33,160.28 49,072.44 For the year ended March 31, 2013 (Rs. in Lacs) 6,161.97 4,516.37 3,792.17 2,900.27 27,473.72	55.13 627.24 49.99 d March 31, 2012 % age 32.43% 67.57% 100.00% For the year endec March 31, 2012 (Rs. in Lacs 3,843.95 3,561.45 1,911.19
(Rs. in Lacs)         (Rs. in Lacs)           Raw material and components         19,334.91         16,742.45           Capital goods         1,060.86         625.40	33	(iv) Tax effect of items constituting deferred tax assets Net deferred tax liabilities Net deferred tax for current year Value and percentage of raw material, component, stores and Particulars Raw material, component, stores and spares: (i) Imported (ii) Indigenous TOTAL Particulars IC DANA CTR BPCB Others TOTAL	For the year ende (Rs. in Lacs) 18,433.82 26,410.68	% age 41.11% 58.89%	79.71 853.76 (226.52) For the year ender (Rs. in Lacs) 15,912.16 33,160.28 49,072.44 For the year ended March 31, 2013 (Rs. in Lacs) 6,161.97 4,516.37 3,792.17 2,900.27 27,473.72 44,844.50	55.13 627.24 49.99 d March 31, 2012 % age 32.43% 67.57% 100.00% For the year endec March 31, 2012 (Rs. in Lacs 3,843.95 3,561.45 3,561.45 1,911.19 1,755.65 38,000.20 49,074.12
Raw material and components         19,334.91         16,742.49           Capital goods         1,060.86         625.40		(iv) Tax effect of items constituting deferred tax assets Net deferred tax liabilities Net deferred tax for current year Value and percentage of raw material, component, stores and Particulars Raw material, component, stores and spares: (i) Imported (ii) Indigenous TOTAL Particulars IC DANA CTR BPCB Others TOTAL CIF value of imports:	For the year ende (Rs. in Lacs) 18,433.82 26,410.68	% age 41.11% 58.89%	79.71 853.76 (226.52) For the year ender (Rs. in Lacs) 15,912.16 33,160.28 49,072.44 For the year ended March 31, 2013 (Rs. in Lacs) 6,161.97 4,516.37 3,792.17 2,900.27 27,473.72 44,844.50	55.13 627.24 49.99 d March 31, 2012 % age 32.43% 67.57% 100.00% For the year endec March 31, 2012 (Rs. in Lacs 3,843.95 3,561.45 1,911.19 1,755.65 38,000.20 49,074.12 For the year endec
Capital goods 1,060.86 625.40		(iv) Tax effect of items constituting deferred tax assets Net deferred tax liabilities Net deferred tax for current year Value and percentage of raw material, component, stores and Particulars Raw material, component, stores and spares: (i) Imported (ii) Indigenous TOTAL Particulars IC DANA CTR BPCB Others TOTAL CIF value of imports:	For the year ende (Rs. in Lacs) 18,433.82 26,410.68	% age 41.11% 58.89%	79.71 853.76 (226.52) For the year ender (Rs. in Lacs) 15,912.16 33,160.28 49,072.44 For the year ended March 31, 2013 (Rs. in Lacs) 6,161.97 4,516.37 3,792.17 2,900.27 27,473.72 44,844.50 For the year ended March 31, 2013	55.13 627.24 49.99 d March 31, 2012 % age 32.43% 67.57% 100.00% For the year endec March 31, 2012 (Rs. in Lacs 3,843.95 3,561.45 1,911.19 1,755.65 38,000.20 49,074.12 For the year endec March 31, 2012
		<ul> <li>(iv) Tax effect of items constituting deferred tax assets</li> <li>Net deferred tax liabilities</li> <li>Net deferred tax for current year</li> <li>Value and percentage of raw material, component, stores and</li> <li>Particulars</li> <li>Raw material, component, stores and spares: <ul> <li>(i) Imported</li> <li>(ii) Indigenous</li> </ul> </li> <li>TOTAL</li> <li>Particulars</li> <li>IC</li> <li>DANA</li> <li>CTR</li> <li>BPCB</li> <li>Others</li> <li>TOTAL</li> </ul> <li>CIF value of imports:</li> <li>Particulars</li>	For the year ende (Rs. in Lacs) 18,433.82 26,410.68	% age 41.11% 58.89%	79.71 853.76 (226.52) For the year ender (Rs. in Lacs) 15,912.16 33,160.28 49,072.44 For the year ended March 31, 2013 (Rs. in Lacs) For the year ended March 31, 2013 (Rs. in Lacs)	55.13 627.24 49.99 d March 31, 2012 % age 32.43% 67.57% 100.00% For the year endec March 31, 2012 (Rs. in Lacs 3,843.95 3,561.45 1,911.19 1,755.65 38,000.20 49,074.12 For the year endec March 31, 2012 (Rs. in Lacs
		<ul> <li>(iv) Tax effect of items constituting deferred tax assets</li> <li>Net deferred tax liabilities</li> <li>Net deferred tax for current year</li> <li>Value and percentage of raw material, component, stores and</li> <li>Particulars</li> <li>Raw material, component, stores and spares: <ul> <li>(i) Imported</li> <li>(ii) Indigenous</li> </ul> </li> <li>TOTAL</li> <li>Particulars</li> <li>IC</li> <li>DANA</li> <li>CTR</li> <li>BPCB</li> <li>Others</li> <li>TOTAL</li> </ul> <li>CIF value of imports:</li> <li>Particulars</li> <li>Raw material and components</li>	For the year ende (Rs. in Lacs) 18,433.82 26,410.68	% age 41.11% 58.89%	79.71 853.76 (226.52) For the year ender (Rs. in Lacs) 15,912.16 33,160.28 49,072.44 For the year ended March 31, 2013 (Rs. in Lacs) For the year ended March 31, 2013 (Rs. in Lacs) For the year ended March 31, 2013	55.13 627.24 49.99 d March 31, 2012 % age 32.43% 67.57% 100.00% For the year endec March 31, 2012 (Rs. in Lacs 3,843.95 3,561.45 1,911.19 1,755.65 38,000.20 49,074.12 For the year endec March 31, 2012 (Rs. in Lacs 16,742.49

20,395.77

17,367.89

35	Expenditure in foreign currency:
	Particulars
	Advertisement expenses
	Bank interest
	Commission and brokerage
	Membership and subscription
	Office expenses
	Professional and consultancy Rates and tax expenses
	Sampling expenses, fees and taxes
	Seminar, exhibition and fair
	Travelling expenses
	TOTAL
36	Earnings in foreign exchange:
	Particulars
	Export sales (FOB) and services
	TOTAL
37	Foreign currency exposures:
	(i) The foreign currency exposures, that has not been hedged by
	Particulars
	Foreign currency non-resident borrowings (FCNR-B)
	Buyer's credit
	External commercial borrowings (ECB)
	Interest accrued but not due on buyer's credit
	Interest accured but not due on ECB
	PCFC loan
	TOTAL
	(ii) The foreign currency exposures, that has been hedged by for
	Particulars
	Buyer's credit
	Total
38	Details of research and development expenditure recognised as a
	Particulars
	Materials and consumables
	Employee benefits expense
	Professional fees
	Travelling expenses
	Others
	TOTAL
39	Interact in idint ventures (uncudited) (nursuant to Accounting St
22	Interest in joint ventures (unaudited) (pursuant to Accounting Sta
	Particulars
	Genus SA:
	(i) Country of incorporation
	(ii) % of shareholding
	(iii) Assets
	(iv) Liabilities
	(v) Income
	(vi) Expenditure

TOTAL



		For the year ended	For the year ended
		March 31, 2013	March 31, 2012
		(Rs. in Lacs)	(Rs. in Lacs)
		7.91	4.91
		339.62	317.61
		8.63	-
		16.51	2.43
		25.83	3.95
		13.60	7.76
			7.76
		0.28	-
		6.92	21.82
		32.99	-
		75.55	43.49
		527.84	401.97
		For the year ended	For the year ended
		March 31, 2013	March 31, 2012
		(Rs. in Lacs)	(Rs. in Lacs)
		1,560.62	483.19
		1,560.62	483.19
ed by derivative instrun	nents (as at March 3	1, 2013):	
	Foreign currency	Foreign currency	(Rs. in Lacs)
	equivalent (USD)	equivalent (EURO)	
	2,500,000.00	-	1,359.73
	13,467,775.84	170,200.00	7,443.39
	6,576,675.00	170,200.00	3,577.01
		1 (20.02	
	66,662.57	1,680.98	37.36
	35,147.93	-	19.12
	375,921.74	-	204.46
	23,022,183.08	171,880.98	12,641.07
by forward contract (as	on March 31, 2013):		
		Foreign currency	(Rs. in Lacs)
		equivalent (USD)	
		906,320.82	510.96
		906,320.82	510.96
		500,520.82	510.50
d as an expense:	1		
		For the year ended	For the year ended
		March 31, 2013	March 31, 2012
		(Rs. in Lacs)	(Rs. in Lacs)
		55.82	48.52
		497.89	483.00
		1.04	13.45
		41.39	16.56
		74.17	55.65
		670.31	617.18
		070.31	017.10
ng Standard 27):			
		For the year ended	For the year ended
		-	•
		December 31, 2012	December 31, 2011
		<i>(-</i> · · · · ·	<i>'-</i> · · ·
		(Rs. in Lacs)	(Rs. in Lacs)
		Bra	azil
		50%	50%
		1,004.81	841.18
		1,004.81	841.18
		1.79	0.77
		491.63	267.00

Particulars

Particulars

Interest cost

Benefit paid

Particulars

Benefits paid

Particulars

Particulars

nterest cost

Actuarial (gain)/loss

Expenses recognised

22.88

(22.88)

40.25

17.81

(17.81)

21.97

9.91

18.01

79.19

9.92

32.36

(14.89)

### 40 Details of provisions (pursuant to Accounting Standard 29): (e) Assumption: The Company has made provision for various contractual obligations and disputed liabilities based on its assessment of the amount it estimates to incur to meet such obligations, details of which are given below: Particulars As at As at March 31, 2013 March 31, 2012 Discount rate (per annum) (Rs. in Lacs) (Rs. in Lacs) Rate of salary escalation (per annum) Provision for warranty Estimated rate of return on plan assets (per annum) (i) Opening balance 986.07 976.03 308.35 (ii) Add: Additions 471.92 (f) Investment details (iii) Less: Utilisation 367.91 298.31 Gratuity amount invested in cash accumulation scheme of LIC of India. (iii) Closing balance 1.090.08 986.07 42 Amount Transferred to the Investor Education and Protection Fund ('IEPF'): 41 Disclosure of employee benefits (pursuant to revised Accounting Standard 15): (i) Defined contribution plan: The Company's contributions paid/payable to Provident Fund, Employees State Insurance Scheme, Employees Pension Schemes, 1995 and other funds, are determined under the relevant approved schemes and/or statutes and are recognized as expense in the statement of profit and loss during the period in which the employee renders the related service. There are no further obligations other than the contributions payable to the approved trusts/appropriate authorities. The contribution to Provident Fund and Other Funds of Rs.279.41 lacs (Previous Year: Rs.201.45 lacs) is recognised as expenses in the statement of profit and loss. (ii) Defined benefit plan: Gratuity: The Company makes annual contributions to the 'Employee Group Gratuity-cum-Life Assurance (Cash Accumulation) Scheme' of Life Insurance Corporation of India, a funded defined benefit plan for qualifying employees. Gratuity is payable to all eligible employees on retirement, death or on leaving service in terms of the provisions of the Payment of Gratuity Act, 1972. Leave encashment: Leave encashment is payable to eligible employees who have earned leaves, during the employment and/or on separation as per the Company's policy. Leave encashment benefits to eligible employees has been ascertained on actuarial basis and provided for. 45 Scheme of Arrangement: (a) Reconciliation of opening and closing balances of defined benefit obligations: Gratuity Leave Encashment As at As at As at As at March 31, 2013 March 31, 2012 March 31, 2013 March 31. 2012 (Rs. in Lacs) (Rs. in Lacs (Rs. in Lacs) (Rs. in Lacs) Opening balance 218.60 190.04 123.84 123.99 46 Consolidation of accounts in respect of Subsidiary Company: Current service cost 40.25 21.97 79.19 32.36 22.88 17.81 (13.79) (29.40) (11.21)(32.52)218.60 Closing balance 267.94 173.63 123.84 (b) Reconciliation of opening and closing balances of fair value of plan assets (gratuity): As at As at may not exist March 31, 2013 March 31, 2012 (Rs. in Lacs (Rs. in Lacs 47 Related party disclosures: Fair value of plan assets at beginning of year 209.69 161.89 Expected return on plan assets 22.88 17.81 Employer contribution 49.16 41.20 Description of relationship (13.79) (11.21)Subsidiaries (Controlled Special Purpose Entity) 267.94 209.69 Fair value of plan assets at end of year (c) Reconciliation of fair value of assets and obligations: Gratuity Leave Encashment As at As at As at As at Associates March 31, 2013 March 31, 2012 March 31, 2013 March 31, 2012 (Rs. in Lacs (Rs. in Lacs) (Rs. in Lacs) (Rs. in Lacs) Fair value of plan assets 267.94 209.69 267.94 Present value of obligation 218.60 173.63 123.84 Amount recognised in balance sheet 8.91 173.63 123.84 (d) Expense recognised during the year: Key management personnel (KMP) Leave Encashment Gratuity As at As at As at As at March 31, 2013 March 31, 2012 March 31, 2013 March 31, 2012 Relatives of KMP (Rs. in Lacs) (Rs. in Lacs) (Rs. in Lacs) (Rs. in Lacs) Joint venture 37.33 Current service cost 40.25 21.97 51.27

Company in which KMP / Relatives of KMP can exercise significant



Grat	tuity	Leave End	cashment
As at	As at	As at	As at
March 31, 2013	March 31, 2012	March 31, 2013	March 31, 2012
8.00%	8.00%	8.00%	8.00%
7.00%	7.00%	7.00%	7.00%
9.25%	9.25%	NA	NA

Pursuant to Section 205C of the Companies Act, 1956 and the Investor Education and Protection Fund ('IEPF') (Awareness and Protection of Investor) Rules, 2001, during the year 2012-13, a sum of Rs.5.36 lac (Interim Dividend for the year 2004-05) and Rs.2.62 lac (Final Dividend for the year 2004-05) being unpaid/unclaimed dividend for a period of 7 years, have been transferred to the IEPF. Further, the Company has also transferred the unpaid/unclaimed dividend of Rs.5.08 lac (Interim Dividend for the year 2005-06) in May, 2013.

43 The Company is primarily engaged in the business of 'Metering Solutions', 'Engineering, Construction and Contracts in Power Distribution & Transmission Sector on turnkey basis', 'UPS' 'Inverter' and Batteries, which relate to one segment only i.e. Power segment.

### 44 Disclosures under the Micro, Small and Medium Enterprises Development Act, 2006:

A sum of Rs.14.76 lac is payable to Micro and Small Enterprises as at March 31, 2013 (Previous Year: Rs.65.53 lac). There are no Micro, Small and Medium Enterprises, to whom the Company owes dues, which are outstanding for more than 45 days during the year and also as at March 31, 2013. This information required to be disclosed under the Micro, Small and Medium Enterprises Development Act, 2006 has been determined to the extent such parties have been identified on the basis of information available with the Company.

A Scheme of Arrangement ("Scheme") which provides for the amalgamation of 'Genus Paper Products Limited' into 'Genus Power Infrastructures Limited' and demerger of 'Non Power Infrastructure Undertaking/Business' of Genus Power Infrastructures Limited into Genus Paper & Boards imited after getting all clearances from the Board of Directors and all stakeholders/ creditors has been filed with the High Court of Judicature at Allahabad. The matter is now with the Hon'ble High Court of Judicature at Allahabad, for final approval.

The Company does not have any material non-listed Indian subsidiary. The Company has only one subsidiary company namely 'Genus Paper & Board Limited', which has not started any commercial activity as yet. This subsidiary is incorporated exclusively for/under the Scheme of Arrangement as discussed above. Under the said Scheme, Genus Paper Products Limited is proposed to be merged into the Company and the 'nonpower infrastructure undertaking/business' of the Company shall be demerged into a 100% subsidiary of the Company namely 'Genus Paper & Board Limited', w.e.f. April 01, 2011 immediately after the requisite approvals of the appropriate authorities are received. The control on subsidiary company is intended to be temporary because as on the date of implementation of the said demerger scheme, the status of subsidiary company

### As per Accounting Standard 18, the disclosures of transactions with the related parties are given below:

List of related parties where control exists and related parties with whom transactions have taken place and relationships:

	Names of related parties
	Genus Paper & Boards Limited
	(1). M.K.J. Manufacturing Pvt. Ltd.
	(2). Genus Paper Products Limited
	(3). Kailash Coal And Coke Company Limited
	(4). Virtuous Urja Limited
	(5). Genus Electrotech Limited
	(6). Maple Natural Resources Pte. Ltd.
	(7). Genus Consortium
	(8). Virtuous Infra Limited
	(9). Greentech Mega Food Park Private Limited
	(1). Mr. Ishwar Chand Agarwal
	(2). Mr. Kailash Chandra Agarwal
	(3). Mr. Rajendra Kumar Agarwal
	(4). Mr. Jitendra Kumar Agarwal
	(1). Amit Agarwal (HUF)
	(2). Rajendra Kumar Agarwal (HUF)
	Genus SA, Brazil
	(1). Genus Innovation Limited
	(2). J C Textiles Pvt Ltd
it influence	(3). Hi-Print Electromack Pvt. Limited
	(4). Genus International Commodities Ltd.
	(5). Jai Narayan Bajrang Lal Todi Trust
	(6). Vivekshil Dealers Pvt. Limited

Gĕ	n	U	S
energiz			ves

Details of related party transactions during the year ended March 31, 2013 and balances outstanding as at March 31, 2013:	ו 31, 2013 and bala	nces outstanding as at	March 31, 2013:				(Rs. in Lacs)
Particluars	Associates	KMP	Joint Venture	Relatives of KMP	Entities in which KMP / relatives of KMP have significant influence	Subsidiary	Total
Purchases	1,991.12 (1,216.14)		- (64.11)	1 1	551.78 (246.85)	1 1	2,542.90 (1,527.10)
Sales	14.07	1	-	I	6,123.54	1	6,137.61
	1	1	I	Ŧ	(3,963.63)	1	(3,963.63)
Debit note for reimbursement	1 1	1 1			219.60 (48.00)	1 1	219.60 (48.00)
Purchase of fixed assets					- (1 23)		- (1 23)
Sales of fixed assets	ı	1		1	13.04	1	13.04
Rendering of services (Job charges paid)	92.03	1 1			- 1.61	1 1	93.64
	(21.88)	'	-	1	•	'	(21.88)
Donation		1 1	-		1 1		2.51 -
Guarantees and collaterals	- (500 00)	1 1			18,500.00 (14 500.00)		18,500.00 (15,000,00)
Interest received	-	1	1	1	136.17	1	136.17
ווונכובסר וברבואבת	ı	1	I	8	(213.02)	ı	(213.02)
Interest paid				1 1	(18.65)		- (18.65)
Remuneration paid		537.60 (180.88)				1 1	537.60 (180.88)
Lease rent/premises rent paid		1.80 (1.80)		09.6) (09.6)	34.80 (34.80)	1 1	46.20 (46.20)
Investment	1,695.55			1 1	510.00 (3.99)	- (5.00)	2,205.55 (8.99)
Balances outstanding at the end of the year							
Trade receivables		• •	212.99		1,270.52		1,483.51
Loans and advances	1,309.28		-		-	,	1,309.28
	(905.55)	1		1	' () ' L	1	(905.55)
Security deposit Given		1 1			102.50 (2.50)		102.50) (2.50)
Trade and others payables	160.03 (303.87)	1 1		1 1		1 1	160.03 (303.87)
Investment	8,002.34 (6,356.79)	1 1	1,743.58 (1,743.58)		510.00	5.00	10,260.92 (8,105.37)
Note: Figures in bracket relates to the previous year		-					

48	<b>Dividend proposed to be distributed to equity shareholders:</b> The Board of Directors of the Company have recommended a Re.1/- each (tax free in the hands of the shareholders) for the fii of face value of Re.1/- each). The proposed dividend, if approvi lacs (excluding dividend tax) (Previous Year: Rs.158.91 lacs).
49	<b>Capitalization of exchange differences:</b> The Ministry of Corporate Affairs (MCA) has issued the amen Changes in Foreign Exchange Rates," to allow companies defe monetary items. In accordance with the amendment to AS 11, Ioan, amounting to Rs.149.56 lac (Reflected as 'Foreign Currency
For I Char	er our report of even date attached <b>D. Khanna &amp; Associates</b> tered Accountants istration No.012917N)
Parti Men	<b>bak Khanna</b> her hbership No.092140 a : Jaipur

Date : May 29, 2013



a dividend of 10% i.e. Re.0.10 per equity share on equity shares of the face value of financial year ended March 31, 2013 (Previous Year: 10% i.e. Re.0.10 per equity share wed by the members at the Annual General Meeting, will absorb a sum of Rs.158.91

endment dated December 29, 2011 to Accounting Standard (AS) 11 "The Effects of ferral / capitalization of exchange differences arising on long-term foreign currency 1, the company has capitalized exchange loss, arising on long-term foreign currency cy Translation Reserve' in 'Reserve & Surplus') (Previous year: Rs.85.13 lac).

### For and on behalf of the Board of Directors

Sd/-Ishwar Chand Agarwal Chairman Sd/-Rajendra Kumar Agarwal Managing Director & CEO

Sd/-**N.L. Nama** AVP (Finance & Accounts) Sd/-**Ankit Jhanjhari** Company Secretary

## **GENUS PAPER & BOARDS LIMITED CORPORATE INFORMATION**

Directors:

Mr. Ishwar Chand Agarwal Mr. Kailash Chandra Agarwal Mr. Himanshu Aggarwal

Auditor

M/s Pradeep Hari & Co., **Chartered Accountants** 

Regd, Office: Kanth Road. Village Aghwanpur, Moradabad -244 001 (U.P.)

Banker: Punjab National Bank

## **DIRECTORS' REPORT**

### Dear Shareholders

Your Directors are pleased to present their 2nd Annual Report on the business and operations and the Audited Accounts of your Company for the financial year ended 31st March 2013

### **OPERATIONS AND ACTIVITIES**

Your company has not commenced any commercial activity during the year under review.

### DIVIDEND

As there is no profit during the period under review, the Directors do not recommend any dividend for the financial year ended 31st March, 2013.

### DIRECTORS

In accordance with the provisions of the Companies Act, 1956 and the Articles of Association of the Company Mr. Ishwar Chand Agarwal retires by rotation at the ensuing Annual General Meeting and being eligible offers himself for re-appointment

### AUDITORS & AUDITORS' REPORT

Your Company's Statutory Auditors, M/s. Pradeep Hari & Co., Chartered Accountants, Moradabad retire at the ensuing Annual General Meeting and are eligible for reappointers. The Company has received consent letter from M/s Pradeep Hari & Co., Chartered Accountants, Moradabad to the effect that their appointment, if made, would be within the prescribed limits under Section 224(1B) of the Companies Act, 1956 and that they are not disqualified for reappointment within the meaning of Section 226 of the Companies Act, 1956

We recommend re-appointing the Auditors to hold the office from the conclusion of the ensuing Annual General Meeting until the conclusion of the next Annual General Meeting

The Auditors' Report to the Members together with Accounts for the year ended 31st March, 2013 and notes thereon are attached, which are self explanatory and therefore do not call for any further comments or explanation.

### DIRECTORS' RESPONSIBILITY STATEMENT

As required under Section 217(2AA) of the Companies Act, 1956, your Directors confirm:-

- that in the preparation of Annual Accounts, the applicable Accounting Standards have been followed and there has been no material departure;
- that the selected Accounting Policies were applied consistently and the Directors made judgments and estimates that are reasonable and prudent so as to give a true and fair view of the state of affairs of the Company for the financial year ended 31st March, 2013 and of Profit & Loss Account of the Company for the year ended on that date
- that proper and sufficient care has been taken for the maintenance of adequate accounting records in accordance with the provisions of the Companies iii. Act, 1956 for safeguarding the assets of the Company and for preventing and detecting fraud and other irregularities; and
- that the Annual Accounts have been prepared on a going concern basis. iv.

### PERSONNEL

None of the Employees of the Company is covered under Section 217(2A) of the Companies Act, 1956, hence, the statement required under The Companies (Particulars of Employees) Rules, 1975 is not annexed hereto.

### CONSERVATION OF ENERGY, TECHNOLOGY ABSORPTION, FOREIGN EXCHANGE EARNINGS AND OUTGO

The additional information required under the provisions of Section 217(1)(e) of the Companies Act, 1956 read with Companies (Disclosure of Particulars in the Report of the Board of Directors) Rules, 1988 is reproduced hereunder

CONSERVATION OF ENERGY 

: NIL, since the company has not started any operation during the year under review.

TECHNOLOGY ABSORPTION П.

1. Research and Development (R & D) : NIL.

- 2. Technology Absorption, Adaptation and Innovation : The Company has not imported any technology.
- III. FOREIGN EXCHANGE EARNINGS AND OUTGO:

During the year under review, your Company has neither incurred any expenditure in foreign exchange nor earned any foreign exchange.

### DEPOSITS

Your Company has not invited or accepted any fixed deposits during the year as per the provisions of Section 58-A of the Companies Act, 1956, and the rules made there under and as such, no amount of principal or interest was outstanding on the date of the Balance Sheet.

### ACKNOWLEDGMENT

Your Directors place on record their appreciation towards all the stakeholders for their continued support and confidence

### **Registered Office:**

Village Aghwanpur, Kanth Road Moradabad-244001 Moradabad, May 28, 2013

## INDEPENDENT AUDITOR'S REPORT

To. The Shareholders Genus Paper & Boards Limited.

### **Report on the Financial Statements**

We have audited the accompanying financial statements of Genus Paper & Boards Limited ("the Company"), which comprise the Balance Sheet as at 31st March, 2013 and the Cash Flow Statement for the year then ended and a summary of significant accounting policies and other explanatory information.

### Management's Responsibility for the Financial Statements

Management is responsible for the preparation of these financial statements that give a true and fair view of the financial position, financial performance and cash flows of the Company in accordance with the accounting principles generally accepted in India, including Accounting Standards referred to in section 211(3C) of the Companies Act, 1956 ("the Act"). This responsibility includes the design, implementation and maintenance of internal control relevant to the preparation and presentation of the financial statements that give a true and fair view and are free from material misstatement, whether due to fraud or error.

### Auditor's Responsibility

Our responsibility is to express an opinion on these financial statements based on our audit. We conducted our audit in accordance with the Standards on Auditing issued by the Institute of Chartered Accountants of India. Those Standards require that we comply with ethical requirements and plan and perform the audit to obtain reasonable assurance about whether the financial statements are free from material misstatement.

An audit involves performing procedures to obtain audit evidence about the amounts and disclosures in the financial statements. The procedures selected depend on the auditor's judgment, including the assessment of the risks of material misstatement of the financial statements, whether due to fraud or error. In making those risk assessments, the auditor considers internal control relevant to the Company's preparation and fair presentation of the financial statements in order to design audit procedures that are appropriate in the circumstances. An audit also includes evaluating the appropriateness of accounting policies used and the reasonableness of the accounting estimates made by management, as well as evaluating the overall presentation of the financial statements.

We believe that the audit evidence we have obtained is sufficient and appropriate to provide a basis for our audit opinion.

### Opinion

In our opinion and to the best of our information and according to the explanations given to us, the afore said financial statements give the information required by the Act in the manner so required and give a true and fair view in conformity with the accounting principles generally accepted in India: (i) in the case of the Balance Sheet, of the state of affairs of the Company as at 31st March, 2013;

- (ii) in the case of the Cash Flow Statement, of cash flows for the year ended on that date.

### Report on Other Legal and Regulatory Requirements

- Act, we give in the Annexure a statement on the matters specified in paragraphs 4 and 5 of the said Order.
- 2. As required by Section 227 (3) of the Act, we report that:
  - c. The Balance Sheet, the Cash Flow Statement, dealt with by this report are in agreement with the books of account;

e. On the basis of the written representations received from the Directors as on March 31, 2013, and taken on record by the Board of Directors, none of the directors is disqualified as on March 31, 2013 from being appointed as a Director in terms of section 274(1)(g) of the Act.



By Order of the B	oard of Directors
For Genus Paper a	& Boards Limited
Sd/-	Sd/-
Director	Director

1. As required by the Companies (Auditor's Report) Order, 2003 ("the Order"), issued by the Central Government of India in terms of Section 227(4A) of the

a. We have obtained all the information and explanations which, to the best of our knowledge and belief, were necessary for the purpose of our audit; b. In our opinion proper books of account as required by law have been kept by the Company, so far as appears from our examinations of the books;

d. In our opinion, the Balance Sheet, Cash Flow Statement, comply with the Accounting Standards referred to in section 211(3C) of the Act;

For Pradeep Hari & Co. **Chartered Accountants** ICAI Firm registration no. 006542C Sd/ Pradeep Kapoor Proprietor Membership No. 074491

## ANNEXURE TO THE AUDITOR'S REPORT

Referred to in paragraph (1) of our report of even date

- (a) The Company has generally maintained proper records showing full particulars, including quantitative details and situation of fixed assets. 1.
  - The Company has a policy of physically verifying its fixed assets periodically, which in our opinion is reasonable having regard to the size of the (b) Company and the nature of its business. During the year, fixed assets have been physically verified by the management and no material discrepancies were noticed on such verification.
  - None of the fixed assets have been sold/disposed off during the year. Hence, the going concern concept has not been affected. (c)
- (a) This clause is not applicable to the Company as the Company is having no inventories. 2.
  - This clause is not applicable to the Company as the Company is having no inventories. (b)
  - This clause is not applicable to the Company as the Company is having no inventories. (c)
- The Company has not taken unsecured loan, from companies, firms, or other parties listed in the Register maintained under section 301 of the 3. Companies Act, 1956 and/or from the Companies under the same management as defined under section 370 (1B) of the Act.
- In our opinion and according to the information and explanations given to us, there are generally adequate internal control procedures commensurate 4. with the size of the Company and the nature of its business for the purchase of inventory and fixed assets and for the sale of goods and services. During the course of audit, no major weaknesses have been noticed.
- In our opinion and according to the information and explanations given to us, the transactions that need to be entered in the register in pursuance of 5. Section 301 of the Companies Act, 1956 have been entered. Clause (v-b) of paragraph 4 of the Order is not applicable.
- In our opinion and according to the information and explanations given to us, the company has not accepted any deposit from the public within the 6. meaning of Section 58A and 58AA of the Companies Act, 1956 and the Companies (Acceptance of Deposits) Rules, 1975.
- 7. In our opinion, the Company has an internal audit system commensurate with its size and nature of its business.
- The Central Government has not prescribed maintenance of Cost Records under Section 209 (1) (d) of the Companies Act, 1956 in respect of the activities 8. undertaken by the Company
- According to the records of the Company, undisputed statutory dues including Provident Fund, Investor Education and Protection Fund, Employees' 9. State Insurance, Income Tax, Sales Tax, Wealth Tax, Custom Duty, Excise Duty, Cess and other material statutory dues applicable to it have been regularly deposited with the appropriate authorities. There were no arrears as at 31st March, 2013 for a period of more than six months from the date they became payable
- 10. The Company does not have any accumulated losses at the end of the financial year and it has not incurred cash losses in the current year or in the immediately preceding financial year.
- 11. According to the information and explanations given to us and based on our observations during the audit, the Company has not defaulted in repayment of dues to any financial institution or bank
- 12. According to the information and explanations given to us, the Company has not granted any loans and advances on the basis of security by way of pledge of shares, debentures and other securities.
- 13. The provisions of any special statute applicable to chit funds/nidhi/mutual benefits funds/society do not apply to the Company.
- 14. In our opinion and according to the information and explanations given to us, the Company is not a dealer or trader in shares, securities, debentures or other investments. Accordingly, the provisions of clause 4(xiv) of the Order are not applicable to the Company.
- According to the information and explanations given to us and the representations made by the management, the company has not given any guarantee 15. for loans taken by others from bank or financial institutions.
- 16. According to the information and explanations given to us the term loan has been applied for the purpose for which they were obtained.
- According to the information and explanations given to us and on an overall examination of the Balance Sheet of the Company, we report that no funds 17. raised on short-term basis have been used for long term investment and vice versa
- The Company has not made preferential allotment of shares to parties and companies covered in the Register maintained under Section 301 of the 18. Companies Act, 1956
- 19. The Company has not issued any debentures.
- 20. The Company has not raised any money through a public issue during the year.
- 21. According to the information and explanations given to us by the Company and based on our audit, no fraud on or by the Company has been noticed or reported by the Company during the year.

For Pradeep Hari & Co. Chartered Accountants Firm Regn. No. 006542C Sd/ Pradeep Kapoor Proprietor Membership No. 074491

BALANCE SHEET AS AT 31st MARCH, 2013

Sd/-

Pradeep Kapoor Proprietor

Membership No. 074491 Moradabad, May 28, 2013

			1	-2012
ote	Rupees	Rupees	Rupees	Rupees
1		500000.00		50000.00
2				
		240000.00	-	50000.00
3	10000.00	210000.00	58990.00	58990.00
	Tetal	710000.00	-	550000.00
	Iotai	/10000.00	-	558990.00
4		40822.00		58990.00
4		49822.00		58990.00
5	657202.00		50000 00	
		660179.00	50000.00	500000.00
0	2870.00	000178.00	-	
	Total	710000.00	-	558990.00
	lotai	710000.00	-	556550.00
to 7				
	1	1	1	1
		For and on beha	lf of the Board	
		for and off benu	nor the bound	
		Sd/-	Sd/-	
		,	,	
		Director	Director	
		2013		1-03-2012
	Rupees	2013 Rupees	3: Rupees	1-03-2012 Rupees
		1		1
		1		1
		1		1
		1		1
		1		1
	Rupees - -	1		1
	Rupees - -	1		1
	Rupees - -	1		1
	Rupees - -	1		1
	Rupees	1		1
	Rupees	1		1
	Rupees - - - - - - 6292.00 (48990.00)	1		1
	Rupees	1		1
	Rupees - - - - - - 6292.00 (48990.00)	Rupees		1
	Rupees - - - - - - 6292.00 (48990.00)	1		1
	Rupees - - - - - - 6292.00 (48990.00)	Rupees		1
	Rupees - - - - - - 6292.00 (48990.00)	Rupees		1
	Rupees - - - - - - 6292.00 (48990.00)	Rupees		1
	Rupees - - - - - - 6292.00 (48990.00)	Rupees		1
	Rupees - - - - - - 6292.00 (48990.00)	Rupees		1
	Rupees - - - - - - 6292.00 (48990.00)	Rupees		1
	Rupees - - - - - - 6292.00 (48990.00)	Rupees	Rupees	1
	Rupees	Rupees	Rupees	1
	Rupees	Rupees (42698.00) - 200000.00	Rupees	Rupees
	Rupees	Rupees (42698.00) - 200000.00 157302.00	Rupees	Rupees
	Rupees	Rupees (42698.00) - 200000.00 157302.00 500000.00	Rupees	Rupees
alances	Rupees	Rupees (42698.00) - 200000.00 157302.00 500000.00 657302.00	Rupees	Rupees
alances)	Rupees	Rupees (42698.00) - 200000.00 157302.00 500000.00	Rupees	Rupees
alances)	Rupees	Rupees (42698.00) - 200000.00 157302.00 500000.00 657302.00	Rupees	Rupees
alances)	Rupees	Rupees (42698.00) - 200000.00 157302.00 500000.00 657302.00	Rupees	Rupees
alances)	Rupees	Rupees (42698.00) - 200000.00 157302.00 500000.00 657302.00	Rupees	Rupees
t	1 2 3 4 5 6	Rupees           1         2           2         200000.00           3         10000.00           Total         10000.00           4         6           5         657302.00           6         2876.00           7         Total	1         500000.00           2         200000.00           3         10000.00           Total         710000.00           4         49822.00           5         657302.00           6         2876.00           660178.00           0000.00           5           657302.00           6           2876.00           660178.00           710000.00           5           657302.00           6           2876.00           660178.00           Total           710000.00           5           657302.00           6           2876.00           70000.00           5           657302.00           660178.00           710000.00           507           For and on beha           Sd/-           Director	Number         Rupees         Rupees         Rupees           1

Moradabad, May 28, 2013



Sd/-	
Director	

Sd/-Director

NOTE 1 SHARE CAPITAL		31-03-2013 Rupees		31-03-2012 Rupees
AUTHORIZED				
1000000 (Previous Year 1000000) Equity Shares of Re 1/- each		1000000.00		100000.00
ISSUED, SUBSCRIBED AND PAID UP				
500000 (Previous Year 500000) Equity Shares of Re 1/- each fully pa	iid up	500000.00		500000.00
		50000.00		500000.00
The details of Shareholders holding more than 5 % shares :		As at		As at
Name of Shareholder	No. of Shares	31st March, 2013 % held	No. of Shares	31st March, 2012 % held
Face value per Share	Re. 1/- each	7011010	Re. 1/- each	, one da
race value per Share	Re. 1/-each		Re. 1/-each	
Genus Power Infrastructures Limited	500000	100.00	500000	100.00
(Inclusive of shares held by its nominees)				
	500000		500000	
NOTE 2 SHORT TERM BORROWINGS				
From Others - Unsecured				
-Other Parties		200000.00		-
		200000.00		0.00
NOTE 3 SHORT TERM PROVISIONS				
PROVISIONS				
-For Other Provisions		10000.00		58990.00
		10000.00		58990.00
NOTE 4 OTHER NON CURRENT ASSETS				
Unamortised Expenditure		49822.00		58990.00
		13022.00		50550.00
		49822.00		58990.00
Detail of unamortised expenditure:-				
(a) Incidental expenditure during construction period pending capitalisation				
Balance as per last Balance Sheet		10000.00		-
Addition during the year :				
Conveyance Expenses Financial Charges		2003.00 5.00		-
Printing & Stationry		5710.00		-
Audit fee		10000.00		10000.00
Telephone Exps		1872.00		-
		29590.00		10000.00
Less: Income received during pre-operative period (Interest on STD	ins)	28758.00 832.00		10000.00
		032.00		10000.00
(b) Preliminary expenses		48990.00		48990.00
		/0022.00		E8000.00
		49822.00		58990.00
NOTE 5 CASH AND CASH EQUIVALENTS		100000.00		
Cash in hand With Banks		168830.00		-
-on current account		58472.00		-
-on term deposit		430000.00		50000.00
		657302.00		50000.00

### NOTE 6

### Unsecure

### NOTE 7 :

### 1.

### 3.

### 4.

### NOTES FOR

	300	RT TERM LOANS AND ADVANCES		31-03-2013	31-03-2012
				Rupees	Rupee
Unsecure					
		rable in cash or kind or for value to be received		-	
Balancev	with Rev	venue Authorities		2876.00	
				2876.00	
NOTE 7 :	SIGNIF	CICANT ACCOUNTING POLICIES:		· · ·	
1.	ACCO	UNTING CONCEPTS:			
		ompany follows mercantile system of account as are consistent with generally accepted acco		ared on historical cost b	asis and as going concern. Accounti
2.	FIXED	ASSETS AND DEPRECIATION:			
		assets are stated at cost less accumulated de d to such assets.	preciation. The cost of assets	is inclusive of freight, du	ities, taxes and other expenses direc
		ciation has been calculated on Straight Line N g the year has been provided on pro rata basis v			es Act, 1956. Depreciation on additic
3.	INVES	TMENTS:			
	Invest	ments are stated at cost.			
4.		ISION, CONTINGENT LIABILITIES:			
	Provis it is pr	ions involving substantial degree of estimation obable that there will be an outflow of resource			
	Provis it is pr RMING	ions involving substantial degree of estimation obable that there will be an outflow of resource <b>PART OF ACCOUNTS</b>	es. Contingent Liabilities are n	ot recognized but are dis	
	Provis it is pro <b>RMING</b> 1.	ions involving substantial degree of estimation obable that there will be an outflow of resource <b>PART OF ACCOUNTS</b> Previous year figures have been given regrou	es. Contingent Liabilities are n	ot recognized but are dis	
	Provis it is pr RMING	ions involving substantial degree of estimation obable that there will be an outflow of resource <b>PART OF ACCOUNTS</b>	es. Contingent Liabilities are n ped or rearranged wherever n	ot recognized but are dis	
	Provis it is pro PRMING 1. 2.	ions involving substantial degree of estimation obable that there will be an outflow of resource <b>PART OF ACCOUNTS</b> Previous year figures have been given regrou Contingent Liabilities	es. Contingent Liabilities are n ped or rearranged wherever n : NIL	ot recognized but are dis	
	Provis it is pro PRMING 1. 2.	ions involving substantial degree of estimation obable that there will be an outflow of resource <b>PART OF ACCOUNTS</b> Previous year figures have been given regrou Contingent Liabilities Earning in Foreign Currency	es. Contingent Liabilities are n ped or rearranged wherever n : NIL : Nil	ot recognized but are dis	
	Provis it is pro <b>RMING</b> 1. 2. 3.	ions involving substantial degree of estimation obable that there will be an outflow of resource <b>PART OF ACCOUNTS</b> Previous year figures have been given regrou Contingent Liabilities Earning in Foreign Currency Expenditure in Foreign Currency	es. Contingent Liabilities are n ped or rearranged wherever n : NIL : Nil	ot recognized but are dis	
	Provis it is pro <b>RMING</b> 1. 2. 3. 4.	ions involving substantial degree of estimation obable that there will be an outflow of resource <b>PART OF ACCOUNTS</b> Previous year figures have been given regrou Contingent Liabilities Earning in Foreign Currency Expenditure in Foreign Currency There is no deferred tax Assets/Liabilities.	es. Contingent Liabilities are n ped or rearranged wherever n : NIL : Nil : Nil	ot recognized but are dis	closed in the notes.
	Provis it is pro <b>PRMING</b> 1. 2. 3. 4. 5.	ions involving substantial degree of estimation obable that there will be an outflow of resource <b>PART OF ACCOUNTS</b> Previous year figures have been given regrou Contingent Liabilities Earning in Foreign Currency Expenditure in Foreign Currency There is no deferred tax Assets/Liabilities. Related party Disclosures: Related party disclosures, as required by A	es. Contingent Liabilities are n ped or rearranged wherever n : NIL : Nil : Nil	ot recognized but are dis ecessary. lated Party Disclosures"	closed in the notes.
	Provis it is pro <b>PRMING</b> 1. 2. 3. 4. 5.	ions involving substantial degree of estimation obable that there will be an outflow of resource <b>PART OF ACCOUNTS</b> Previous year figures have been given regrou Contingent Liabilities Earning in Foreign Currency Expenditure in Foreign Currency There is no deferred tax Assets/Liabilities. Related party Disclosures: Related party disclosures, as required by A Accountants of India are given below:	es. Contingent Liabilities are n ped or rearranged wherever n : NIL : Nil : Nil Accounting Standard 18, "Re	ot recognized but are dis ecessary. lated Party Disclosures"	closed in the notes.
	Provis it is pro <b>PRMING</b> 1. 2. 3. 4. 5.	ions involving substantial degree of estimation obable that there will be an outflow of resource <b>PART OF ACCOUNTS</b> Previous year figures have been given regrou Contingent Liabilities Earning in Foreign Currency Expenditure in Foreign Currency There is no deferred tax Assets/Liabilities. Related party Disclosures: Related party disclosures, as required by A Accountants of India are given below: a. Key Management Personnel	es. Contingent Liabilities are n ped or rearranged wherever n : NIL : Nil : Nil Accounting Standard 18, "Re : Ishwar Chand Aga	ot recognized but are dis ecessary. lated Party Disclosures" arwal arwal	closed in the notes.
	Provis it is pro <b>PRMING</b> 1. 2. 3. 4. 5.	ions involving substantial degree of estimation obable that there will be an outflow of resource <b>PART OF ACCOUNTS</b> Previous year figures have been given regrou Contingent Liabilities Earning in Foreign Currency Expenditure in Foreign Currency There is no deferred tax Assets/Liabilities. Related party Disclosures: Related party disclosures, as required by A Accountants of India are given below: a. Key Management Personnel	es. Contingent Liabilities are n ped or rearranged wherever n : NIL : Nil : Nil Accounting Standard 18, "Re : Ishwar Chand Aga : Kailash Chand Aga	ot recognized but are dis ecessary. lated Party Disclosures" arwal arwal	closed in the notes.
	Provis it is pro <b>PRMING</b> 1. 2. 3. 4. 5.	ions involving substantial degree of estimation obable that there will be an outflow of resource <b>PART OF ACCOUNTS</b> Previous year figures have been given regrou Contingent Liabilities Earning in Foreign Currency Expenditure in Foreign Currency There is no deferred tax Assets/Liabilities. Related party Disclosures: Related party disclosures, as required by A Accountants of India are given below: a. Key Management Personnel and their relatives	es. Contingent Liabilities are n ped or rearranged wherever n : NIL : Nil : Nil Accounting Standard 18, "Re : Ishwar Chand Aga : Kailash Chand Aga : Himanshu Agarwa	ot recognized but are dis ecessary. lated Party Disclosures" arwal arwal	closed in the notes.
	Provis it is pro <b>PRMING</b> 1. 2. 3. 4. 5.	ions involving substantial degree of estimation obable that there will be an outflow of resource <b>PART OF ACCOUNTS</b> Previous year figures have been given regrou Contingent Liabilities Earning in Foreign Currency Expenditure in Foreign Currency There is no deferred tax Assets/Liabilities. Related party Disclosures: Related party Disclosures; Related party disclosures, as required by A Accountants of India are given below: a. Key Management Personnel and their relatives b. Enterprises controlled by Key	es. Contingent Liabilities are n ped or rearranged wherever n : NIL : Nil : Nil Accounting Standard 18, "Re : Ishwar Chand Aga : Kailash Chand Aga : Himanshu Agarwa	ot recognized but are dis ecessary. lated Party Disclosures" arwal arwal	closed in the notes.
	Provis it is pro <b>PRMING</b> 1. 2. 3. 4. 5.	<ul> <li>ions involving substantial degree of estimation obable that there will be an outflow of resource</li> <li><b>PART OF ACCOUNTS</b>         Previous year figures have been given regrout Contingent Liabilities         Earning in Foreign Currency         Expenditure in Foreign Currency         There is no deferred tax Assets/Liabilities.         Related party Disclosures:         Related party disclosures, as required by Accountants of India are given below:         <ul> <li>a. Key Management Personnel and their relatives</li> <li>b. Enterprises controlled by Key Management personnel and Individual having significant Influence</li> </ul> </li> </ul>	es. Contingent Liabilities are n ped or rearranged wherever n : NIL : Nil : Nil Accounting Standard 18, "Re : Ishwar Chand Aga : Kailash Chand Aga : Himanshu Agarwa	ot recognized but are dis ecessary. lated Party Disclosures" arwal arwal	closed in the notes.
	Provis it is pro <b>PRMING</b> 1. 2. 3. 4. 5.	<ul> <li>ions involving substantial degree of estimation obable that there will be an outflow of resource</li> <li><b>PART OF ACCOUNTS</b> <ul> <li>Previous year figures have been given regrout Contingent Liabilities</li> <li>Earning in Foreign Currency</li> <li>Expenditure in Foreign Currency</li> <li>There is no deferred tax Assets/Liabilities.</li> <li>Related party Disclosures:</li> <li>Related party disclosures, as required by Accountants of India are given below:</li> <li>a. Key Management Personnel and their relatives</li> </ul> </li> <li>b. Enterprises controlled by Key Management personnel and Individual having significant</li> </ul>	es. Contingent Liabilities are n ped or rearranged wherever n : NIL : Nil : Nil Accounting Standard 18, "Re : Ishwar Chand Aga : Kailash Chand Aga : Himanshu Agarwa	ot recognized but are dis ecessary. Ilated Party Disclosures" Irwal arwal al	closed in the notes.
	Provis it is pro <b>PRMING</b> 1. 2. 3. 4. 5.	<ul> <li>ions involving substantial degree of estimation obable that there will be an outflow of resource</li> <li><b>PART OF ACCOUNTS</b>         Previous year figures have been given regrout Contingent Liabilities         Earning in Foreign Currency         Expenditure in Foreign Currency         There is no deferred tax Assets/Liabilities.         Related party Disclosures:         Related party disclosures, as required by Accountants of India are given below:         <ul> <li>a. Key Management Personnel and their relatives</li> <li>b. Enterprises controlled by Key Management personnel and Individual having significant Influence</li> </ul> </li> </ul>	es. Contingent Liabilities are n ped or rearranged wherever n : NIL : Nil : Nil Accounting Standard 18, "Re : Ishwar Chand Aga : Kailash Chand Aga : Himanshu Agarwa : NIL	ot recognized but are dis ecessary. Ilated Party Disclosures" Irwal arwal al	closed in the notes.

For **Pradee Chartered Accountants** Firm Regn. No. 006542C Sd/-Pradeep Kapoor Proprietor Membership No. 074491 Moradabad, May 28, 2013



For and on behalf of the Board

Sd/-Director

Sd/-Director

## Notice of the Annual General Meeting

Notice is hereby given that the 21st Annual General Meeting of the Members of Genus Power Infrastructures Limited will be held on Wednesday, the 18th day of September, 2013 at 11.00 A.M. at Crescent Banquets, Kirtimaan Plaza, Sector-30, Noida-201001, to transact the following business:

### **ORDINARY BUSINESS:**

- 1. To receive, consider and adopt the audited Balance Sheet as at March 31, 2013, Profit and Loss Statement for the year ended on that date and Reports of Directors and Auditors thereon.
- 2. To declare a dividend on equity shares for the financial year ended March 31, 2013.
- To appoint a Director in place of Mr. Dharam Chand Agarwal, who retires from office by rotation and being eligible, offers himself for re-appointment. 3.
- 4. To appoint a Director in place of Mr. Udit Agarwal, who retires from office by rotation and being eligible, offers himself for re-appointment.
- 5. To appoint M/s. D. Khanna & Associates, Chartered Accountants, the retiring auditors, as Statutory Auditors to hold office from the conclusion of this annual general meeting until the conclusion of the next annual general meeting and to fix their remuneration.

### SPECIAL BUSINESS:

6. To consider and if thought fit, to pass, the following resolution with or without modification(s), if any, as a Special Resolution:

"RESOLVED THAT the Company hereby approves the re-designation of Mr. Kailash Chandra Agarwal, as non-executive Vice Chairman on the Board of Directors of the Company w.e.f. May 29, 2013 and that he shall be paid sitting fee and allowed reimbursement of expenses incurred in connection with the work and affairs of the Company from the said date."

7. To consider and if thought fit, to pass, the following resolution with or without modification(s), if any, as a Special Resolution:

"RESOLVED THAT pursuant to provisions of Article 107 of Articles of Association of the Company and Sections 198, 269, 309 and 310 read with Schedule XIII and all other applicable provisions, if any, of the Companies Act, 1956 (including any statutory modification or re-enactment thereof for the time being in force) and subject to such other consents, approvals and permissions if any needed, the Company hereby approves the appointment of Mr. Rajendra Kumar Agarwal, (Who is presently working as Executive Director & CEO of the Company), as Managing Director (MD) and Chief Executive Officer (CEO) of the Company for a period of three years with effect from May 29, 2013 on a remuneration and such other terms and conditions hereinafter mentioned: a) Salary: Rs.11,00,000/-permonth.

b) Allowances & Perquisites:

- i) Furnished residential accommodation with water, gas, electricity, maintenance, sweeper, gardener, watchman and personal attendant or House Rent Allowance in lieu thereof.
- ii) Medical benefits for self and family: Reimbursement of all expenses actually incurred in India and/or abroad.
- iii) Leave Travel Concession for self, wife and minor children once a year.
- iv) Fees of clubs subject to a maximum of two clubs.
- v) Premium on Personal accident insurance policy as per the Company's rules.
- vi) Premium on Medical Insurance for self and family as per the Company's rules.
- vii) Company's contribution towards provident fund as per rules of the Company but not exceeding 12% of salary.
- viii) Gratuity not exceeding one half month's salary for each completed year of service.
- ix) Encashment of leave as per rules of the Company.
- x) Free use of car with driver for official use.
- xi) Free telephone facility at residence including mobile phone for official use."

"RESOLVED FURTHER THAT pursuant to the Articles of Association of the Company, Mr. Rajendra Kumar Agarwal shall not retire by rotation."

### **Registered Office:**

Jaipur, August 12, 2013

NOTES:

1. A MEMBER ENTITLED TO ATTEND AND VOTE AT THE MEETING IS ENTITLED TO APPOINT A PROXY TO ATTEND AND VOTE INSTEAD OF HIMSELF. A PROXY NEED NOT BE A MEMBER OF THE COMPANY. PROXIES, IN ORDER TO BE EFFECTIVE, MUST BE RECEIVED BY THE COMPANY AT LEAST 48 HOURS BEFORE THE COMMENCEMENT OF MEETING. PROXIES SUBMITTED ON BEHALF OF CORPORATE MEMBERS, SOCIETIES, ETC., MUST BE SUPPORTED BY APPROPRIATE **RESOLUTIONS/AUTHORITY, AS APPLICABLE.** 

By Order of the Board of Directors

Sd/

Ankit Jhanjhari

**Company Secretary** 

2. Corporate members desiring to send their authorised representatives to attend the Meeting are requested to send to the Company in advance or before the time of meeting, a certified true copy of the Board Resolution authorising their representatives to attend and vote on their behalf at such Meeting.

The explanatory statement for special business is annexed herewith. 3.

- 2013 (both days inclusive).
- 5. The Certificate from the Auditors of the Company certifying that the Company's Employees Stock Option Scheme-2012 (ESOS-2012) has been implemented in accordance with SEBI Guidelines, 1999 (Employees Stock Option Scheme and Employees Stock Option Purchase Scheme), and in accordance with the resolution of the members passed at the general meeting, will be available for inspection by the members at the AGM.
- 6. The dividend on Equity Shares, if declared at the ensuing Annual General Meeting, will be credited/dispatched between September 19, 2013 and October05, 2013 as under:
- To all those beneficial owners holding shares in electronic form as per the beneficial ownership data as may be available to the Company by NSDL and CDSL as at the end of business day hours on Friday, September 13, 2013; or
- To all those members holding shares in physical form whose names appear on the Register of Members of the Company after giving effect to all valid share transfers in physical form lodged with the Company / Registrar upto the close of business hours on Friday, September 13, 2013.
- 7. Members are requested to send their queries, if any, at least ten days in advance of the meeting so that the information can be made available at the meeting.
- 8. details, to their respective Depository Participants, directly.
- As per the RBI instruction/circular, for making payments (i.e. dividend, etc.) to the investors, Companies have to use, NEFT / RTGS / ECS facilities. In cases 9. where either the bank details such as MICR, IFSC, etc. for electronic transfer are not available or the electronic payment instructions have failed or have been rejected by the bank, companies may use physical payment instruments but Companies shall mandatorily print the bank account details of the investors on such payment instruments. Thus, members, who have shares in demat form, are requested to inform/update the Bank Account details to their respective Depository Participants. Members may note that their Bank Account details as furnished by their Depositories to the Company will be printed on their Dividend Warrant(s) and the Company will not entertain any direct request from such shareholder for change in such Bank details. Members, who hold shares in physical form, are requested to notify immediately the following details of their Bank Account, to the Company/Registrars and Share Transfer Agents of the Company:
  - Bank Account Number maintained in India • Type of account (Saving / Current)
- 10. Members are requested to address all correspondence regarding Transfer and Transmission of Share(s), Duplicate Share Certificate(s), Duplicate Dividend Warrant(s), Dividend Mandate, Dematerialisation and Rematerialisation of Share(s), etc. to the Company's Registrar & Share Transfer Agent, M/s. Niche Technologies Private Limited, D-511, Bagree Market, 71, B. R. B. Basu Road, Kolkata - 700 001.
- 11. The Company has designated a separate e-mail ID of the grievance redressal division / compliance officer named "cs@genus.in" exclusively for the purpose of registering complaints by investors.
- (date of last Annual General Meeting) on the website of the Company (www.genus.in), as also on the Ministry of Corporate Affairs website.
- 13. Members / proxies are requested to bring their Attendance Slip duly filled in along with their copy of Annual Report to the meeting as printed copies of the Report will not be distributed at the meeting.
- 14. In case of joint holders attending the Meeting, only such joint holder who is higher in the order of names will be entitled to vote.
- 15. All documents referred to in the accompanying Notice and Explanatory Statement will be available for inspection by the members at the registered office of the Company between 11.00 a.m. and 1.00 p.m. on all working days up to the date of the AGM.
- 16. In terms of Articles 89 to 93 of the Articles of Association of the Company, at the ensuing Annual General Meeting, Mr. Dharam Chand Agarwal and Mr. Udit Agarwal, Directors shall retire by rotation and being eligible, offer themselves for re-appointment. As required under Clause 49 of the Listing Agreement, the additional information of Directors retiring by rotation and eligible for appointment/re-appointment are given in the Corporate Governance Report. Further, please note that Mr. Ishwar Chand Agarwal, Mr. Kailash Chandra Agarwal, Mr. Rajendra Kumar Agarwal and Mr. Jitendra Kumar Agarwal, are related to each other in terms of the definition of 'relative' given under the Companies Act, 1956.
- 17. The Ministry of Corporate Affairs ("MCA") has taken a "Green initiative in the Corporate Governance" by allowing paperless compliances by the Companies vide circular dated April 21, 2011 and April 29, 2011 stating that a Company can send documents through e-mail to its members. With a view to support the initiative and spirit of the MCA, we are sending the Notice of the General Meetings, Financial Statements, Directors Reports or all other communications required to be sent to the members of the Company, to the e-mail address given by the members to their Depositories. We request the members, who have not registered their e-mail address, so far, to register their e-mail addresses with their concerned Depository Participants or the Company at "cs@genus.in" or Registrar, M/s. Niche Technologies Private Limited at "genus@nichetechpl.com".



4. The Register of Members and Share Transfer Books of the Company will remain closed from Saturday, September 14, 2013 to Wednesday, September 18,

Members, who hold shares in physical form, are requested to notify immediately any change in their addresses to the Company/Registrars and Share Transfer Agents of the Company. Members, who have dematerialised their shares, are requested to inform change of address and change in Bank Account

- 9-digit MICR code number for Bank
- IFSC Code (11-digit)
- Complete Bank Branch name and address

12. Pursuant to provisions of Section 205A and 205C of the Companies Act. 1956. all unpaid/unclaimed dividends for the financial year 2005-06. which remained unpaid or unclaimed for a period of seven years, have been transferred to the Investor Education and Protection Fund (IEPF) established under Section 205C of the Companies Act, 1956. Shareholders, who have not yet encashed their dividend warrants issued for the years 2006-07, 2007-08, 2008-09, 2009-10, 2010-11 and 2011-12 are requested to encash their dividend warrants, immediately. It may be noted that no claims thereafter shall lie against the Company or the IEPF in respect of any dividend amounts which were unclaimed and unpaid for a period of seven years from the respective date of declaration. Pursuant to the provisions of Investor Education and Protection Fund (Uploading of information regarding unpaid and unclaimed amounts lying with companies) Rules, 2012, the Company has uploaded the details of unpaid and unclaimed amounts lying with the Company as on December 29, 2012

## **Genus Power Infrastructures Limited**

### EXPLANATORY STATEMENT PURSUANT TO SECTION 173(2) OF THE COMPANIES ACT, 1956:

### Item No.6:

Mr. Kailash Chandra Agarwal was appointed as Joint Managing Director on January 24, 2011 for a period of three years without any remuneration and perquisites. Due to his preoccupation and personal reasons, he resigned from the position of Joint Managing Director of the Company w.e.f. May 29, 2013. The Board at their meeting held on May 29, 2013 accepted the said resignation. However, at the request of the Board, Mr. Kailash Chandra Agarwal agreed to continue to assist the Board from time to time and accepted the position of non-executive Vice Chairman on the Board w.e.f. May 29, 2013, subject to approval of the shareholders in their general meeting. Thus, approval of the members is sought for the proposed resolution. The resolution at item no.6 may also be treated as an abstract of terms of agreement between the Company and Mr. Kailash Chandra Agarwal, pursuant to section 302 of the Companies Act, 1956. Shri Kailash Chandra Agarwal held 932860 equity shares of the Company as on the date of his appointment as non-executive director of the Company. None of the Directors of the Company except Mr. Ishwar Chand Agarwal, Mr. Rajendra Kumar Agarwal, Mr. Jitendra Kumar Agarwal and Mr. Kailash Chandra Agarwal himself, is concerned or interested in the said Resolution.

### Item No.7:

Mr. Rajendra Kumar Agarwal was re-designated as Executive Director and Chief Executive Officer of the Company w.e.f. 24.01.2011 for his remaining tenure with effect from 24.01.2011 to 31.12.2013. The Board, after considering the achievement of Shri Rajendra Kumar Agarwal during his tenure as Executive Director and Chief Executive Officer and on the recommendation of remuneration/compensation committee, appointed him as Managing Director (MD) and Chief Executive Officer (CEO) of the Company for a period of three years with effect from May 29, 2013, subject to approval of the shareholders in their general meeting. Thus, approval of the members is sought for the proposed resolution. The broad terms of the appointment of Mr. Rajendra Kumar Agarwal are given in the proposed resolution at item no.7. The resolution at item no.7 may also be treated as an abstract of terms of agreement between the Company and Mr. Rajendra Kumar Agarwal, pursuant to section 302 of the Companies Act, 1956. None of the Directors of the Company except Mr. Ishwar Chand Agarwal, Mr. Kailash Chandra Agarwal, Mr. Jitendra Kumar Agarwal and Mr. Rajendra Kumar Agarwal himself, is concerned or interested in the said Resolution.

Registered Office: 213, J.S. Arcade, Sector-18, Noida, Uttar Pradesh-201301

Jaipur, August 12, 2013

By Order of the Board of Directors Sd/-Ankit Jhanjhari **Company Secretary** 

Х

Ж

		PROXY FO	RM		
DP ID No. :	Regd.	Folio No./Client ID No. :_			
DP Name:	No. of	Shares held:			
I/We					
Genus Power Infrastructur	es Limited, hereby appoint				
					or failing
as my/our proxy to vote fo	of	t the 21st Annual Gener	al Meeting of the Comp	pany to be held on W	ednesday, the 18th day
September, 2013 at 11.00 a	.m. at Crescent Banquets, Kirtimaa	n Plaza, Sector-30, Noida	-201001, and at any adjo	urnment thereof.	
				Affix Revenue	
			Signature	Stamp of One	
Signed this	day of	,2013.	Signature	(Please sign	
J	,	,		across the stamp)	
Notes:					
1. The proxy need not be a r			- ff: + 1 + 40 h h -		
	ross revenue stamp should reach th e meeting or vote on a show of hand	. , .	office at least 48 hours be	efore the scheduled tin	ne of meeting.
, ,	he right to ask for identification of th				
	5				
	*				*
					Gënu
	Genus Pow	ver Infrastr	uctures Lir	mited	energizing live
		: 213, J.S. Arcade, Sec			
	Registered Office.	. 215, J.S. Arcade, Sec	101-18, NOIU8-20150	1 (0.P.)	
		ATTENDANC	E SLIP		
DP ID No.:		Regd. Folio No./Client	ID No. :		
DP Name:		No. of Shares held:			
	ed member / proxy for the registere	-			-
	Banquets, Kirtimaan Plaza, Secto	or-30, Noida-201001, on	Wednesday, the 18th da	ay of September, 201	3 at 11.00 a.m. and at a
adjournment thereof.					
Member's Name:					
Complete Address:					
Notes:					
	re requested to bring the Attendand	ce Slip with them when th	ey come to the meeting a	and hand it over at the	gate after fixing their
signature on it.					
	e slips shall not be accepted.				

3. The Equity Shareholders / proxies are advised to bring original photo identity proof for verification.



Registered Office: 213, J.S. Arcade, Sector-18, Noida-201301 (U.P.)



## **METERING SOLUTIONS**







Smart Energy Metering Solution • Distribution Transformer Metering • AMR / AMI Solutions • Software • Smart Group Metering • Smart Street Light Management System • Prepayment Meter • Grid & Sub-Station Meter • Mesh Networking








## **ENGINEERING CONSTRUCTION & CONTRACTS**



Power Transmission & Distribution



Power Transmission & Distribution

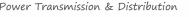


Utilities



Sub-Stations (T&D Solutions)







Sub-Stations (T&D Solutions)



